

# Adani Enterprises Ltd

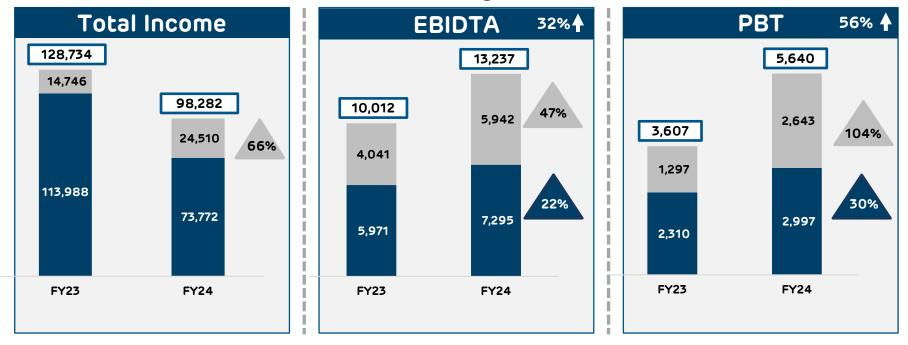
### Earnings Presentation Q4 FY24



Growth with Goodness

Year Ended adani ₹ In Crores

### **Results at glance**



Established Businesses 🛛 🔳 Incubating Businesses (core infra)

Incubating Business – [Energy & Utility – ANIL Ecosystem, Adani Connex Data Center, Transport & Logistics – Adani Airports Holdings Ltd, Adani Road Transport Ltd, Primary Industries – Copper, PVC] Established Business – [Primary Industries – IRM, Commercial Mining, Mining services]

AEL : Incubating Business G	rowth	Year Ended ₹ In Crores
ANIL Green Hydrogen Ecosystem	Airports	Roads
Total Income	Total Income	Total Income
8,741 Cr   145%	8,062 Cr +35%	7,595 Cr +47%
EBIDTA	EBIDTA	EBIDTA
2,296 Cr +4x	2,437 Cr +45%	1,231 Cr

Emerging Core Infra Businesses consistent contribution to growth journey

🗲 45% of Total EBIDTA



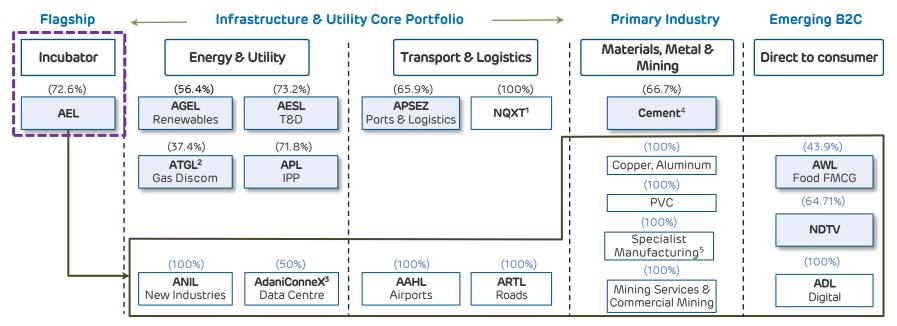
Appendix

### Adani Group Overview

### Adani Portfolio : A World class infrastructure & utility portfolio



adani

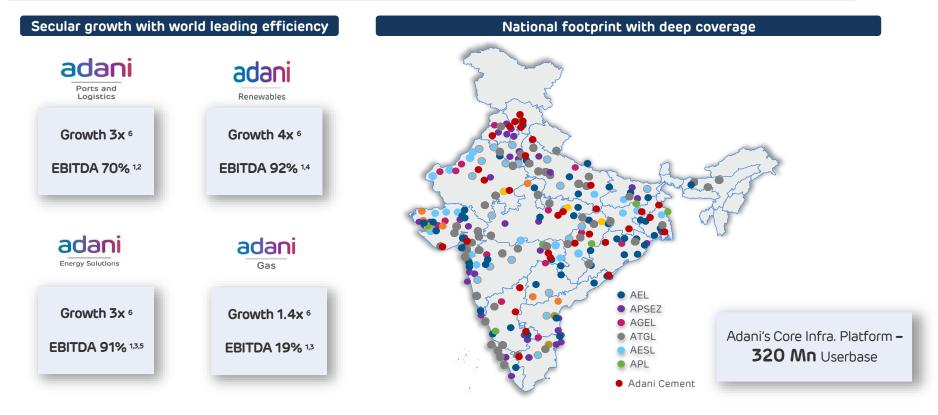


(%): Promoter equity stake in Adani Portfolio companies (%): AEL equity stake in its subsidiaries

#### A multi-decade story of high growth centered around infrastructure & utility core

1. NQXT: North Queensland Export Terminal | 2. ATGL: Adani Total Gas Ltd, JV with Total Energies | 3. Data center, JV with EdgeConnex | 4. Adani Cement includes 66.74% stake in Ambuja Cements which in turn owns 50.05% in ACC Limited. Adani directly owns 6.64% stake in ACC Limited. Ambuja Cements Ltd. holds 60.44% stake in Sanghi Industries Ltd. | 5. Includes the manufacturing of Defense and Aerospace Equipment | AEL: Adani Enterprises Limited; APSEZ: Adani Ports and Special Economic Zone Limited; AESL: Adani Energy Solutions Limited; T&D: Transmission & Distribution; APL: Adani Roads Transport Limited; AAHL: Adani Airport Holdings Limited; ARTL: Adani Roads Transport Limited; ANL: Adani New Industries Limited; AWL: Adani Digital Limited; IPP: Independent Power Producer | NDTV: New Delhi Television Ltd | PVC: Polyvinyl Chloride I Promotors holding are as on 31st March, 2024.

# Adani Portfolio : Decades long track record of industry best growth with national footprint adani



Note: 1. Provisional Data for FY24 (FY 23A for APSE2); 2. Margin for indian ports business only, Excludes forex gains/losses; 3. EBITDA = PBT + Depreciation + Net Finance Costs - Other Income; 4. EBITDA Margin represents EBITDA earned from power supply 5. Operating EBITDA margin of transmission business only, does not include distribution business, 6. Growth pertains to expansion and development aligned with market growth. Growth of respective Adani portfolio company vs. Industry growth is as follows: APSEZ's cargo volume surged from 113 MMT to MMT 339(13%) between 2014 and 2023, outpacing the industry's growth from 972 MMT to 1433 MMT (4%). ASEL's operational capacity expanded from 0.3 GW to 10.9 GW (5%) AESL's transmission length increased from 6,950 ckm to 20,509 ckm (14%) between 2016 and 2024, surgassing the industry's growth from 3,41,551 ckm to 4,85,544 ckm (4%). ATGL expanded its geographical areas from 6 to 52 (27%) between 2015 and 2024, outperforming the industry's growth from 62 to 307 (19%). PBT- Profit before tax, ATGL-Adani Total Gas Limited, AEL: Adani Enterprises Limited, APSE2: Adani Ports and Special Economic Zone Limited, AEL: Adani Enterprises Limited, AGEL: Adani Green Energy Limited I Growth represents the comparison with respective industry segment.

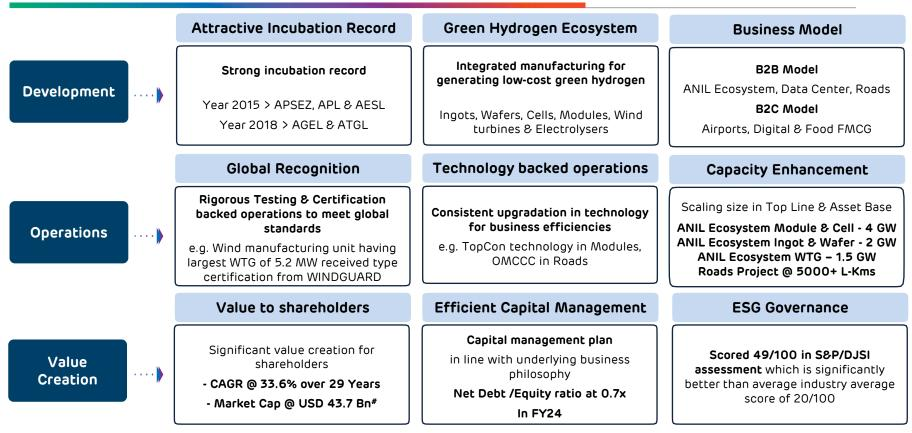
# Adani Portfolio : Repeatable, robust & proven transformative model of investment adani

	Phase	hase Development .		• Operations		Post Operations		
Cen	ter of Excellence	Project Management & As	surance Group (AIIL)	AIMSL <sup>1</sup>		Policy -Strategy - Risk		
	Origination	Site Development	Construction	Operation		Capital Mgmt		
Activity	<ul> <li>Analysis &amp; market intelligence</li> <li>Viability analysis</li> <li>Strategic value</li> </ul>	<ul> <li>Site acquisition</li> <li>Concessions &amp; regulatory agreements</li> <li>Investment case developmen</li> </ul>	<ul> <li>Engineering &amp; design</li> <li>Sourcing &amp; quality levels</li> <li>Equity &amp; debt funding at project</li> </ul>	<ul> <li>Life cycleO&amp;M planning</li> <li>Asset Management plan</li> </ul>		Redesigning capital structure of assets Operational phase funding consistent with asset life		
erformance	India's Largest Commercial Port (at Mundra) Highest Margin among Peers	Longest Private HVDC Line in Asia (Mundra - Mohindergarh) Highest line availability	2,140 MW Hybrid cluster operationalized in Rajasthan in FY23 India's first and World's largest solar- wind hybrid cluster	Energy Network Operation Center (ENOC) Centralized continuous monitoring of plants across India on a single cloud based platform	•	Duration Risk Matching Forex Currency Risk Management Interest Rate Risk management Governance & Assurance (ABEX -Adani Business Excellence		
Per					March 2016	14%         31         %         14         %           31%         55%         2%         20%         20%         20%		

Note 1 Adani Environmental Resource Management Services Ltd. (additional company is being proposed) I 2 Based on provisional FY 24 data. 08M: Operations & Maintenance, HVDC: High voltage, direct current, PSU: Public Sector Undertaking (Public Banks in India), GM TN: Global Medium-Term Notes SLB: Sustainability Linked Bonds, AEML: Adani Electricity Mumbai Ltd., AIMSL: Adani Infra Mgt Services Pvt Ltd, IG: Investment Grade, LC: Letter of Credit, DII: Domestic Institutional Investors, COP26: 2021 United Nations Climate Change Conference; AGEL: Adani Green Energy Ltd., NBFC: Non-Banking Financial Company I AIL: Adani Infra India Limited PSU
 Pvt. Banks
 Bonds
 NBFCs & FIs
 Bonds
 DII
 Global Int. Banks
 Capex LC

# **Company Profile**

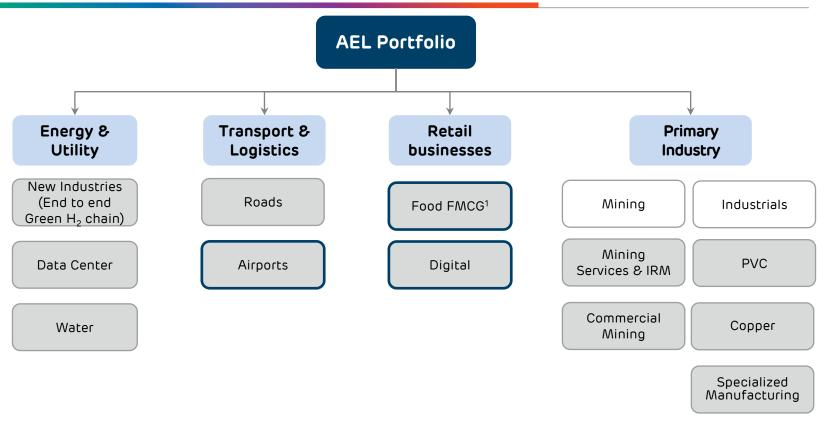
### AEL : A Successful Incubator



AGEL: Adani Green Energy Ltd; AESL: Adani Energy Solutions Ltd; ATGL: Adani Total Gas Ltd; B2C: Business to Consumer; APSE2: Adani Ports and Special Economic Zone Ltd; FMCG: Fast-moving consumer goods; ESG: Environmental, Social, and Governance; CAGR: Compounded Annual Growth Rate; I WTG – Wind Turbine Generator I CRC: Corporate Responsibility Committee I FMCG: Fast-moving consumer goods OMCCC: Operations & Maintenance Command & Control Center # Market Cap as at 29<sup>th</sup> Mar, 2024

### **AEL** : Business Portfolio

11



> Consumer Facing Businesses

1. Food FMCG business (Adani Wilmar Limited)

H<sub>2</sub>: Hydrogen; IRM: Integrated Resources Management; FMCG: Fast-moving consumer goods; PVC: Poly Vinyl Chloride


# **Business Highlights**

### adani

### AEL : Business Highlights – ANIL Ecosystem

#### Solar Manufacturing

- ANIL Solar Manufacturing division has successfully commissioned 2 GW Ingot-Wafer plant in March-24
  - India's first large-sized monocrystalline ingot and wafer unit of 2 GW capacity compatible for both wafer thickness of 182 mm and 210 mm
- The TopCon Cell line of 2 GW became operational in Mar-24
- Wind Turbine Manufacturing
- Provisional Type Certificate received for prototype-2 using ANIL blades from WindGuard Certification GmbH
- ANIL 5.2 MW WTG recognized as Bronze winner among the 5.6MW capacity WTGs globally by Windpower



ANIL Blade

### <u>Airports</u>

- Inaugurated Phase I of Integrated terminal 3 of Chaudhary Charan Singh International Airport Lucknow
  - Phase I of the world-class terminal can cater to 8 million passengers p.a. with elevated pathways separating the arrival and departure flows
- During the quarter 10 New Routes, 7 New Airlines and 18 New Flights added
- Mumbai Airport won the Cargo Airport of the Year India Award
  - The STAT Times International Award for Excellence in Air Cargo demonstrates the best in quality of service and performance

### Data Center

- AdaniConneX's AI based safety analytics tool has been honored with Gold SKOCH ESG Award 2024
- AdaniConneX's Hyderabad Site first in India to receive Five-Star Grading from British Safety Council

### <u>Copper</u>

- Adani's copper unit in Mundra begins operations in March 2024
  - Commissioned the first unit of its greenfield copper refinery project showcasing the Adani Group's ability to plan and execute largescale projects in record time




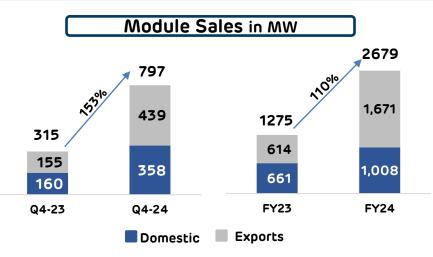
# **Business Updates**

### AEL : Energy & Utility – Adani New Industries Ltd (ANIL)



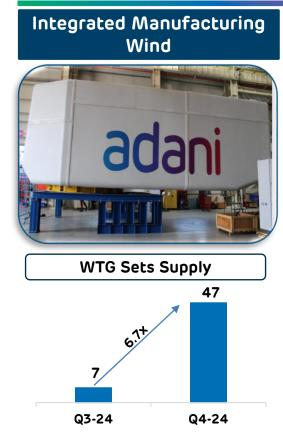
Integrated Manufacturing Solar	Plant	Capacity	Status
30181	Cell & Module (TopCon)	2 GW	<ul> <li>Module line operational</li> <li>Cell line operational from Mar-24</li> </ul>
	Cell & Module (MonoPerc)	2 GW	<ul> <li>Module &amp; Cell line operational</li> </ul>
	Ingot & Wafer	2 GW	<ul> <li>Operational from Mar-24</li> </ul>





### AEL : Energy & Utility – Adani New Industries Ltd (ANIL)

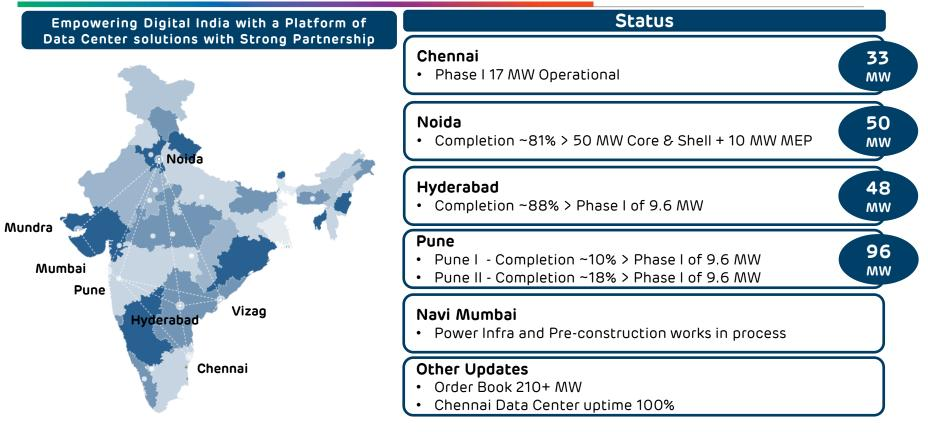




Plant	Capacity	Certification
India's largest capacity WTG 5.2 MW	1.5 GW	<ul> <li>ISO 9001:2015 (Nacelle Plant)</li> <li>IECRE-IEC (for global WTG supply)</li> </ul>

- Order Book at 254 Sets
- Working Prototype 2 using ANIL blades
  - Provisional Type Certificate received from WindGuard Certification GmbH
- Blade, Nacelle & Hub facility
  - Production commenced, Ramp up in progress
- Product Recognition & Exhibition
  - ANIL 5.2MW WTG recognized as Bronze winner among the up to 5.6 MW capacity WTGs globally by Windpower Monthly, United Kingdom
  - Exhibited at Vibrant Gujarat Expo at Gandhinagar in Jan 2024
- Technology Design & Development Center, Germany
  - Center setting up at advanced stage. Office operations started

### AEL : Energy & Utility – ACX (Data Center)

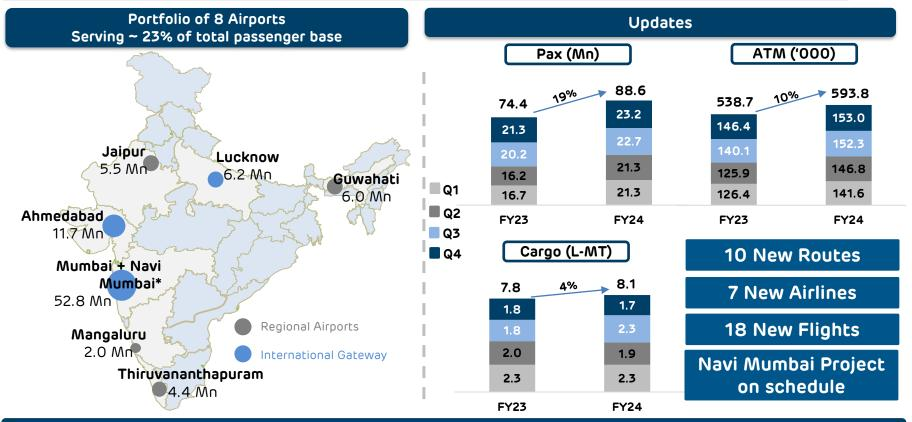


Goal is to have 1 GW Data Center Platform in a Decade that empowers Digital India

MEP - Mechanical Electrical and Plumbing

### AEL : Transport & Logistics – AAHL (Airports)



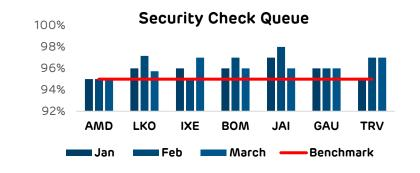


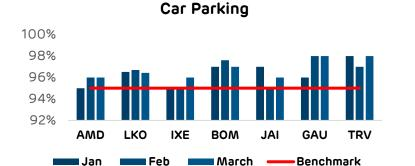
AAHL powered with 300+ Mn consumer base leveraging network effect and consumer mindset

Circle size is representative of passenger traffic for FY24 I ATM - Air Traffic Movement I AAHL: Adani Airports Holding Ltd.

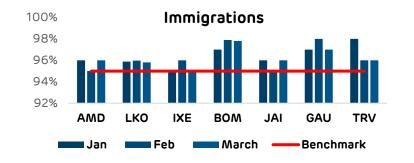
### adani

### AEL : Transport & Logistics – AAHL (Airports)

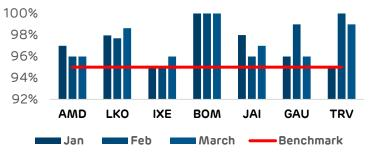




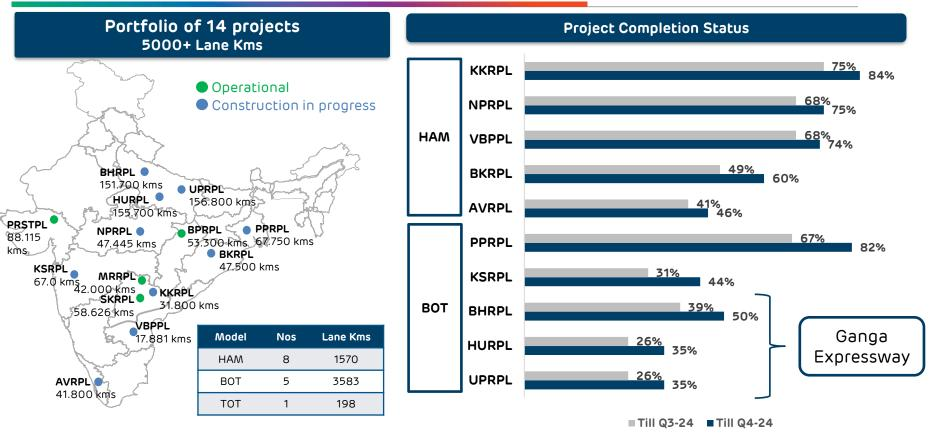
Particular	KPI Benchmark as per Guidelines
Security Check Queue	95% of peak pax < 5 mins
Immigrations	95% of peak pax wait less than 10 minutes- Arrivals/Dep.
Car Park	95% of drivers take less than 5 minutes
Check In	95% of peak pax < 5 mins







### AEL : Transport & Logistics – ARTL (Roads)



BPRPL - Bilaspur Pathrapali Road Pvt Ltd | MRRPL - Mancherial Repallewada Road Pvt Ltd | SKRPL - Suryapet Khammam Road Pvt Ltd | VBPPL - Vijayawada Bypass Project Pvt Ltd | NPRPL - Nanasa Pidgaon Road Pvt Ltd | BKRPL - Badakumari Karki Road Pvt Ltd | KKRPL - Kodad Khammam Road Pvt Ltd | AVRPL - Azhiyur Vengalam Road Pvt Ltd | PRSTPL - PRS Tolls Pvt Ltd | PPRPL - Panagarh Palsit Road Pvt Ltd | BHRPL - Budaon Hardoi Road Pvt Ltd | HURPL - Hardoi Unnao Road Pvt Ltd | UPRPL - Unnao Prayagraj Roads Pvt Ltd | KSRPL - Kagal Satara Road Pvt Ltd

21 -

### adani

### **AEL** : Primary Industries – KCL (Copper)

Particulars	Details					
	<ul> <li>Refined copper - 500 KTPA – with flexibility to expand to 1,000 KTPA</li> </ul>					
Capacity Gold (25 TPA), Silver (250 TPA), Sulphuric (1,500 KTPA), Phosphoric Acid (250 KTPA)						
	<ul> <li>Main Product: Copper Cathodes</li> </ul>					
Product Portfolio	<ul> <li>Value-added : Copper Rods, Phosphoric Acid, Aluminum Fluoride, Gold, Silver, Selenium</li> </ul>					
	<ul> <li>By-product: Sulfuric Acid</li> </ul>					
COD	<ul> <li>March 2024</li> </ul>					

- Adani's copper unit in Mundra begins operations in Mar-24
- Physical Progress ~84%
- 19+ Million Safe Man Hours worked
- 941+ Safe Workdays



**Refinery Cells commissioned** 



Copper Cathode production started



CCR

## **Operational Performance**

### **AEL** : Operational Performance – Incubating Businesses

	Parameters	Q4-23	Q4-24	% Change
	Module Sales (MW)	315	797	153%
Ecosystem	WTG Supply (Sets)	-	47	# <sup>1</sup>

Parameters	FY-23	FY-24	% Change
Module Sales (MW)	1,275	2,679	110%
WTG (Sets)	-	54	# <sup>1</sup>

$\bigcap$	Parameters	Q4-23	Q4-24	% Change
	Pax movement (Mn)	21.3	23.2	9%
厶	ATM ('000)	146.4	153.0	5%
Airports	Cargo (Lacs MT)	1.8	1.7	(9%)

Parameters	FY-23	FY-24	% Change
Pax movement (Mn)	74.4	88.6	19%
ATM ('000)	538.7	593.8	10%
Cargo (Lacs MT)	7.8	8.1	3%

**	Parameters	Q4-23	Q4-24	% Change	Parameters	FY-23	FY-24	% Change
Roads	Construction of Roads (L-KMs)	37.7	284.6	7.5x	Construction of Roads (L-KMs)	284.1	514.8	81%

Incubating Business - [Energy & Utility - ANIL Ecosystem, Adani Connex Data Center, Transport & Logistics - Adani Airports Holdings Ltd, Adani Road Transport Ltd, Primary Industries - Copper, PVC] Established Business – [Primary Industries – IRM, Commercial Mining, Mining services] #1 Commercial production and supply of WTG sets started from Q3-24

### **AEL** : Operational Performance – Primary Industries



Mining Services						IRN	١	
<ul> <li>9 Mining service</li> </ul>	Operational Service Contracts	Customer/ Owner	Dispatch Q FY-23	ty. (MMT) FY-24	Activity	UoM	FY-23	FY-24
contracts	PEKB	RRVUNL	9.1	5.6	IRM Volume	ммт	88.1	82.1
<ul> <li>4 operational coal mine service contracts</li> <li>1 operational Iron Ore mine service contract</li> </ul>	GP III	CSPGCL	3.0	3.8			0011	
	Talabira	NLCIL	10.0	12.6				
	Suliyari	APMDC	1.4	5.0	Activity	UoM	Q4-23	Q4-24
in <b>Odisha</b>	Kurmitar	OMC	1.9	3.9				
	То	təl	25.4	30.9	IRM Volume	MMT	20.5	24.7

#### **Commercial Mining**

#### Carmichael Mine, Australia

Activity	UoM	FY-23	FY-24	% Change
Coal Produced	MMT	7.7	11.2	47% 🖨
Coal Shipped	MMT	7.3	11.2	52%♠


#### **Domestic Commercial Mines**

 Total portfolio of 6 Commercial Mine contracts in 5 states which are under development stage

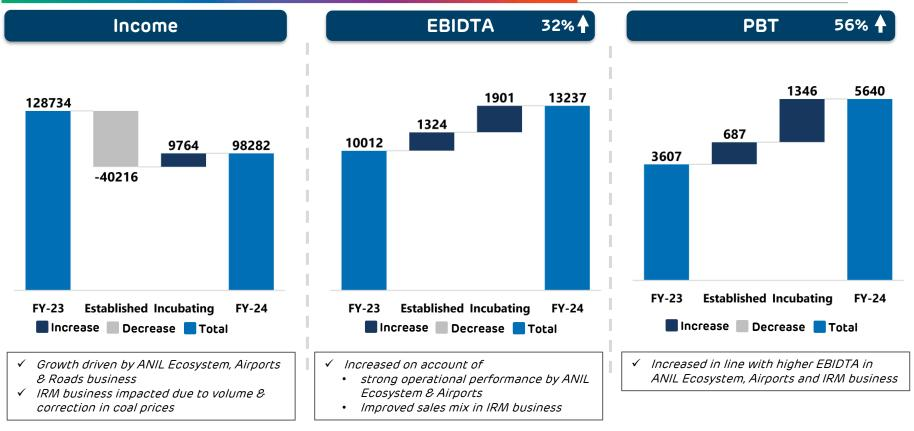
IRM: Integrated Resource Management I PEKB: Parsa East Kente Basen I GP III: Gare Pelma III I MMT: Million Metric Tonne I RRVUNL – Rajasthan Rajya Vidyut Utpadan Nigam Ltd CSPGCL – Chhattisgarh State Power Generation Company I NLCIL – Neyveli Lignite Corporation India Ltd I APMDC – Andhra Pradesh Mineral Development Corporation I OMC – Odisha Mining Corporation Ltd

# **Financial Highlights**

### **AEL** : Consolidated Financials Highlights – FY24



₹ In Crores

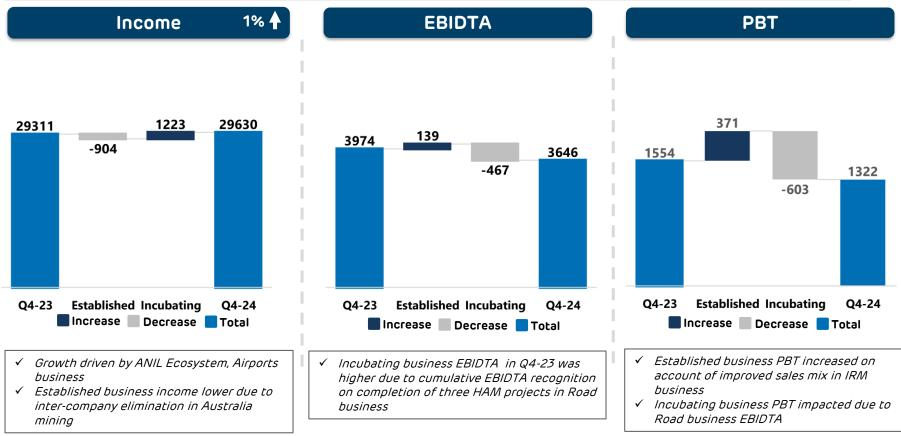


Incubating Business – [Energy & Utility – ANIL Ecosystem, Adani Connex Data Center, Transport & Logistics – Adani Airports Holdings Ltd, Adani Road Transport Ltd, Primary Industries – Copper, PVC] Established Business – [Primary Industries – IRM, Commercial Mining, Mining services]

### AEL : Consolidated Financials Highlights – Q4 FY24



adanı



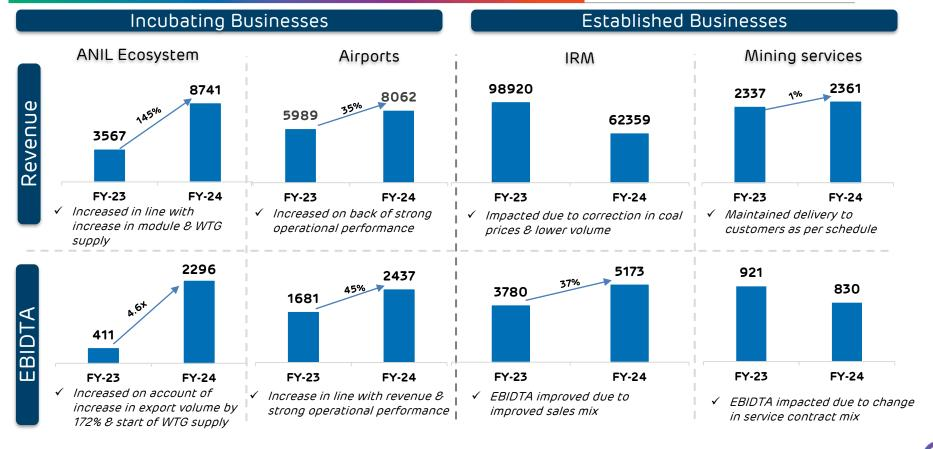
Incubating Business – [Energy & Utility – ANIL Ecosystem, Adani Connex Data Center, Transport & Logistics – Adani Airports Holdings Ltd, Adani Road Transport Ltd, Primary Industries – Copper, PVC] Established Business – [Primary Industries – IRM, Commercial Mining, Mining services] HAM: Hybrid Annuity Model

### AEL : Segment wise Financials – FY24

#### Year Ended

adani

₹ In Crores



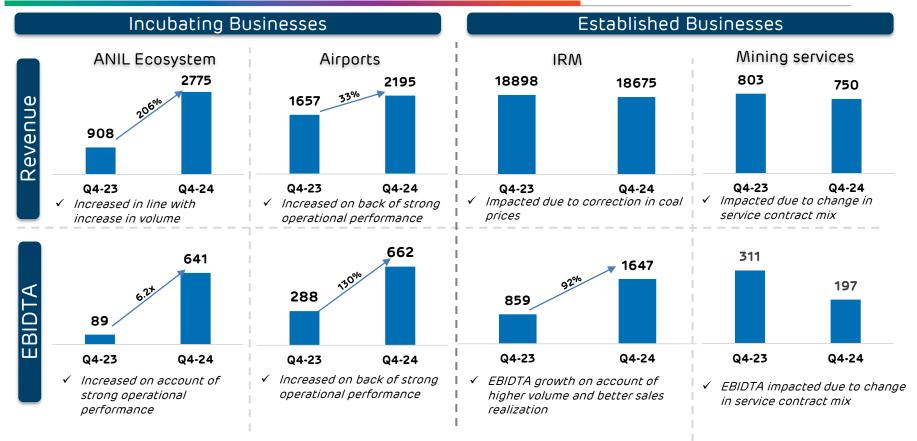
29

### AEL : Segment wise Financials – Q4 FY24

Corresponding Quarter

**₹ In Crores** 

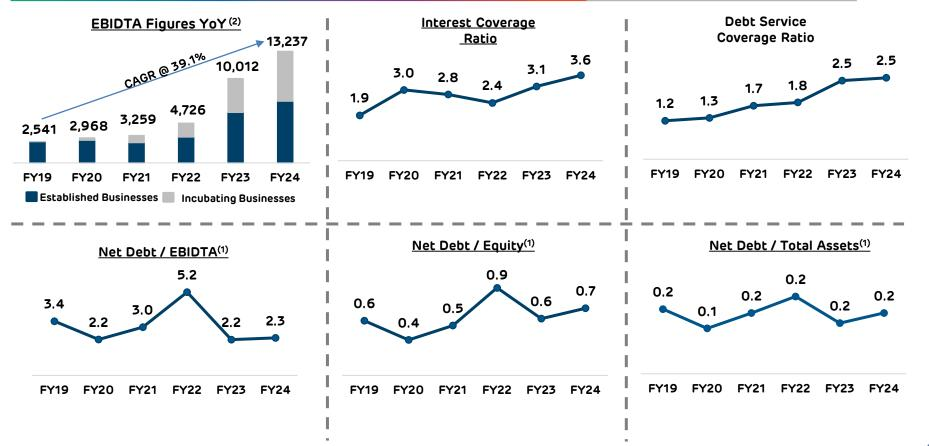




### **AEL** : Consolidated Key Metrices

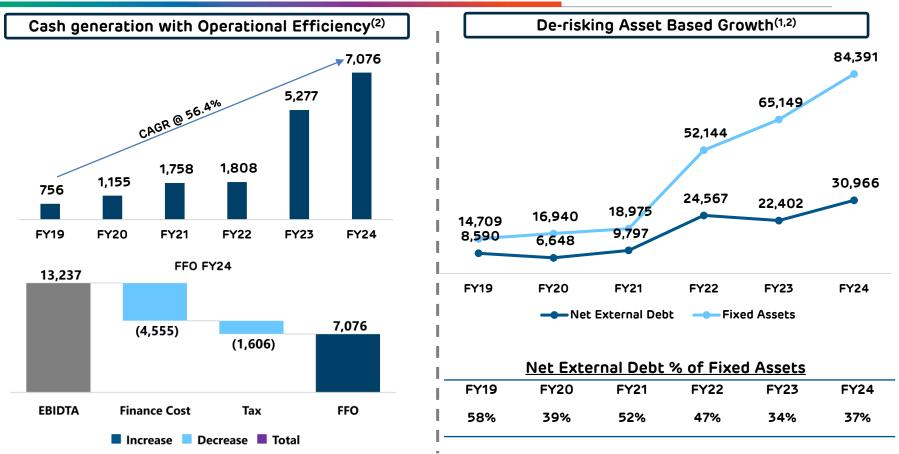


31



### AEL : Growth with Discipline

### adani



FFO: Funds Flow from Operations

1. Net Debt is the Net External Debt which excludes Cash & Cash Equivalents & Related Party Debt. 12. Amounts in Crore

### **AEL** : Consolidated Debt Profile



	As at March-23				As at March-24			
Segment	Non-Current	Current Debt			Non-Current	Current Debt		
	Debt	Working	Short	Total	Debt	Working	Short	Total
		Capital	Term Loan			Capital	Term Loan	
ANIL Ecosystem	1,725	760	-	2,485	3,394	616	-	4,010
Airport	14,461	36	839	15,337	19,101	102	2	19,206
Road	3,726	-	59	3,785	8,038	-	-	8,038
Copper	156	-	-	156	2,526	-	1,052	3,578
IRM	907	1,556	-	2,464	142	1,067	39	1,249
Mining Services	688	72	150	909	895	73	10	978
Australia Project	9,862	-	156	10,019	6,845	-	37	6,882
Defence	101	320	-	421	68	347	-	415
Shipping	508	-	-	508	329	-	-	329
Oz Renewable	421	-	2	423	403	-	-	403
Corporate & Others	1,521	37	256	1,813	3,481	10	1,547	5,039
Total	34,076	2,782	1,462	38,320	45,222	2,216	2,687	50,124
Gross Debt	34,076	4,2	44	38,320	45,222	4,9	903	50,124
Less : Founder's Debt	10,384	16	50	10,544	12,051	3	9	12,090
Net External Debt	23,692	4,0	84	27,776	33,171	4,8	363	38,035

# **ESG Highlights**

### AEL : ESG – Ratings, Awards and Recognition

### adani

		Awards and Recognition			
S&P Dow Jones Indices A Division of S&P Global	DJSI CSA (2023) 49		Due to controversies surrounding the group, the <b>base score of 61/100</b> was adjusted to 49/100 which is significantly better than average industry average score of 20/100	AdaniConneX's Al based safety analytics tool has been honored	
	CDP - CC (2023)	B (Management)	Management level denotes that the company is taking coordinated action on climate issues	with Gold SKOCH ESG Award 2024	
	Sustainalytics	34.3	Risk rating improvement from previous rating of 36.5	CSMIA - Adani Airport won the Cargo Airport of the Year – India	
CRISIL An S&P Global Company	CRISIL	48	Increase from previous score of 44	Award	
Transition Pathway Initiative	ТРІ	Level 3	Level 3 denotes 'Integrating into Operational Decision Making'	Adani Road Transport Ltd. was honored with the Platinum Award	
😻 LSEG	LSEG	57	This indicates good relative ESG performance and above average degree of transparency in reporting material ESG data publicly	for 'Integrated Emission Management' and the Gold Award for 'Resource Conservation'	
CSRHUB <sup>®</sup>	Consensus ESG	65	Consistent ranking above the industry average	AdaniConneX's Hyderabad Site first in India to receive Five-Star Grading from British Safety Council	
	MSCI	ССС			

ESG: Environmental. Social & Governance I DJSI-CSA: Dow Jones Sustainability Indices Corporate Sustainability Assessment I CDP: Carbon Disclosure Project I CRISIL: Credit Rating Information Services of India Limited TPI: Transition Pathway Initiative Global Climate Transition Centre I LSEG: London Stock Exchange Group I CSR-HUB: Corporate Social Responsibility Center I MSCI: Morgan Stanley Capital International I CSMIA: Chhatrapati Shivaji Maharaj International Airport

### AEL : ESG Performance Highlights FY24





# **Thank You**

# Appendix

### AEL : Energy & Utility – Water



Project Model	Project / Location	Capacity	Salient Features	Concession Period (In Yrs) (Const. + O&M)
	Prayagraj Water Pvt Ltd (PWPL) / Uttar Pradesh	326 MLD	• Project Status ~ COD Achieved	2 + 15
HAM	Bhagalpur Waste Water Ltd (BWWL) / Bihar	45 MLD	• Project Status ~ 71%;	2 + 15
EPC	Shakkar Pench Micro Lift Irrigation Project / MP	95000 Ha	<ul> <li>Project Status ~ Forest Approval is under progress, Geotech work &amp; design approval is in progress</li> </ul>	6 + 5



#### **Operational Details**

Aisoosta	Passengers (In Mn)			ATM (In '000)			Cargo (In Lacs MT)					
Airports	Q4-23	Q4-24	FY-23	FY-24	Q4-23	Q4-24	FY-23	FY-24	Q4-23	Q4-24	FY-23	FY-24
Ahmedabad	3.0	3.1	10.1	11.7	22.4	23.2	80.0	87.0	0.1	0.1	0.5	0.5
Lucknow	1.5	1.6	5.2	6.2	11.3	11.3	42.3	45.5	0.0	0.0	0.1	0.2
Mangaluru	0.4	0.5	1.8	2.0	3.5	4.4	14.4	15.0	0.0	0.0	0.0	0.0
Mumbai	12.7	13.9	43.9	52.8	79.4	83.5	290.4	325.0	1.7	1.5	7.0	7.2
Jaipur	1.4	1.5	4.8	5.5	11.3	11.8	41.2	44.9	0.0	0.1	0.0	0.1
Guwahati	1.3	1.5	5.1	6.0	11.9	10.9	45.9	46.1	0.0	0.0	0.0	0.1
Thiruvananthapuram	0.9	1.2	3.5	4.4	6.5	7.9	24.6	30.1	0.0	0.0	0.0	0.0
Total	21.3	23.2	74.4	88.6	146.4	74.4	538.7	593.8	1.8	1.7	7.8	8.1

# adani

## AEL : Transport & Logistics – ARTL (Roads)

Project Model	Project SPV / Location	Length (KMs)	Financial Closure	Project Completion Status	Concession Period (in Yrs) (Const. + O&M)
	Bilaspur Pathrapali Road Pvt Ltd (BPRPL) / Chhattisgarh		Secured	Operational	2 + 15
	Suryapet Khammam Road Pvt Ltd (SKRPL) / Telangana	58.6	Secured	Operational	2.5 + 15
	Mancherial Repallewada Road Pvt Ltd (MRRPL) / Telangana Vijayawada Bypass Project Pvt Ltd (VBPPL) / Andhra Pradesh		Secured	Operational	2 + 15
НАМ			Secured	74%	2.5 + 15
	Nanasa Pidgaon Road Pvt Ltd (NPRPL) / Madhya Pradesh	47.4	Secured	75%	2 + 15
	Azhiyur Vengalam Road Pvt Ltd (AVRPL) / Kerala		Secured	46%	2.5 + 15
	Kodad Khammam Road Pvt Ltd (KKRPL) / Telangana	31.8	Secured	84%	2 + 15
	Badakumari Karki Road Pvt Ltd (BKRPL) / Odisha	47.5	Secured	60%	2.5 + 15
ТОТ	PRS Tolls Pvt Ltd / Gujarat	49.5	Secured	Operational	0 + 20
ВОТ	Panagarh Palsit Road Pvt Ltd (PPRPL) / West Bengal	67.8	Secured	82%	2.5 + 18
	Kagal Satara Road Pvt Ltd (KSRPL) / Maharashtra	65.1	Secured	44%	2 + 18

## AEL : Transport & Logistics – ARTL (Roads)



Project Model	Project SPV / Location	Length (KMs)	Financial Closure	Project Completion Status	Concession Period (in Yrs) (Const. + O&M)
	Maharashtra Border Check Post Network Ltd (MBCPNL) / Maharashtra	24 BCPs	Secured	21 BCPs Operation; 2 COD Achieved	1.5 + 23
	Ganga Expressway, Uttar Pradesh	464.2			
ВОТ	Budaun Hardoi Road Pvt Ltd (BHRPL)	151.7	Secured	50%	3 + 27
	Hardoi Unnao Road Pvt Ltd (HURPL)	155.7	Secured	35%	3 + 27
	Unnao Prayagraj Road Pvt Ltd (UPRPL)	156.8	Secured	35%	3 + 27

### **AEL** : Primary Industries – Mining Services



Type of Project	Mine	Capacity	State	Customer (Owner)	SPV Name
	Parsa East Kente Basen	15.0 MMT	Chhattisgarh	RRVUNL	Parsa Kente Collieries Ltd
	Gare Pelma III	5.0 MMT	Chhattisgarh	CSPGCL	Gare Pelma III Collieries Pvt. Ltd
	Talabira II & III	20.0 MMT	Odisha	NLCIL	Talabira (Odisha) Mining Pvt Ltd
Mining Service	Suliyari	5.0 MMT	Madhya Pradesh	APMDC	Adani Enterprises Ltd
Contracts	Parsa	5.0 MMT	Chhattisgarh	RRVUNL	Rajasthan Collieries Ltd
	Kente Extension	9.0 MMT	Chhattisgarh	RRUVNL	Rajasthan Collieries Ltd
	Gare Pelma II	23.6 MMT	Chhattisgarh	MAHAGENCO	Gare Pelma II Collieries Pvt. Ltd
	Pelma	15.0 MMT	Chhattisgarh	SECL	Pelma Collieries Ltd
Iron Ore Service Contracts	Kurmitar	6.0 MMT	Odisha	омс	Kurmitar Iron Ore Mining Pvt Ltd

RRVUNL – Rajasthan Rajya Vidyut Utpadan Nigam Ltd I CSPGCL – Chhattisgarh State Power Generation Company I NLCIL – Neyveli Lignite Corporation India Ltd APMDC – Andhra Pradesh Mineral Development Corporation I OMC – Odisha Mining Corporation Ltd I SECL – South Eastern Coalfields Ltd MAHAGENCO - Maharashtra State Power Generation Company



### **AEL** : Primary Industries – Mining Services

#### **Operational Details in MMT**

<b>Mico</b>	Mine State		Q4	-23	Q4-24		FY-23		FY-24	
//////	Sidle	(Owner)	Р	D	Р	D	Р	D	Р	D
РЕКВ	Chhattisgarh	RRVUNL	4.5	3.5	1.9	1.4	11.8	9.1	6.7	5.6
Gare Pelma III	Chhattisgarh	CSPGCL	1.1	0.7	1.6	1.1	3.7	3.0	4.0	3.8
Talabira II & III	Odisha	NLCIL	2.5	2.5	4.4	4.4	10.0	10.0	12.6	12.6
Suliyari	Madhya Pradesh	APMDC	1.3	0.8	1.3	1.7	2.1	1.4	5.0	5.0
Kurmitar	Odisha	ОМС	0.7	0.5	2.1	2.1	2.1	1.9	4.2	3.9
	Total		10.0	7.9	11.4	10.7	29.7	25.4	32.5	30.9

## AEL : Primary Industries – Commercial Mining



Type of Project	Mine	Capacity	State	SPV Name
	Gondulpura	4.0 MMT	Jharkhand	Adani Enterprises Ltd
	Dhirauli	6.5 MMT	Madhya Pradesh	Stratatech Mineral Resources Pvt Ltd
Commercial Mining	Bijahan	5.3 MMT	Odisha	Mahanadi Mines and Minerals Pvt Ltd
Contracts	Madheri (Northwest)	TBD	Maharashtra	MH Natural Resources Pvt Ltd
	Purunga	TBD	Chhattisgarh	CG Natural Resources Pvt Ltd
	Gondbahera Ujheni	4.1 MMT	Madhya Pradesh	MP Natural Resources Pvt Ltd

# **ESG Framework**

#### **AEL** : ESG backed by Assurance

٠

٠

Ε

S

G





Ce		_			
	Our Key ESG	Commitments			
No net loss to biodiversity and alignment with IBBI Becoming a net water positive Become a signatory to UN Glob (UNGC)	company	<ul> <li>Airport and data center businesses to become operational net zero by 2030</li> <li>Creating shared value for communities throug integrated and sustainable development</li> <li>Achieve 'zero harm' through institutionalizing systems, controls and standards</li> </ul>			
	Guiding	principles			
UNGC	UNGC		SBTi		
GRI Standard	B	BRSR	DJSI		
TCFD		ІВВІ	CDP		
Policy Structure		Focus Area			
	Environment Policy Energy and Emission Policy Water Stewardship Policy		Action ole and clean energy ater and sanitation ible consumption		
<ul> <li>Human Rights</li> <li>Corporate Social Responsibility Policy</li> <li>Occupational Health and Safety Policy</li> <li>Board Diversity</li> <li>Anti-corruption and anti-bribery</li> <li>Related Party Transaction Policy</li> </ul>		No pove     Zero hur	•		
		Quality e     Decent v	education work and economic growth , innovation & infrastructure		

#### Policy and ESG Alignment framework backed by robust assurance program

ESG: Environmental, Social & Governance I UNGC: United Nations Global Compact I SDG: Sustainable Development Goals I SBTi: Science Based Targets initiative I GRI: Global Reporting Initiative I BRSR: Business Responsibility and Sustainability Reporting I DJSI: Dow Jones Sustainability Indices I TCFD: Task Force on Climate-Related Financial Disclosures I IBBI: India Business & Biodiversity Initiative I CDP: Carbon Disclosure Project

47 -

#### **AEL** : Adopted UN Sustainable Development Goals

# adani



# adani

## **AEL** : Strong Governance Framework

Key Governance Areas	Key Highlights	ESG Governance Structure				
Board Independence & Diversity	<ul> <li>✓ 50% Independent Directors</li> <li>✓ 12.5% Women Directors</li> </ul>	Board of Directors				
Corporate	<ul> <li>Corporate Responsibility Committee in place with 100% Independent Directors to provide assurance on ESG aspects</li> </ul>					
Responsibility, CSR & Nomination & Remuneration	<ul> <li>✓ Corporate Social Responsibility Committee in place with 67% Independent Directors</li> <li>✓ Nomination and Remuneration Committee with 100% Independent Directors</li> </ul>	CSR Committee CRC Committee Committee Committee Committee				
Audit Oversight	<ul> <li>✓ Audit Committee consisting of 100% Independent Directors (100% non-promoter/ non-executive)</li> <li>✓ Statutory Auditors : M/s. Shah Dhandharia &amp; Co. LLP</li> </ul>	ESG Head - AEL Corporate				
	<ul> <li>Risk Management Committee in place with 50% Independent Directors</li> <li>Sub-Committees of Risk Management Committee with 67% independent directors:</li> </ul>	ESG Heads - AEL BUs				
Risk Management	Mergers & Acquisitions Committee      Legal, Regulatory & Tax Committee      Commodity Price Risk Committee      Department for Price Risk Committee	Roles & Responsibilities of AEL Corp ESG Function <ul> <li>Defining and setting ESG priorities for AEL.</li> </ul>				
Related Party Transactions	<ul> <li>Reputation Risk Committee</li> <li>Detailed Policy in place for Related Party Transactions (RPT) to ensure all RPTs are on 'arm's length' basis</li> <li>All RPTs are reviewed by the Audit Committee and are duly disclosed in the annual report</li> <li>All RPTs beyond statutory thresholds require shareholder approval by way of ordinary resolution.</li> </ul>	<ul> <li>Development of ESG related policies, and procedures</li> <li>Support AEL BUs for developing transition plan to become operational net zero</li> <li>Capacity Building on ESG for businesses including training</li> <li>Submit response to key ESG rating agencies such as DJSI and CDP and develop ESG &amp; BRSR Report.</li> <li>ESG target setting and monitoring performance</li> </ul>				
Stakeholders Relationship	✓ Stakeholders Relationship Committee in place with 75% Independent Directors	Roles & Responsibilities of BU ESG Team <ul> <li>Create business-level ESG strategy, implementation and</li> </ul>				
Anti Corruption and	<ul> <li>Anti Corruption and Anti Bribery policy in place with Zero tolerance of Bribery and Corruption.</li> </ul>	monitoring plan. ✓ Develop decarbonization strategy with an objective to				
Anti Bribery & Code of Conduct	✓ Code Of Conduct For Board Of Directors And Senior Management in place.	<ul> <li>become a Net Zero business</li> <li>Manage ESG related compliance obligations.</li> </ul>				
	✓ Insider Trading Code in Place	✓ Business specific ESG disclosures				



Certain statements made in this presentation may not be based on historical information or facts and may be "forward-looking statements," including those relating to general business plans and strategy of Adani Enterprises Limited ("AEL"), the future outlook and growth prospects, and future developments of the business and the competitive and regulatory environment, and statements which contain words or phrases such as 'will', 'expected to', etc., or similar expressions or variations of such expressions. Actual results may differ materially from these forward-looking statements due to number of factors, including future changes or developments in their business, their competitive environment, their ability to implement their strategies and initiatives and respond to technological changes and political, economic, regulatory and social conditions in India. This presentation does not constitute a prospectus, offering circular or offering memorandum or an offer, or a solicitation of any offer, to purchase or sell, any shares and should not be considered as a recommendation that any investor should delivered or supplied under or in relation to the shares shall be deemed to constitute an offer of or an invitation by or on behalf of AEL.

AEL, as such, makes no representation or warranty, express or implied, as to, and does not accept any responsibility or liability with respect to, the fairness, accuracy, completeness or correctness of any information or opinions contained herein. The information contained in this presentation, unless otherwise specified is only current as of the date of this presentation. AEL assumes no responsibility to publicly amend, modify or revise any forward-looking statements, based on any subsequent development, information or events, or otherwise. Unless otherwise stated in this document, the information contained herein is based on management information and estimates. The information contained herein is subject to change without notice and past performance is not indicative of future results. AEL may alter, modify or otherwise change in any manner the content of this presentation, without obligation to notify any person of such revision or changes.

No person is authorised to give any information or to make any representation not contained in and not consistent with this presentation and, if given or made, such information or representation must not be relied upon as having been authorised by or on behalf of AEL.

This presentation does not constitute an offer or invitation to purchase or subscribe for any securities in any jurisdiction, including the United States. No part of this presentation should form the basis of or be relied upon in connection with any investment decision or any contract or commitment to purchase or subscribe for any securities. None of our securities may be offered or sold in the United States, without registration under the U.S. Securities Act of 1933, as amended, or pursuant to an exemption from registration therefrom.

#### For Further info please contact:

**MR. SAURABH SHAH** 

Finance Controller – Adani Enterprises Ltd

saurabh.shah1@adani.com

+91 79 2555 5266

#### **MR. MANAN VAKHARIA**

Investor Relations

mananj.vakharia@adani.com

+91 79 2555 6140

# **Thank You**