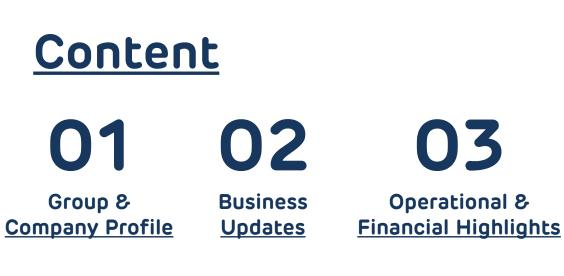


Adani Enterprises Ltd

31st Annual General Meeting 18th July, 2023 Tuesday



Growth Goodness





05 ESG Highlights

06

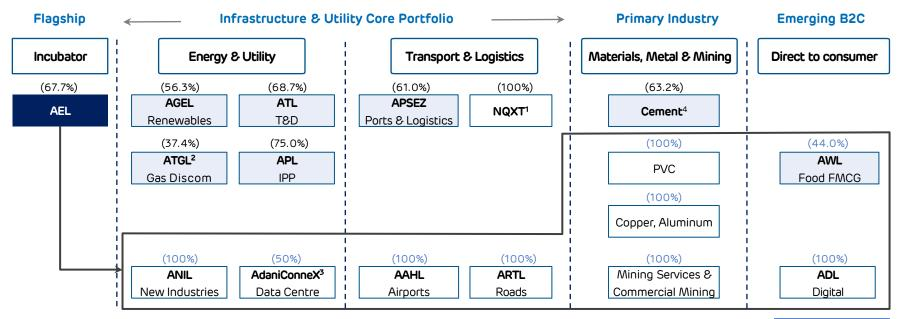
Responsible Incubator



1. Group & Company Profile

Adani : A World Class Infrastructure & Utility Portfolio

adani



Adani Portfolio's Listed Entities

(%): Promoter equity stake in Adani Portfolio companies (%): AEL equity stake in its subsidiaries

A multi-decade story of high growth centered around infrastructure & utility core

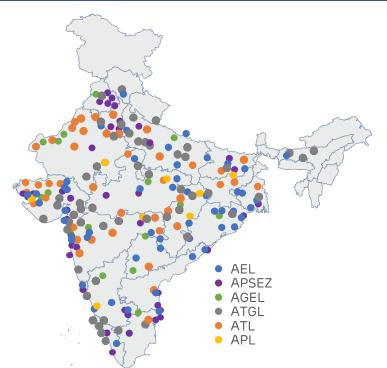


1. NQXT: North Queensland Export Terminal | 2. ATGL: Adani Total Gas Ltd, JV with Total Energies | 3. Data center, JV with EdgeConnex, AEL: Adani Enterprises Limited; APSEZ: Adani Ports and Special Economic Zone Limited; ATL: Adani Transmission Limited; T&D: Transmission & Distribution; APL: Adani Power Limited; AGEL: Adani Green Energy Limited; AAHL: Adani Airport Holdings Limited; ARTL: Adani Rower Limited; AUL: Adani Green Energy Limited; AAHL: Adani Airport Holdings Limited; ARTL: Adani Rower Limited; AUL: Adani Green Energy Limited; AAHL: Adani Airport Holdings Limited; ARTL: Adani Wilmar Limited; ADL: Adani Digital Limited; IPP: Independent Power Producer | 4.Cement business includes 63.15% stake in Ambuja Cement which in turn owns 50.05% in ACC Limited. Adani directly owns 6.64% stake in ACC Limited

Adani Portfolio: Decades long track record of industry best growth with national footprint

Secular growth with world leading efficiency adani adani Ports and Renewables Logistics Growth 3x Growth 4x EBITDA 70% 12 EBITDA 92% 1,4 adani adani Gas Transmission Growth 3x Growth 1.4x EBITDA 91% 1,3,5 EBITDA 25% 1.3

National footprint with deep coverage



adani

Note: 1. Data for FY23; 2. Margin for ports business only, Excludes forex gains/losses; 3. EBITDA = PBT + Depreciation + Net Finance Costs – Other Income; 4. EBITDA Margin represents EBITDA earned from power supply 5. Operating EBITDA margin of transmission business only, does not include distribution business. PBT - Profit before tax, **ATGL**: Adani Total Gas Limited, **AEL**: Adani Enterprises Limited, **APSEZ**: Adani Ports and Special Economic Zone Limited, **ATL**: Adani Transmission Limited, **APL**: Adani Power Limited, **AGL**: Adani Green Energy Limited

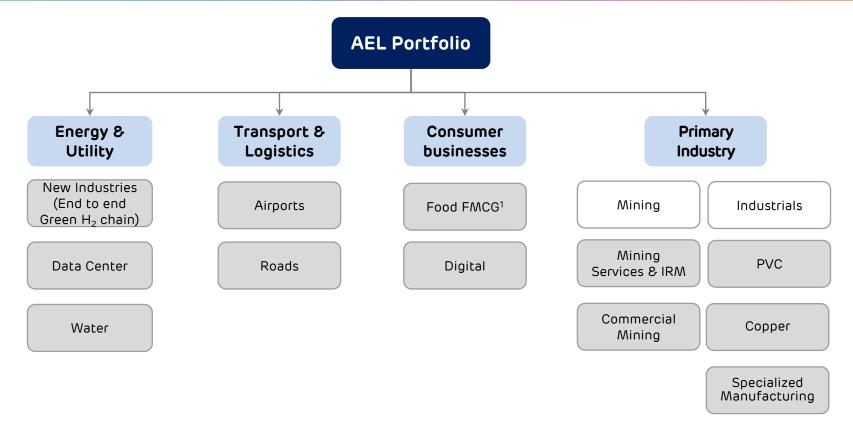
Adani : Repeatable, robust & proven transformative model of investment

Phase		Development			Operations		Post Operations
	Origination	Site Development	Construction		Operation		Capital Mgmt
Activity	 Analysis & market intelligence Viability analysis Strategic value 		 Engineering & design Sourcing & quality levels Equity & debt funding at project 		Life cycleO&M planning Asset Management Plan	 Redesigning the capital structure of the asset Operational phase funding consistent with asset life 	
Performance	India's Largest Commercial Port (at Mundra) Thighest Margin among Peers	development Longest Private HVDC Line in Asia (Mundra - Mohindergarh) Highest availability	2,140 MW Hybrid cluster operationalized in Rajasthan in FY23 India's first and World's largest solar-wind hybrid cluster		Energy Network Operation Center (ENOC) Centralized continuous monitoring of plants across India on a single cloud based platform	utilit COP • AGE with fully • Issua bonc infra • Gree esta	ever GMTN of USD 2 Bn by an energy ty player in India - an SLB in line with 26 goals - at AEML L's tied up "Diversified Growth Capital" revolving facility of USD 1.64 Bn - will fund its entire project pipeline ance of 20 & 10 year dual tranche d of USD 750 mn - APSEZ the only astructure company to do so en bond issuance of USD 750 Mn blishes AGEL as India's leading credit
	A Manager of					1 2016	14% 55% 3% 2% 2%

adani

O&M: Operations & Maintenance, **HVDC**: High voltage, direct current, **PSU**: Public Sector Undertaking (Public Banks in India), **GMTN**: Global Medium Term Notes **SLB**: Sustainability Linked Bonds, **AEML**: Adani Electricity Mumbai Ltd. **IG**: Investment Grade, **LC**: Letter of Credit, **DI**I: Domestic Institutional Investors, **COP26**: 2021 United Nations Climate Change Conference; **AGEL**: Adani Green Energy Ltd. **NBFC**: Non Banking Financial Company

AEL : Business Portfolio



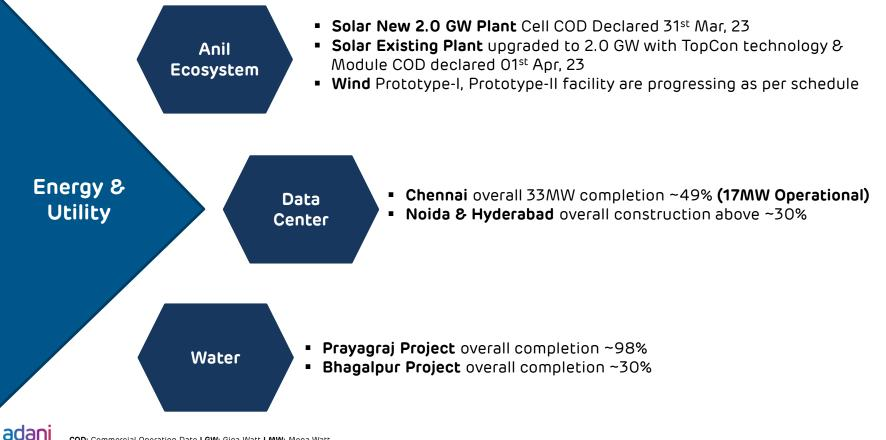
1. Food FMCG business (Adani Wilmar Limited)

adani

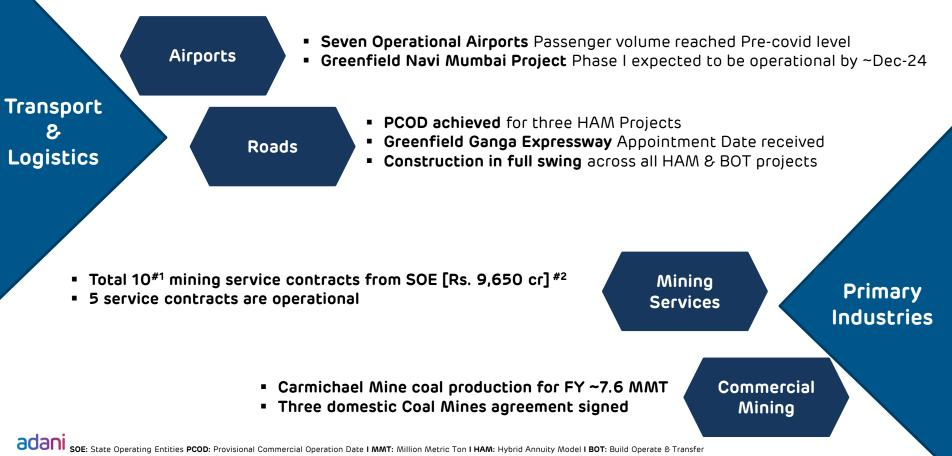
H₂: Hydrogen; IRM: Integrated Resources Management; FMCG: Fast-moving consumer goods; PVC - Poly Vinyl Chloride

2. Business Updates

AEL : Business Updates FY23



AEL : Business Updates FY23

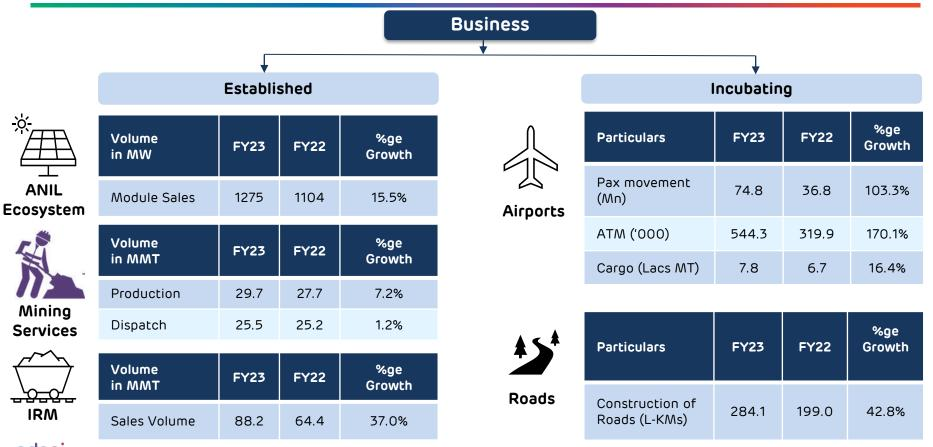


1. Includes 8 Coal Mining & 2 Iron Ore Mining service contracts 2. Excludes project cost of Pelma Mining & Bailadila Iron ore Mining service contract

3. Operational & Financial Highlights

AEL : Operational Highlights – FY23

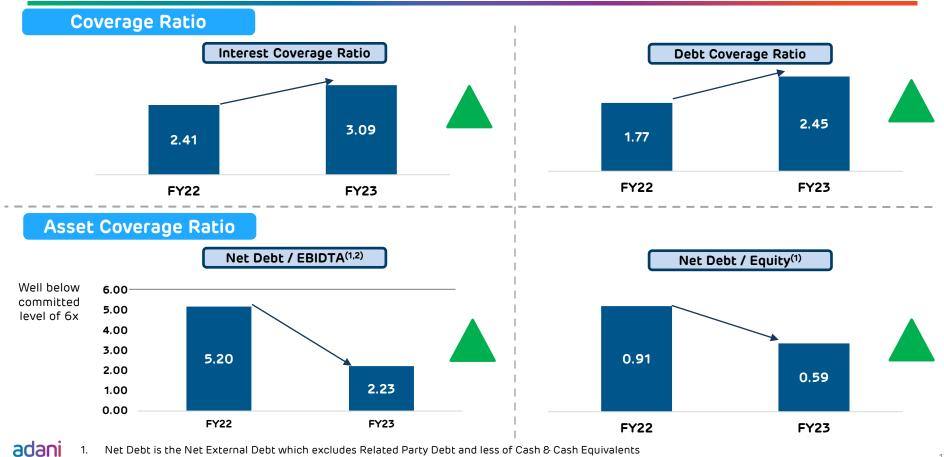
[Consolidated] [YoY]



adani

Established Business – [Energy & Utility – Adani New Industries Ecosystem, Primary Industries – Mining services & IRM] Incubating Business – [Transport & Logistics – Adani Airports Holdings Ltd, Adani Road Transport Ltd & Energy & Utility – Adani Connex Data Center, Primary Industries – Australia Mining]

AEL : Consolidated Key Metrices

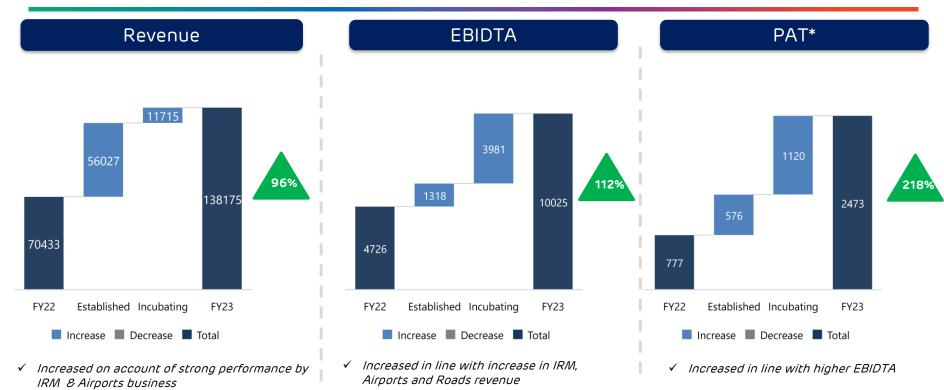


Net Debt is the Net External Debt which excludes Related Party Debt and less of Cash & Cash Equivalents 1.

This ratio may vary depending upon Company's incubation cycle. We will maintain an overall band of 5x to 6x. 2.

AEL : Consolidated Financials Highlights – FY23

[Rs cr]



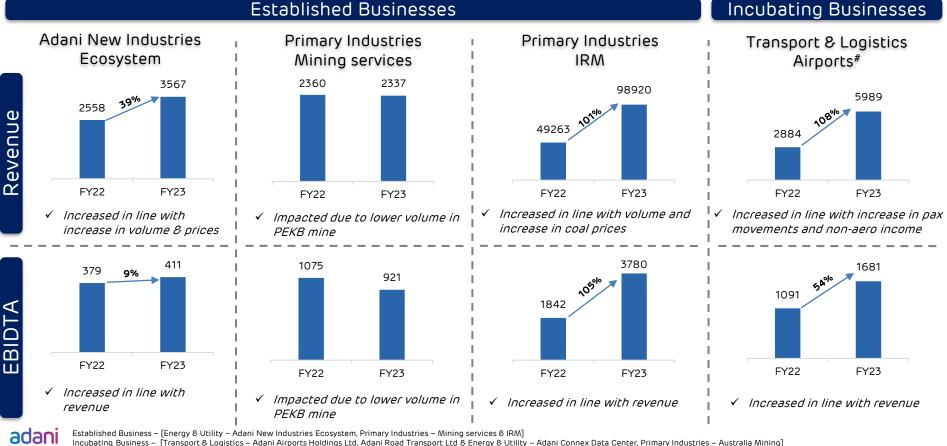
EBIDTA of Incubating Businesses has grown by 375% to Rs. 5,043 Cr

Established Business – [Energy & Utility – Adani New Industries Ecosystem, Primary Industries – Mining services & IRM]
 Incubating Business – [Transport & Logistics – Adani Airports Holdings Ltd, Adani Road Transport Ltd & Energy & Utility – Adani Connex Data Center, Primary Industries – Australia Mining]
 *PAT Attributable to owners

14

AEL : Segment-wise Financial Highlights – FY23

[Rs cr]



Established Businesses

3 new airports taken over with effect from Oct 21

4. Future Outlook

AEL : Growth profile of Incubating Businesses

Business	Current Scale	Growth		Overview			
New Industries <i>(Adani New</i> Industries Ltd.)	Manufacturing capacity of 4.0 GW underway		Integrated Green Hydrogen Value Chain	 Decarbonization of industry and mobility through green hydrogen 6 GW manufacturing ecosystem of cell module line underway, 1.5 GW for wind manufacturing (turbine, nacelle & rotor blades) by 2025 Generate least cost green hydrogen through integration 			
Data Center (AdaniConneX)	300 MW to be tied up by 2023		1 GW (2030)	 50:50 JV with EdgeConnex to develop data centers in India Potential to achieve 500 MW tied up capacity by 2024, target installed capacity of 1 GW by 2030 Investment outlay of USD 6.5 bn over next 10 years 			
Airports (Adani Airports Holdings Ltd.)	200 mn consumers ¹		300 mn consumers ¹ (2026)	 Portfolio of 8 Airports representing over 50% of top 10 domestic routes Accounts for 23% of Indian Air Traffic, Serving ~20% passenger base 			
Roads <i>(Adani Road</i> Transport Ltd.)	5,000+ lane km		14 Operational Project (2026)	 Long term yield assets with concession period of 15 - 20 years Balanced target portfolio with 60% traffic and 40% annuity assets Order book of USD 4.2 bn for 14 projects 			
Digital (Adani Digital Labs)	Target consumers across Adani B2C businesses		450-500 mn Adani Super App users (2026)	 Unified digital platform catering to the 400 mn consumers spanning across multiple B2C businesses in Adani Portfolio currently Adani Super App : Integrated Digital Platform to access Adani & partner services 			

JV: Joint Venture; **mn**: million; **B2C**: Business to consumer; **bn**: billion; **AEL**: Adani Enterprises Limited 1. Consumers including passengers and non-passengers

AEL : Early-stage Incubating Businesses

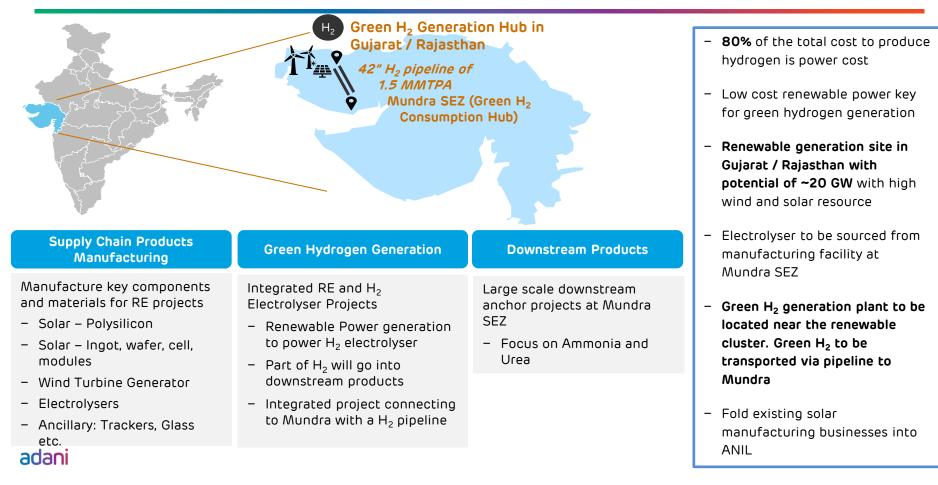
Business	Overview
Copper (Kutch Copper Ltd.)	 500 KTPA plant capacity in Mundra SEZ with flexibility to expand to 1,000 KTPA Gold (25 TPA), Silver (250 TPA), sulphuric Acid (1,500 KTPA), Phosphoric Acid (250 KTPA) Major approvals in place, Technical partnership agreements already executed to ensure timely execution Financial Closure achieved with consortium of banks led by SBI for Rs. 6000 Cr Sustainable solution-based project design with zero liquid discharge





- Capacity of 1 MMTPA PVC planned at Mundra SEZ with flexibility to expand up to 2 MMTPA
 - Plant Complex to include PVC, Chlor-Alkali, Calcium Carbide and Acetylene units
 - Presence across value chain of products and by-products PVC, Caustic Soda, Tar, Hydrated Lime etc.
- Use of State-of-the-art technology from reputed licensors providing sustainable solutions
- Reduces import dependency of polymers as mitigates demand supply gap (3-4 MMTPA Demand in India)

ANIL : Renewable + Green Hydrogen Generation



5. ESG Highlights

AEL : ESG – Ratings, Awards and Recognition

ESG Ratings	AEL's Rating
CSRHub (Consensus ESG Rating)	Ranking of 59 percentile, with consistent ranking above the industry average
Sustainalytics	ESG Risk Rating score of 39
DJSI-S&P Global Corporate Sustainability Assessment	Scored 46/ 100 significantly better than average industry average score of 21/ 100
MSCI	ESG Rating of 'CCC'
CDP	B (Mgt. Level)
CRISIL	ESG score of 44/100

Awards and Recognition in FY23

ANIL Ecosystem has won the 'Aegis Graham Bell' Award in the category for Innovation in Manufacturing ANIL Ecosystem has won 'Golden Peacock Eco-Innovation Award' for the year 2022 for using ETP waste chemical sludge as raw material in other organizations. It prevented this ETP Sludge to be disposed in landfills

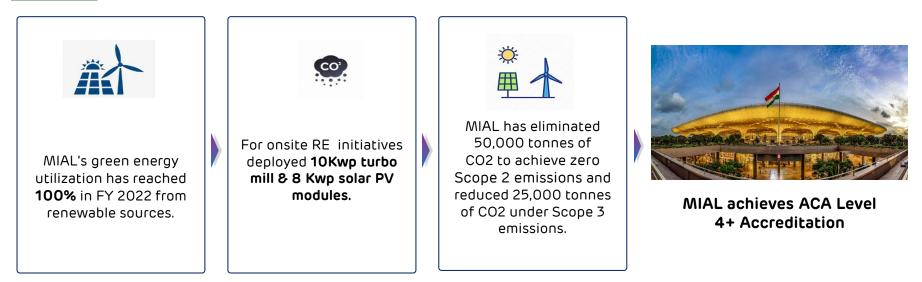
MIAL - Best Sustainable Airport at the ASSOCHAM 14th International Conference and Awards for Civil Aviation, 2023

FIMI – Hindalco – Aditya Birla Award for Sustainable Mining" for Best efforts in Biodiversity Conservation and Sustainable Mining for Parsa East and Kanta Basin coal mine located at Surguja, Chhattisgarh.



Aligning to UN Sustainable Development Goal 13

 $\checkmark\,$ Committed to take urgent action to combat climate change and its impacts.



Mumbai airport is the third airport in the Asia-Pacific region to achieve ACA 4+ level of carbon management maturity

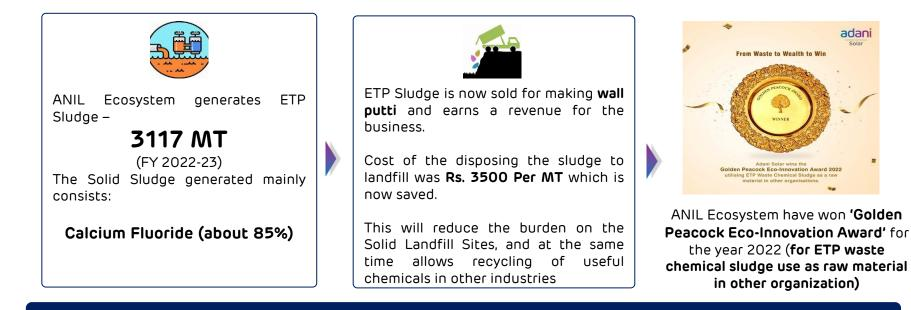
adani

AEL : ANIL Ecosystem ESG Performance Highlights FY23



Aligning to UN Sustainable Development Goal 12

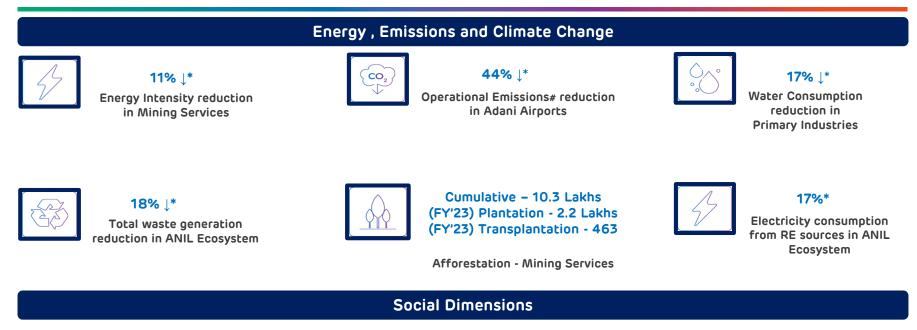
 $\checkmark\,$ Committed to ensure sustainable consumption and production patterns



MSPVL (ANIL Ecosystem) is the largest Solar Cell and Panel Manufacturing Plant in India.

adani

AEL : ESG Performance Highlights FY23





adani

Zero High Consequence Work Related Injury

* Compared to FY21-22

Scope 1 and 2 emissions



6940

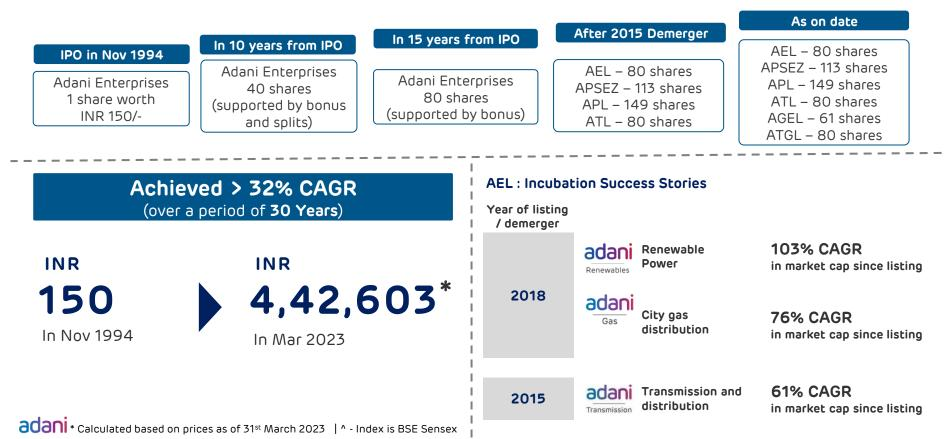
Employees covered under ESG Training from Adani Portfolio companies



2187 Employees Trained on Human Rights

6. Responsible Incubator

AEL has a demonstrated track record of creating high quality sustainable infrastructure businesses since 1994



Thank You

Appendix

ESG Framework

AEL : Auditors Profile FY23

SI. No.	Business Vertical	No. of Audit Firms	Major Audits Covered By		
1	Adani Wilmar	2	Ernst & Young and Dharmesh Parikh & Co.		
2	Airports*	9	BDO International, Walker Chandiok & Co LLP and Gianender & Associates		
3	Australia Entities	1	Ernst & Young		
4	ANIL Ecosystem	4	Shah & Shah and Dharmesh Parikh & Co.		
5	Roads*	10	S K Patodia & Co. and Gianender & Associates		
6	Mining	3	Shah Dhandharia & Co. and Dharmesh Parikh & Co.		
7	IRM	3	Prudential LLC, PKF & Armen & Budiman		
8	Others	16	Ernst & Young, Prudential LLC and Shah Dhandharia & Co.		

* Regulated Businesses- Auditors are generally selected through Authorities empaneled list

adani

AEL : ESG backed by Assurance

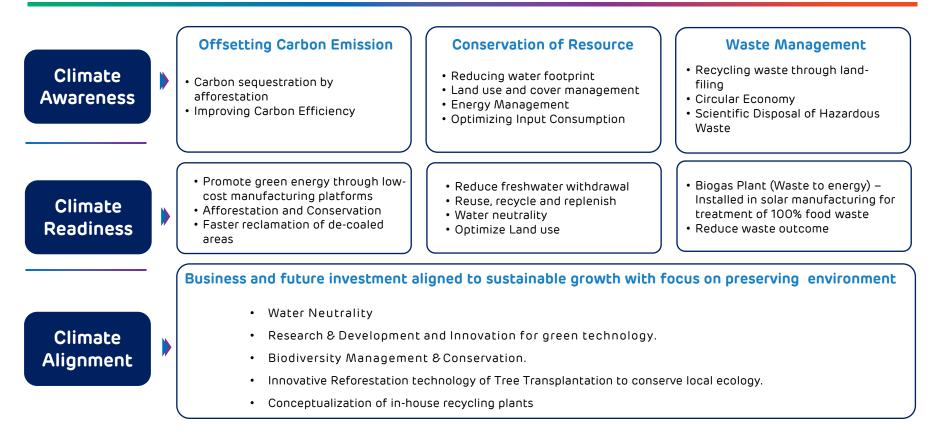
		Our Key ESG Commitments				
Policies	Guiding principle	 No net loss to biodiversity and 10 with IBBI Becoming a net water positive constrained by Become a signatory to UN Global (UNGC) Airport and data center business operational net zero by 2030 	ompany Compact •	 Achieve 'zero harm' through institutionalizing systems, controls and standards 		
			Guiding pri	nciples		
		UNGC	SDG		SBTi	
ES	G	GRI Standard	BRSR		DJSI	
		TCFD	ІВВІ		CDP	
		Policy Structure		Focus Area		
Commitment Assurance		E • Environment Policy • Energy and Emission Policy • Water Stewardship Policy • Biodiversity Policy		AffordableClean wat	nate Action ordable and clean energy an water and sanitation sponsible consumption	
	/ision	S • Human Rights • Corporate Social Respons • Occupational Health and		 Biodiversity conservation No poverty Zero hunger Good health and well being 		
lives and contribute	der in businesses that enrich to nations in building sustainable value creation.	G • Board Diversity • Anti-corruption and anti-bribery • Related Party Transaction Policy		 Quality education Decent work and economic growth Industry, innovation & infrastructure 		

Policy and ESG Alignment framework backed by robust assurance program



UNGC: United Nations Global Compact ESG: Environmental, Social & Governance; SBTi: Science Based Targets initiative; GRI: Global Reporting Initiative; CDP: Carbon Disclosure Project; TCFD: Task Force on Climate-Related Financial Disclosures; BRSR: Business Responsibility and Sustainability Reporting DJSI: Dow Jones Sustainability Indices

AEL : Environment Philosophy



adani

AEL : Adopted UN Sustainable Development Goals

United Nations Sustainable Development Goals 2030					Our Key Social Initiatives mapped to UNSDG				
					Women's Education 1. No Poverty	Multiple Locations	 Own schools, digitalization and up gradation of Govt. school to provide cost free education to the needy. 		
Y	2 ZERO HUNGER	3 GOOD HEALTH AND WELL-BEING	4 QUALITY EDUCATION	5 GENDER EQUALITY	2. Zero Hunger 4. Quality Education		 Project Suposhan undertaken by Adani Wilmar is successfully continuing its operation. 		
ATER					Women's Health 3. Good Health & Well Being	Sarguja	 Partnered with self help group to educate and provide sanitary pads for safe menstrual hygiene to ensure better health. 		
itation	7 AFFORDABLE AND CLEAN ENERGY	8 ECONOMIC GROWTH	9 HOUSTRY, INNOVATION AND INFRASTRUCTURE	10 REDUCED INEQUALITIES	Women's Empowerment 2. Zero Hunger 5. Gender Equality	Sarguja & Tamnar	 Various projects undertaken by Gauri Self help groups for collection and marketing of Non-Timber Forest Produce 		
ABLE CITIES MUNITIES		THE GLOBA		12 RESPONSIBLE CONSUMPTION AND PRODUCTION	8. Decent Work & Economic Growth Ecology 7. Affordable and Clean Energy 13. Climate Action	Mundra	 Conservation of mangroves in coordination with GUIDE 		
E	14 LIFE BELOW WATER	15 LIFE ON LAND	16 PEACE AND JUSTICE STRONG INSTITUTIONS	17 PARTNERSHIPS FOR THE GOALS	14. Life Below Water 15. Life on Land				
	×			*	Local & Rural infra Development 9. Industry, Innovation & Infra Struct 11. Sustainable Cities & Communities		 Organic Farming and Integrated Multi purpose business model 		
					Water Secure Nation 6. Clean Water and Sanitation	Multiple Locations	Deepening of ponds and tanks, Rooftop Rainwater Harvesting, Recharging Bore wells		

Social philosophy drives initiatives that are aligned with UN Sustainable Development Goals

1 NO POVERTY

....

6 CLEAN WATER AND SANITATION

۵

11 SUSTAINABLE CITIES AND COMMUNITIES

13 CLIMATE ACTION

adani

AEL : Strong Governance Framework

adani

Key Governance Areas	Key Highlights
Board Independence &	✓ More than 50% Independent Directors
Diversity	✓ 12.5% Women Directors
Corporate	 ✓ Corporate Responsibility Committee in place with 100% Independent Directors to provide assurance on ESG aspects
Responsibility, CSR & Nomination & Remuneration	 Corporate Social Responsibility Committee in place with 75% Independent Directors
Remoneration	 Nomination and Remuneration Committee with 100% Independent Directors
Audit Oversight	 Audit Committee consisting of 100% Independent Directors (100% non- promoter/ non-executive)
	✓ Statutory Auditors : M/s. Shah Dhandharia & Co. LLP
	 Risk Management Committee in place with 50% Independent Directors
	 Sub-Committees of Risk Management Committee with 66% independent directors:
Risk Management	 Mergers & Acquisitions Committee
	 Legal, Regulatory & Tax Committee Commodity Price Risk Committee
	 Reputation Risk Committee
	 Detailed Policy in place for Related Party Transactions (RPT) to ensure all RPTs are on 'arm's length' basis
Related Party Transactions	 All RPTs are reviewed by the Audit Committee and are duly disclosed in the annual report
	 All RPTs beyond statutory thresholds require shareholder approval by way of ordinary resolution.
Stakeholders Relationship	 Stakeholders Relationship Committee in place with 50% Independent Directors
Anti Corruption and Anti	 Anti Corruption and Anti Bribery policy in place with Zero tolerance of Bribery and Corruption.
Bribery & Code of Conduct	✓ Code Of Conduct For Board Of Directors And Senior Management in place.
	✓ Insider Trading Code in Place



Roles & Responsibilities of AEL Corp ESG Function

- ✓ Defining and setting ESG priorities for AEL.
- ✓ Development of ESG related policies, and procedures
- ✓ Support AEL BUs for developing transition plan to become operational net zero
- ✓ Capacity Building on ESG for businesses including training
- ✓ Submit response to key ESG rating agencies such as DJSI and CDP and develop ESG & BRSR Report.
- ✓ ESG target setting and monitoring performance

Roles & Responsibilities of BU ESG Team

- ✓ Create business-level ESG strategy, implementation and monitoring plan.
- \checkmark Develop decarbonization strategy with an objective to become a Net Zero business
- \checkmark $\,$ Manage ESG related compliance obligations.
- ✓ Business specific ESG disclosures