

Content

O1 Group Profile

O2 Company Profile

Business Outline – Incubating Businesses

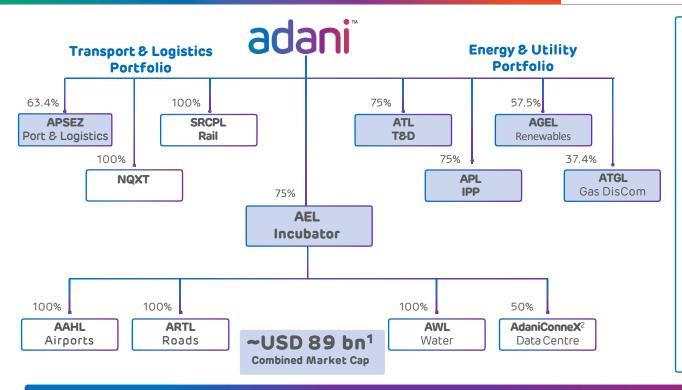
Business Outline – Established Businesses

Operational and Financial Highlights

6 Appendix

Group Profile

Adani Group: A world class infrastructure & utility portfolio



Adani

- Marked shift from B2B to B2C businesses –
 - ATGL Gas distribution network to serve key geographies across India
- AEML Electricity distribution network that powers the financial capital of India
- Adani Airports To operate, manage and develop eight airports in the country
- · Locked in Growth 2020 -
 - Transport & Logistics -Airports and Roads
 - Energy & Utility –
 Water and Data Centre

Opportunity identification, development and beneficiation is intrinsic to diversification and growth of the group.

APSEZ – Adani Ports and SEZ SRCPL – Sarguja Rail Corridor Pvt Ltd AAHL – Adani Airports Holdings Ltd NQXT – North Queensland Export Terminal AEML – Adani Electricity Mumbai Ltd ATL / APL / AGEL / ATGL - Adani Transmission / Power / Green Energy / Total Gas Ltd ARTL - Adani Road Transport Ltd

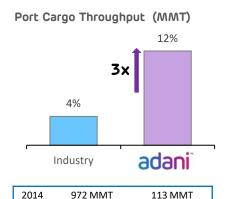
AWL – Adani Water Ltd

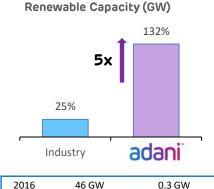
T&D – Transmission and Distribution IPP – Independent Power Producer



Adani Group: Decades long track record of industry best growth rates across sectors

20 GW⁶





140 GW9


	3x	20%	
7%			
Industry		adan	i

Transmission Network (ckm)

	CGD, (G	As cove	erea)	
		•	45%	
	30%	1.5x		
	Industry	,	adani	TNA.
2015	62 G	Δς	6 GAs	

CCD7 (CAs8 severed)

2016	320,000 ckm	6,950 ckm
2021	441,821 ckm	18,801 ckm





Peers alobally

EBITDA margin: 70%1,2

Next best peer margin: 55%

1,246 MMT

247 MMT

2021







Among the best in industry

Transformative model driving scale, growth and free cashflow



2021

Adani Group: Repeatable, robust & proven transformative model of investment

Phase

Development



Operations



Post Operations

Capital Mgmt

Activity

Origination

- Analysis & market intelligence
- · Viability analysis
- Strategic value

Site Development

- Site acquisition
- Concessions & regulatory agreements
- Investment case development

Construction

- Engineering & design
- Sourcing & quality levels
- Equity & debt funding at project

Operation

- Life cvcle O&M planning
- · Asset Management plan
- · Redesigning the capital **structure** of the asset
- Operational phase funding consistent with asset life

Performance

India's Largest Commercial Port (at Mundra)



Highest Margin amona Peers

Longest Private HVDC Line in Asia (Mundra - Mohindergarh)



Highest line availability

648 MW Ultra Mega Solar Power Plant (at Kamuthi, TamilNadu)



Constructed and Commissioned in nine months



(ENOC)

Energy Network

Operation Center

Centralized continuous monitoring of plants across India on a single cloud based platform



Revolving project finance facility of \$1.35Bn at AGEL - fully funded project pipeline

First ever GMTN1 of USD 2Bn by an energy utility player in India - an SLB² in line with COP26 goals - at AEML

Issuance of 20 & 10 year dual tranche bond of USD 750 mn - APSEZ the only infrastructure company to do so

Debt structure moving from PSU's banks to Bonds













March 2021



Company Profile

AEL: A Successful Incubator

Value Creation

Successful Incubator

- Created five infrastructure unicorn since inception
- Demerged ATGL and AGEL in last three years.

Value to Shareholders

- Delivered returns at 32% CAGR since listing in 1994
- Unlocked value at CAGR of 123% in last four years

Capital Management

- Robust Leverage Profile with Debt to equity ratio of 0.8x as on March 21
- External Debt to EBIDTA ratio of 3.6x as on March 21

Operations

Natural Resources

- IRM continues to maintain leadership position in India
- 50%+ market share in Mining Services space

Solar Mfg

 India's largest manufacturing facility of 1.5 GW capacity for producing solar cells and modules

Adani Wilmar

 In food business, maintained its leadership position with its "Fortune" brand and continues to lead the refined edible oil market with more than 20% market share.

Development

Developing Businesses

- Order book of construction of 450+ Km of roads
- Formed a joint venture "AdaniConneX" with EdgeConnex to develop and operate data centers throughout India

Established Businesses

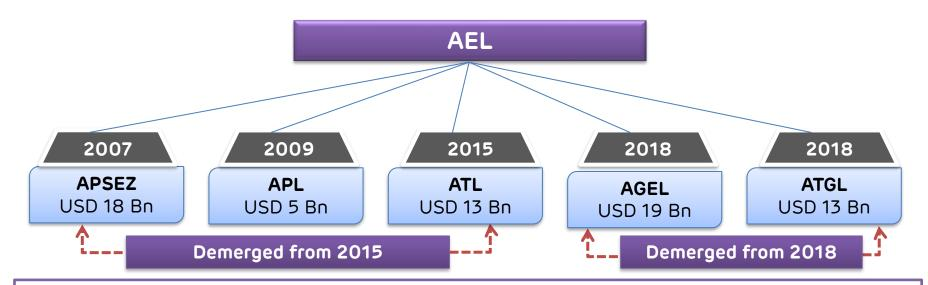
- Planning to scale up Solar Mfg. capacity to 3+ GW
- Mining portfolio of 125+ MMT
- End-to-end logistics capabilities

Entry in B2C

- Portfolio of 8 Airports out of which took over Ahmedabad, Lucknow and Mangaluru Airports
- Took over control of MIAL and NMIAL on 13th July, 2021
- Serving ~ 20% of total passenger base



AEL: Incubation story so far > > Creating infrastructure unicorns

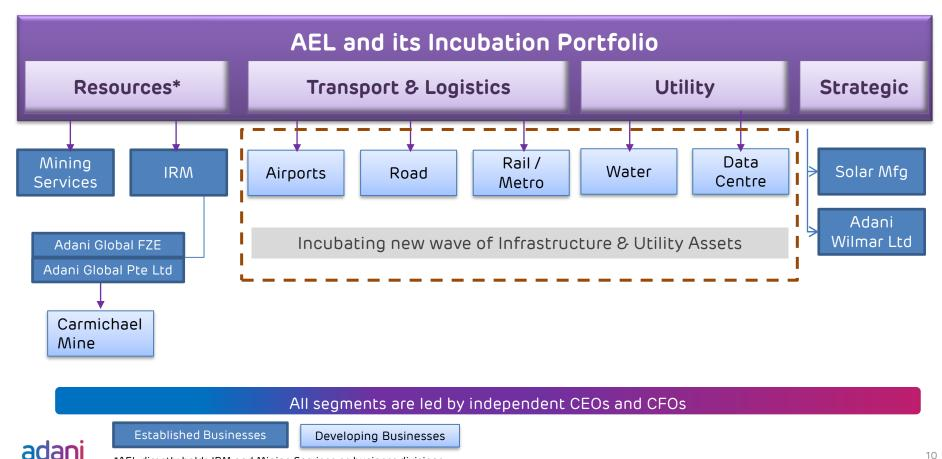


- A successful incubator since 1994
- Created five infrastructure unicorns and the process continues...
- Successfully converting infrastructure startups into thriving businesses
- Providing shareholders multifold returns and direct exposure
- Providing strong cash flow support to the startups during its initial capex cycle



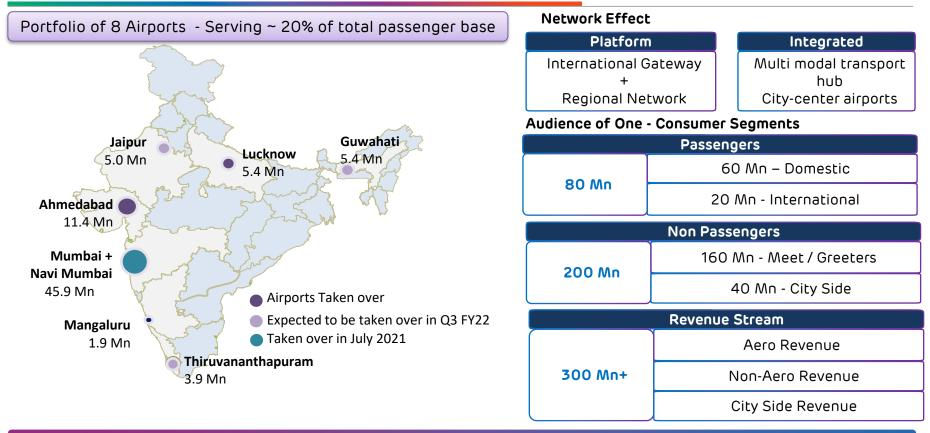
AEL: Tried & tested model poised for growth

*AEL directly holds IRM and Mining Services as business divisions



Business Outline - Incubating Businesses

AEL: Airport segment



Adani Airports to dominate the Airports space with 300 m + consumer base leveraging network effect and consumer mindset.



AEL: Adani Airports Strategy



GUW TRI JAI IXE

Airside Strategy

Route Development

Network Strength

 Leveraging Network Synergies

Slot Planning

 Optimizing slot planning to provide efficient services

Airline Strategy

Airline Partnerships

- Long term partnerships
- Creating a market pull mechanism

Operational efficiencies

- Minimizing turnaround time for airlines
- Ensuring highest safety

Landside Strategy

Terminal Development

Passenger flow

- Urban Turbine Design
- Efficient processes

Terminal Plaza

- Integration of soft services like self check in etc.
- Commercial offering

Retail Strategy

Optimal Mix

- Optimal Rental / Retail Mix
- Creative Advertising

Must Visit Destination

 Iconic Installations like concept stores, global and local cuisine



LKO

AEL: Adani Airports – Operational Update Q1 FY22 (For four Operational Airports)

3.5 Mn Passengers handled

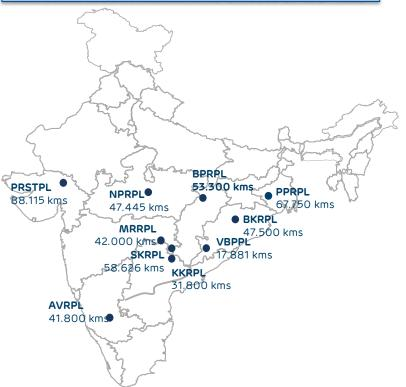
44,614 Air Traffic Movements

1,62,858 MT of Cargo handled

- Passenger and Aircraft movements impacted due to lower airline movements on account of restricted air travel
- Passengers and Aircraft movements expected to rise due to increase in vaccination drive and phased unlocking

AEL: Roads Segment

Portfolio of 10 projects with construction / maintenance of roads of 450+ Kms



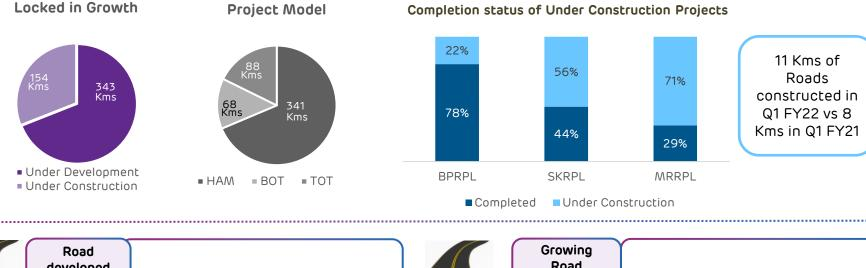
Our Strategic Focus

- Long term cash yielding assets with concession period of 15 to 20 years
- Target Large EPC Projects with substantial technical complexity and with huge growth potential (Complex tunnels projects, integrated development, etc.)

- Balanced portfolio with a mix of BOT & TOT
 - 60% and HAM 40% in the next 3-5 years



AEL: Roads - Large, Geographically Diversified Portfolio





Road developed by Adani group

Completed & Operational 605 lane km



Growing Road Company in India

Implementing 2,331 lane km



Organic & Inorganic growth

Bidding for Upcoming tenders & Scouting to acquire valuable road assets



Project
Costs &
concession
period

Project Costs INR 144 BnConcession period 15 to 20 years

ARTL has charted a growth journey targeted to be 12,000 lkm by 2026

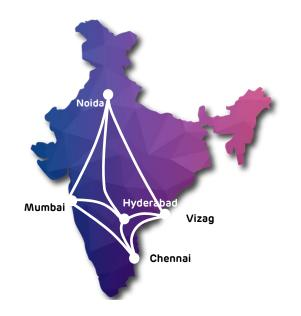


AEL: Data Center

Empowering Digital India with a Platform of Hyperscale to Hyperlocal Data Center (DC) Solutions with Strong Partnership



Goal is to have a 1GW Data Center Platform in a Decade That Empowers a Digital India



Focused on developing and operating new data centers in multiple markets inside India

Mumbai Highly scalable facility with OPGW

fiber connectivity to major internet exchange points. Carrier hotel with

100+ major ISPs

Chennai DC with a robust terrestrial fiber

connectivity from major Telcos and surrounded by strong IT and DC

ecosystem

Hyderabad Advantageous location offering

robust IT connectivity and scalability

Noida Strategically located facility with

proximity to IT and DC ecosystem

Vizag Large scale DC Campus with

potential for submarine connectivity

Unique Capabilities that enable rapid deployment



Robust Financials



Resilient & Scalable Supply Chain



Strategic Execution Partners



Modular Construction



Strong Local Regulatory Experience



Business Outline – Established Businesses

AEL: Established Business snapshot

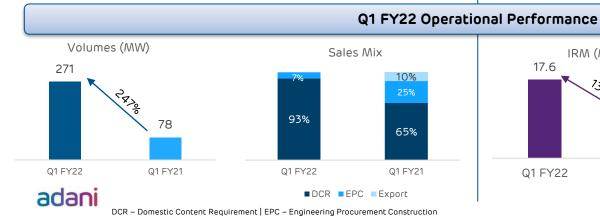
Solar Manufacturing



State of art facility of **1.5 GW** premium Solar cell and modules manufacturing facility located in India's largest electronic manufacturing cluster

Natural Resources

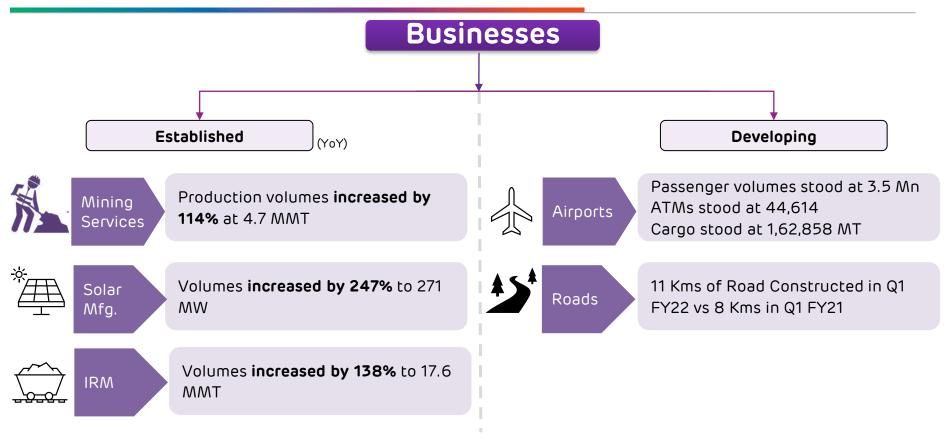
- ➤ 100% Contracted Capacity in Mining Services
- Total Mining portfolio of 125+ MMT; Operational mines having peak capacity of 46 MMT
- Leadership with 50% market share in Mining Services
- IRM business continues to maintain leadership position as the number one player in India.



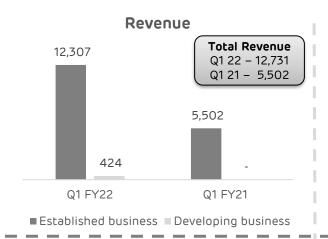


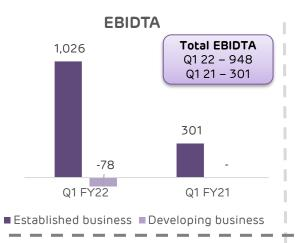
Operational and Financial Highlights

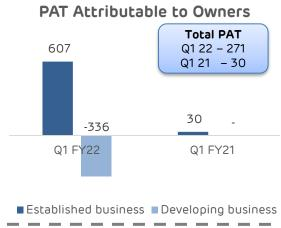
AEL: Summary on Operational Updates - Q1 FY22











- ✓ Revenue up by 131% mainly due to rise in volumes in established businesses
- ✓ Rise in EBIDTA by 215% mainly due to I higher revenues in all the segments and better margins in IRM
- ✓ Rise in PAT due to higher EBIDTA



Solar Mfg.



Increase in revenue due to improved volumes by 247%

126 1045% 11 Q1 FY22 Q1 FY21

Increase in EBIDTA due to increase in volumes

Mining Services



Revenue increased due to rise in dispatch quantity by 84%

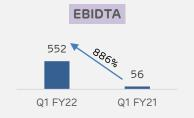


EBIDTA increased due to higher dispatch quantity

IRM



Revenue increased due to rise in volumes by 138% and higher CERC index by 97%

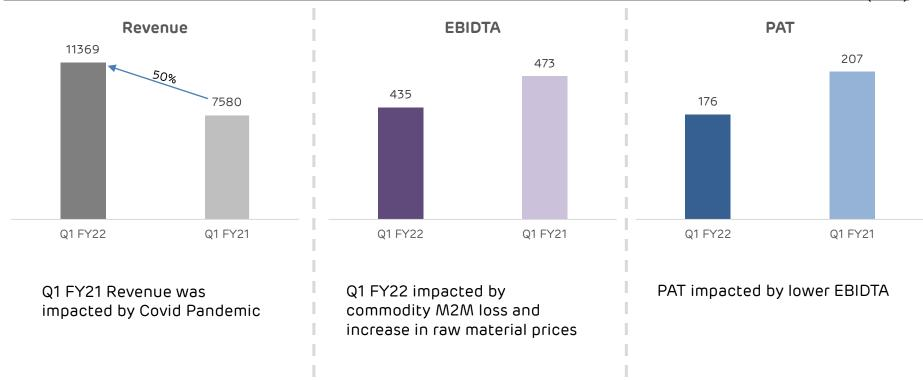


EBIDTA increased by 9 times owing to higher revenue and CERC index

Airports

- Entered in Airports segment in Q3 FY21
- Revenue for Q1 FY22 stood at Rs. 107 Cr and EBIDTA stood at Rs. (11) Crore

(Rs Cr)



Fortune brand continues to dominate the domestic retail consumer pack market with 20% market share



Appendix

AEL: Developing Business - Adani Airports

Operational Details

Airports	Passenge	rs (In Mn)	ATM (Nos)		Cargo (MT)	
	Q1 FY22	Q4 FY21	Q1 FY22	Q4 FY21	Q1 FY22	Q4 FY21
Ahmedabad	0.7	1.6	8,386	16,897	5,760	4,850
Lucknow	0.5	1.0	5,187	8,605	2,971	3,566
Mangaluru	0.1	0.3	1,694	3,206		
Mumbai	2.2	5.1	29,347	49,166	1,54,127	1,55,842
Total	3.5	8.0	44,614	77,874	1,62,858	1,64,258

AEL: Developing Business - Roads and Water project updates

Туре	Project Name	Project Model	Length / Capacity	State	Concession Period (in Years) (Const + O&M)	Project Status
	Bilaspur Pathrapali	НАМ	53.3 Kms	Chattisgarh	2 + 15	78% completed
	Suryapet Khammam	НАМ	58.6 Kms	Telangana	2.5 + 15	44% completed
	Mancherial Repallewada	НАМ	42.0 Kms	Telangana	2 + 15	29% completed
	Vijaywada Bypass	НАМ	17.9 Kms	Andhra Pradesh	2.5 + 15	
Roads	Nanasa Pidgaon	НАМ	47.5 Kms	Madhya Pradesh	2 + 15	
KOBUS	Azhiyur Vengalam	НАМ	41.8 Kms	Kerala	2.5 + 15	
	Badakumari to Karki	НАМ	47.5 Kms	Odisha	2 + 15	Concession agreement signed
	Panagarh Palsit	вот	67.8 Kms	West Bengal	2.5 + 18	
	PRS Tolls	ТОТ	88.2 Kms	Gujarat	0 + 20	
	Kodad Khammam Road	HAM	31.8 Kms	Telangana	2 + 15	
Water	Prayagraj	НАМ	72 MLD	Uttar Pradesh	2 + 15	73% completed
İ	Bhagalpur	HAM	45 MLD	Uttar Pradesh	2 + 15	LOA Received

Notes:

- > Roads: Concession agreements with National Highway Authority of India under Model as mentioned
- > Water: 1) Prayagraj project is with Uttar Pradesh Jal Nigam under aegis of National Mission for Clean Ganga.
 - 2) Bhagalpur project is awarded by Bihar Urban Infrastructure Development Corporation



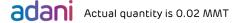
27

AEL: Established Business - Mining Services

Quantitative Details

Quantities in MMT

Mine	Q1 F	Y22	Q1 FY21		
	ROM	Dispatch	ROM	Dispatch	
Parsa Kente	3.1	3.1	2.0	2.2	
GP III	0.4	0.5	0.2	0.3	
Talabira II and III	0.5	0.5	0.0*	0.0*	
Kurmitar	0.7	0.5			
Total	4.7	4.6	2.2	2.5	



AEL: Established Business - Mining Services updates

Type of Project	Mine	Capacity	State	Customer (Owner)	Project Status	
	Parsa East Kente Basen	15 MMT	Chattisgarh	RRVUNL		
	Gare Pelma III	5 MMT	Chattisgarh	CSPGCL	Operational	
	Talabira II & III	20 MMT	Odisha	NLCIL		
	Parsa	5 MMT	Chattisgarh	RRVUNL		
Coal Mining	Gidhmuri Pituria	6 MMT	Chattisgarh	CSPGCL	Under Development	
	Suliyari	5 MMT	Madhya Pradesh	APMDC		
	Kente Extension	7 MMT	Chattisgarh	RRUVNL		
	Gare Pelma I	15 MMT	Chattisgarh	GSECL	LOA Received	
	Gare Pelma II	23 MMT	Chattisgarh	MAHAGENCO	Under Development	
Ison Oso Mining	Bailadila Deposit 13	10 MMT	Chattisgarh	NCL	Under Development	
Iron Ore Mining	Kurmitar	6 MMT	Odisha	OMC	Operational	
Commercial	Gondulpara	4 MMT	Jharkhand	AEL	CPDDA* signed	
Coal Mining	Dhirauli	5 MMT	Madhya Pradesh	AEL	CBDPA* signed	

^{*} Coal Block Development and Production Agreement (CBDPA) signed on 11th January, 2021



GSECL – Gujarat State Electricity Corp. MAHAGENCO – Maharashtra State Power Gen Co. OMC – Odisha Mining Corporation Ltd RRVUNL – Rajasthan Rajya Vidyut Utpadan Nigam Ltd CGPGCL – Chattisgarh State Power Gen Co. NLCIL – Neyveli Lignite Coal India Ltd APMDC – Andhra Pradesh Mineral Dev. Corp. MCL – Mahanadi Coalfields Ltd

ESG → Key Focus Areas

Sr No.	Mining Services	Solar Mfg
1	Efficient use of water and energy	Conservation of Natural Resources
2	Reduction of emission levels	Waste Management
3	Zero tolerance for fatalities at sites	Safety
4	Faster reclamation of de-coaled areas	

AEL: ESG performance (March-21) - Mining Services



12 % ↓* **Energy Intensity** 5624 GJ/MMT



Emission Intensity 0.20 tCO2/MT



2.5 % ↓*
Water Intensity
187 Litres / MT



99%
Waste Managed through
5R
Waste Management



6.48 Lakh
Trees Planted
Terrestrial
Plantation



3797 Ha - C Afforestation 261 Ha - Reclamation CA Land & Excavation Area

Mining Certification

ISO 2600:2010, ISO 31000: 2009, ISO 9001:2015, ISO 14001:2015, OHSAS-18001:2007

Focus Areas

- Efficient use of water and energy
- Reduction of emission levels
- Zero tolerance for fatalities at mine sites
- Faster reclamation of de-coaled areas



AEL: ESG performance as on March 21 - Solar Mfg

Natural Resource Conservation

- Rooftop Solar plants helped to substitute ~5% of Power requirement
- Energy Conservation initiatives helped to achieve 18% reduction in Specific Power Consumption vs FY 20 (KwH/MW)
- 21% reduction in Specific Consumption (KL/MW) of RO Water vs FY 20 due to 28% reduction in DI water consumption (KL/MW)
- 19,656 plantations cultivated despite low fertility soil and semi arid conditions.
- Sewage Treatment Plant operations restored in Aug-2020 & all parameters of discharge water are now meeting GPCB norms

Waste to Wealth Generation

- Installed Bio-gas plant for treatment of 100% food waste and generation of cooking gas
- Conceptualised in-house wood recycling plant for recycling of pallets (14,042 pallets recycled ~456MT of wood saved till FY21)

Safety

- Nil LTI (Lost Time Injuries) for consecutive three years
- Consistent Improvement in EHS parameters
- 75 improvements in process flow related to Fire, Chemical Slippage, Gas Control & other High Risk activities

Certification

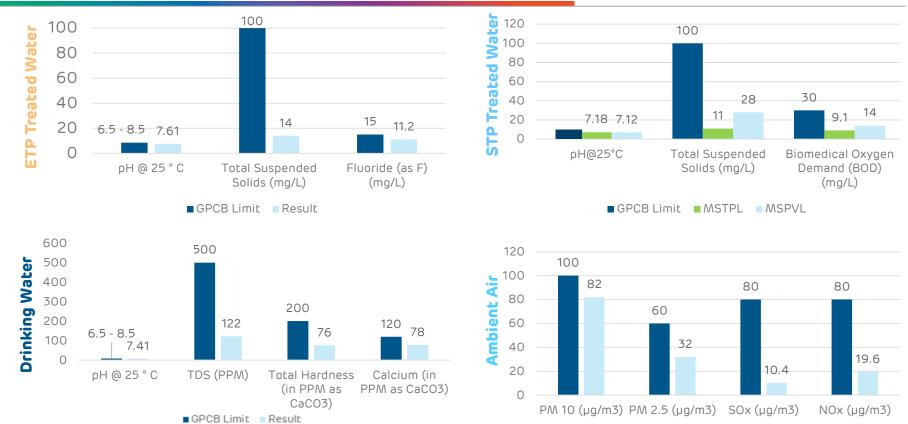
IEC 61215, IEC 61730, UL61730, IEC 62716, IEC 61701, BIS/IS 14286, IEC 62804, IEC 62759, IEC 60068, MCS, PVEL-PQP, Black & Veatch

Focus Areas

- · Conservation of Natural Resources
- Waste Management
- Safety



AEL: Delivering Best in Class Environmental Compliances in Solar Mfg(Mar-2021)



■ GPCB Limit Result

AEL: Social philosophy - Showcasing social initiatives at Parsa site

Achieving UN-Sustainability Development Goals...

UN-Sustainable Development Goal	Adani Foundation Project
No Poverty	Project Unnayan, Project Annapurna, Project Gokuldham
Zero Hunger	Project Unnayan, Project Annapurna, Project Gokuldham
Good Health & Well-being	Project Swasth Gram, Project Sanitary Pad, Jeewan Amrut
Quality Education	Adani Vidya Mandir & Adani Skill Development Center (ASDC)
Gender Equality	Co-education in Adani Vidya Mandir & ASDC, Mahila Udyami Bahuddeshiy Sahakari Samiti (MUBSS) & Self-Help Group (SHG)
Clean Water & Sanitization	Project Jeewan Amrut, Project Sanitory Pad, Phenyl Mfg
Affordable & Clean Energy	Usage of Solar Energy
Decent Work & Economic Growth	Project Unnayan, MUBSS & SHGs, ASDC, Project Gokuldham
Industry, innovation & infrastructure	Integrated Multi purpose Business Model - Project Unnayan, Project Annapurna, Project Gokuldham, ASDC
Reduced Inequalities	Project Unnayan & MUBSS
Sustainable Cities & Communities Responsible Consumption & Production	Organic Farming, Integrated Multi purpose Business Model Systematic Rice Intensification Technology (SRIT), Organic Farming Solar Energy usage
Climate Action	Project Clean Village Green Village, Organic Farming, Vermi Compost, SRIT
Life below Water	Natural recycling of water through series of ponds
Life on Land	Organic Farming, Grazing Land, SRIT
Peace, Justice & Strong Institutions	MUBSS & SHGs
Partnerships for Goals	Co-existence of Society, Business & Government

... through our initiatives with Adani Foundation

Project Annapurna : Organic Farming

- > Objective : Increasing average income of farmers
- Activities: Providing training and distribution of organic manure and seeds are done
- Impact: 200 acres of land brought under organic farming thus making Parsa into a modern organic village

Project Unnayan : Women Empowerment

- Objective : Economic development with social transformation
- Activities: Sanitary Pad making, clothes stitching, vermi compost making, Clean drinking water facility
- Impact: 250 women of 14 villages earning average income Rs. 5000 per month

Project Gokuldham : Animal Husbandary

- > Objective : To increase animal husbandary in 14 villages
- Activities: Educating and training villagers for animal husbandary & enabling their economic development through sale of milk
- Impact: 110 litre milk being produced per day (from 10 litre earlier); to increase to 200 litre

Adani Vidya Mandir & Adani Skill Development Center

- > Objective : Socio economic development through education
- Activities: Teaching in school & providing training for mining equipments, electrification, tools etc
- Impact: Increase in average students results and decrease in school drop-out ration. Improving skill sets of youth leading to reduction in unemployment

Reaching 14 villages...
Enriching 9000+ lives at Parsa site



AEL: Governance Philosophy

Ethics & Integrity Risk Assessment Risk Mitigation Strategic Partnerships

- Independent Board 50% of the Board comprises of Independent Directors
 - Audit Committee headed by Independent Director
- Establishment of Corporate Responsibility Committee of the board to provide assurance for all ESG commitments
- IT enabled compliance management
- Policy driven and transparent risk management framework e.g. RPT policy. All board level policies are available on company website.
- Regular performance review of Non-Independent Directors and Board as a whole
- Robust internal audit framework
- KMP's remuneration linked to sustainability with focus on safety.
- Greening of Supply chain by integration of ESG aspects in vendor selection, assessment and development.
- Zero tolerance to Bribery & Corruption
- Strategic partnership enhances accountability besides bringing in global best practices



Disclaimer

Certain statements made in this presentation may not be based on historical information or facts and may be "forward-looking statements," including those relating to general business plans and strategy of Adani Enterprises Limited ("AEL"), the future outlook and growth prospects, and future developments of the business and the competitive and regulatory environment, and statements which contain words or phrases such as 'will', 'expected to', etc., or similar expressions or variations of such expressions. Actual results may differ materially from these forward-looking statements due to a number of factors, including future changes or developments in their business, their competitive environment, their ability to implement their strategies and initiatives and respond to technological changes and political, economic, regulatory and social conditions in India. This presentation does not constitute a prospectus, offering circular or offering memorandum or an offer, or a solicitation of any offer, to purchase or sell, any shares and should not be considered as a recommendation that any investor should subscribe for or purchase any of AEL's shares. Neither this presentation nor any other documentation or information (or any part thereof) delivered or supplied under or in relation to the shares shall be deemed to constitute an offer of or an invitation by or on behalf of AEL.

AEL, as such, makes no representation or warranty, express or implied, as to, and does not accept any responsibility or liability with respect to, the fairness, accuracy, completeness or correctness of any information or opinions contained herein. The information contained in this presentation, unless otherwise specified is only current as of the date of this presentation. AEL assumes no responsibility to publicly amend, modify or revise any forward-looking statements, on the basis of any subsequent development, information or events, or otherwise. Unless otherwise stated in this document, the information contained herein is based on management information and estimates. The information contained herein is subject to change without notice and past performance is not indicative of future results. AEL may alter, modify or otherwise change in any manner the content of this presentation, without obligation to notify any person of such revision or changes.

No person is authorised to give any information or to make any representation not contained in and not consistent with this presentation and, if given or made, such information or representation must not be relied upon as having been authorised by or on behalf of AEL.

This presentation does not constitute an offer or invitation to purchase or subscribe for any securities in any jurisdiction, including the United States. No part of its should form the basis of or be relied upon in connection with any investment decision or any contract or commitment to purchase or subscribe for any securities. None of our securities may be offered or sold in the United States, without registration under the U.S. Securities Act of 1933, as amended, or pursuant to an exemption from registration therefrom.

Investor Relations Team

MR. D. BALASUBRAMANYAM

Group Head - Investor Relations

✓ d.balasubramanyam@adani.com

+91 79 2555 9332

