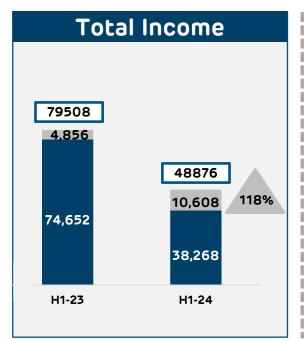


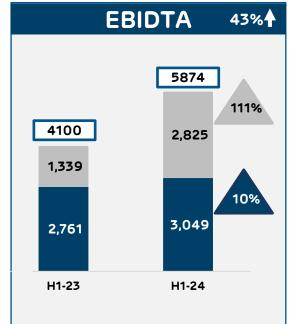
Adani Enterprises Ltd

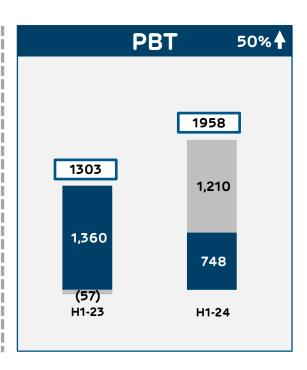
H1 & Q2 FY24
Earnings Presentation



Results at glance







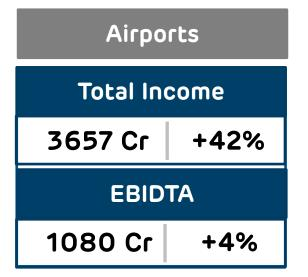
■ Established Businesses ■ Incubating Businesses

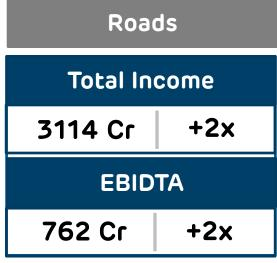
Total Income

3837 Cr +2x

EBIDTA

983 Cr +9x





Emerging Core Infra Businesses contributing to growth journey

← 48% of Total EBIDTA

Content

01

Adani Group Overview

04

Operational Performance

Appendix

02

Company Profile

05

Financial

Highlights

03

Business Highlights

06

ESG Highlights



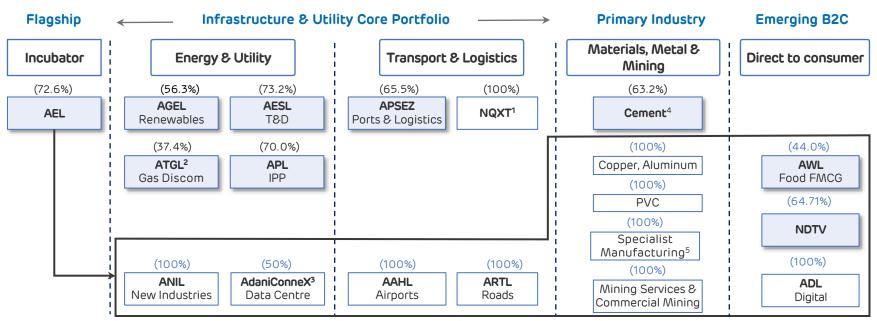


Adani Group Overview

Adani Portfolio: A World class infrastructure & utility portfolio







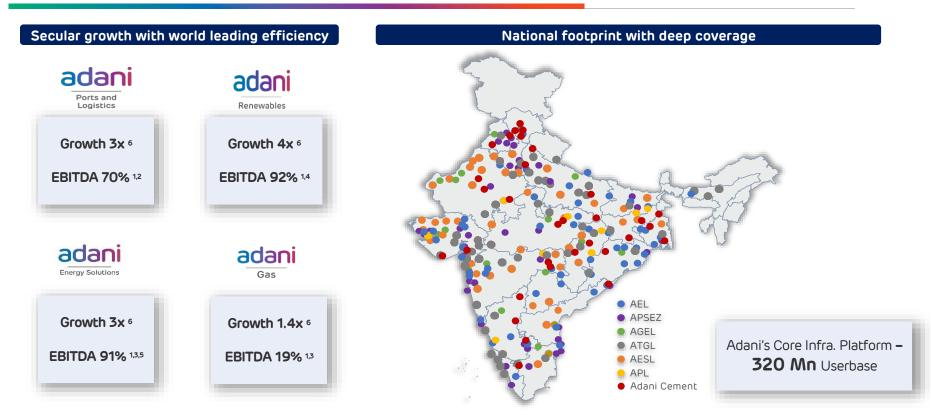
(%): Promoter equity stake in Adani Portfolio companies (%): AEL equity stake in its subsidiaries

A multi-decade story of high growth centered around infrastructure & utility core

1. NQXT: North Queensland Export Terminal | 2. ATGL: Adani Total Gas Ltd, JV with Total Energies | 3. Data center, JV with EdgeConnex, AEL: Adani Enterprises Limited; APSE2: Adani Ports and Special Economic Zone Limited; AEL: Adani Energy Solutions Limited; T8D: Transmission & Distribution; APIL: Adani Power Limited; AGEL: Adani Green Energy Limited; AML: Adani Airport Holdings Limited; ARTL: Adani Roads Transport Limited; ANIL: Adani New Industries Limited; AWL: Adani Wilmar Limited; ADL: Adani Digital Limited; IPP: Independent Power Producer | NDTV: New Delhi Television Ltd | PVC: Polyvinyl Chloride | 4. Cement business includes 63.19% stake in ACC Limited | 5. Includes the manufacturing of Defense and Aerospace Equipment | Promotors holding are as on 30th September, 2023

Adani Portfolio: Decades long track record of industry best growth with national footprint adani





Note: 1. Data for FY23; 2. Margin for indian ports business only, Excludes forex gains/losses; 3. EBITDA = PBT + Depreciation + Net Finance Costs - Other Income; 4. EBITDA Margin represents EBITDA earned from power supply 5. Operating EBITDA margin of transmission business only, does not include distribution business, PBT- Profit before tax, ATGL-Adani Total Gas Limited, AEL: Adani Enterprises Limited, APSEZ: Adani Ports and Special Economic Zone Limited, AESL: Adani Energy Solutions Limited, APL: Adani Power Limited, AGEL: Adani Green Energy Limited I Growth represents the comparison with respective industry segment. 6. Growth pertains to expansion and development aligned with market growth. Growth of respective Adani portfolio company vs. Industry growth is as follows: APSEZ's cargo volume surged from 113 MMT to 339 MMT (13%) between 2014 and 2023, outpacing the industry's growth from 972 MMT to 1433 MMT (4%). AGEL's operational capacity expanded from 0.3 GW to 8.1 GW (60%) between 2016 and 2023, surpassing the industry's growth from 46 GW to 125 GW (15%). AESL's transmission length increased from 6,950 ckm to 19,779 ckm (16%) between 2016 and 2023, surpassing the industry's growth from 3,41,551 ckm to 4.71.341 ckm (5%), ATGL expanded its geographical areas from 6 to 52 (31%) between 2015 and 2023, outperforming the industry's growth from 62 to 293 (21%).

Adani Portfolio: Repeatable, robust & proven transformative model of investment



Phase

Development



Operations



Post Operations

Center of Excellence

Project Management & Assurance Group

AIMSL1

Policy - Strategy - Risk

Activity

Ce

erforman

Origination

Site Development

Construction

Capital Momt

- · Analysis & market intelliaence
- · Viability analysis
- Strategic value
- · Site acquisition
- · Concessions & regulatory agreements
- Investment case development
- Engineering & design
- · Sourcing & quality levels
- Equity & debt funding at project
- Life cycle O&M planning

Operation

- Asset Management plan
- Redesigning capital structure of assets
- · Operational phase funding consistent with asset life

India's Largest Commercial Port (at Mundra)

Highest Margin



Longest Private HVDC Line in Asia (Mundra - Mohindergarh)



2,140 MW Hybrid cluster operationalized in Raiasthan in FY23



World's largest solarwind hybrid cluster





Centralized continuous monitoring of plants across India on a single cloud based platform



- **Duration** Risk Matching
- Forex Currency Risk Management
- Interest Rate Risk management
- Governance & Assurance

(ABEX -Adani Business Excellence)

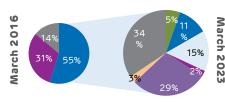


Highest line availability









Note 1 Adani Environmental Resource Management Services Ltd. (additional company is being proposed)

O&M: Operations & Maintenance, HVDC: High voltage, direct current, PSU: Public Sector Undertaking (Public Banks in India), GMTN: Global Medium-Term Notes SLB: Sustainability Linked Bonds, AEML: Adani Electricity Mumbai Ltd., AIMSL: Adani Infra Mqt Services Pvt Ltd, IG: Investment Grade, LC: Letter of Credit, DII: Domestic Institutional Investors, COP26: 2021 United Nations Climate Change Conference: AGEL: Adapt Green Energy Ltd., NBEC: Non-Banking Einagetal Company

 Pvt. Banks
 Bonds
 NBFCs & FISC DII
 Global Int. Banks
 PSU - Capex LC

Company Profile

AEL: A Successful Incubator

Development Operations

Attractive Incubation Record

Strong incubation record

Year 2015 > APSEZ, APL & AESL Year 2018 > AGEL & ATGL

Green Hydrogen Ecosystem

Integrated manufacturing for generating low-cost green hydrogen

Ingots, cells, modules, wind turbines & electrolysers

Business Model

Airports

Strong Consumer Centricity

Roads

HAM, BOT & TOT Model Projects

Global Recognition

Rigorous Testing & Certification backed operations to meet global standards

e.g. Wind manufacturing unit received type certification from WINDGUARD

Direct to Consumers

Multi-model Business Verticles transition from B2B to B2C

e.g. Airports, Digital (Adani Super App) & Food FMCG business

Capacity Enhancement

Scaling size in Top Line & Asset Base

ANIL Ecosystem Module & Cell - 4 GW ANIL Ecosystem largest WTG - 5.2 MW Roads Project @ 5000+ L-Kms

Value to shareholders

Significant value creation for shareholders

- CAGR @ 32.5% over 28 Years
- Market Cap @ USD 120.5 Bn

Efficient Capital Management

Capital management plan

in line with underlying business philosophy

Net Debt /Equity ratio at 0.59x in FY23

ESG Governance

Scored 46/100 in S&P/DJSI

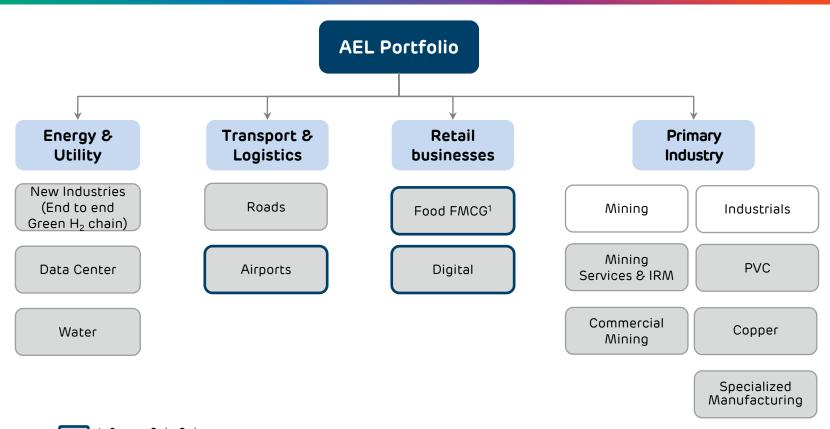
assessment which is significantly better than average industry average score of 21/100



Value

Creation

AEL: Business Portfolio



> Consumer Facing Businesses

Food FMCG business (Adani Wilmar Limited)
 H₂: Hydrogen; IRM: Integrated Resources Management; FMCG: Fast-moving consumer goods; PVC: Poly Vinyl Chloride

Business Highlights

AEL: ANIL Ecosystem Business Highlights



Solar Manufacturing

- MSEL received the Commercial Operation Date certificate from SECI
- Ingot & Wafer Update
 - India's first monocrystalline silicon Ingot pilot plant at Mundra completed
 - Adani produces India's first wafer
- Manufacturing Ecosystem raises trade finance facility of USD 394 mn



Wind Manufacturing



- Commercial Production Started
- Successfully enlistment in the Revised List of Models & Manufacturers by MNRE
- Received certification from Wind Guard which enables to start production for global market
- First time exhibition at RE+ Event (one of the premier clean energy event in USA)

AEL: Adani Airports Holdings Ltd (AAHL - Airports) Highlights



Mumbai Airport

- Became 1st in India & 3rd in world to receive Level 4 customer experience accreditation from Airports Council International (ACI)
- Received the prestigious 'Excellent Energy Efficient Unit' award from CII
- PESC Phase 2 expansion inaugurated and made operational



Ahmedabad Airport

- Inauguration of New Arrival & Departure Immigration block in T2
- Received Gold award under the Facility Category in the Airport Sector



Jaipur Airport

- Domestic Cargo Terminal operationalized at Jaipur Airport
- Received the prestigious silver award at SEEM awards in recognition of the airport's unwavering commitment to energy efficiency & sustainability
- During Q2-24, Two international airlines and Nine international routes connected

AEL - Updates on Incubating Businesses

Energy & Utility

- Adani New Industries Ltd (ANIL) Ecosystem

AdaniConnex Pvt Ltd (ACX - Data Center)

Transport & Logistics – Adani Airports Holdings Ltd (AAHL - Airports)

Adani Road Transport Ltd (ARTL - Roads)

AEL: Energy & Utility – Adani New Industries Ltd (ANIL)

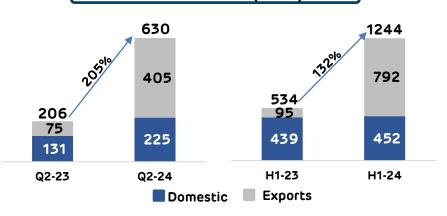
Integrated Manufacturing Solar



Plant	Capacity	Status
Cell & Module (Existing Plant)	2.0 GW	Module line operationalTopCon Cell line COD by Q3-24
Cell & Module (New Plant)	2.0 GW	■ Module & Cell line operational
Ingot & Wafer	2.0 GW	India's First Wafer producedCommissioning of Plant is in progress



Module Sales (in MW)





AEL: Energy & Utility – Adani New Industries Ltd (ANIL)

Integrated Manufacturing Wind





Plant	Capacity	Certification	
India's largest capacity Wind Turbine Generator	5.2 MW	ISO 9001:2015 (Nacelle Plant)IECRE-IEC (for global WTG supply)	

Working Prototype 1 using LM Wind Power blades

- Final Type Certificate received in Sep-23
- Enlisted in RLMM & Commercial operations started

Working Prototype 2 using MWL blades

- Commissioned in Aug-23
- Measurements under way for application in RLMM listing

Nacelle & Hub facility

Commercial production commenced in Aug-23

Exhibition in USA

 Wind manufacturing division has exhibited for the first time at RE+ Event in USA

Global Recognition

 Received certification from Wind Guard which enables to start production for global market

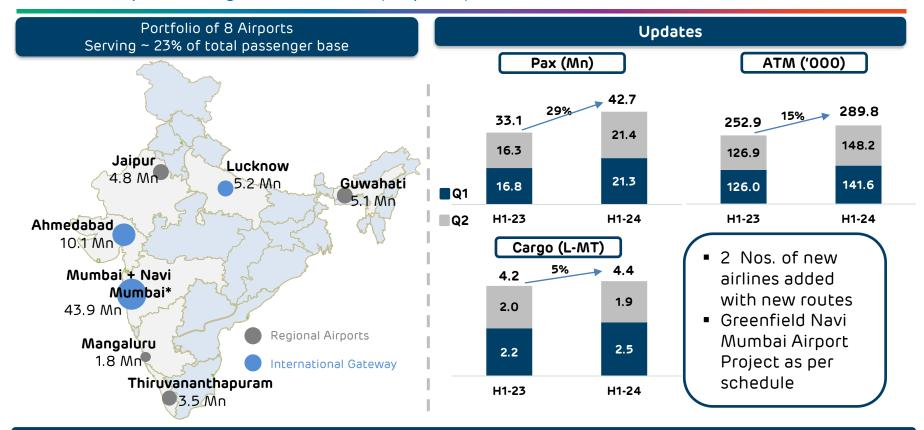


AEL: Energy & Utility – ACX (Data Center)

Empowering Digital India with a Platform of Data Chennai 33 Center Solutions with Strong Partnership Phase I 17 MW Operational & Phase II Under Construction MW Noida 50 Overall completion ~63% MW Hyderabad 1 48 Noida Overall completion ~65% MW Hyderabad 2 Ahmegabad Land Acquisition in process Navi Mumbai Kolkata Additional Land Acquisition in process Construction Mumbai Order Book Phyderabad¹ Facility 111+ MW **USD 213 Mn** Bangalore Chennai DC Chennai Safe Man Hours Safety Training Uptime 10+ Mn 41K+ Hours 100%

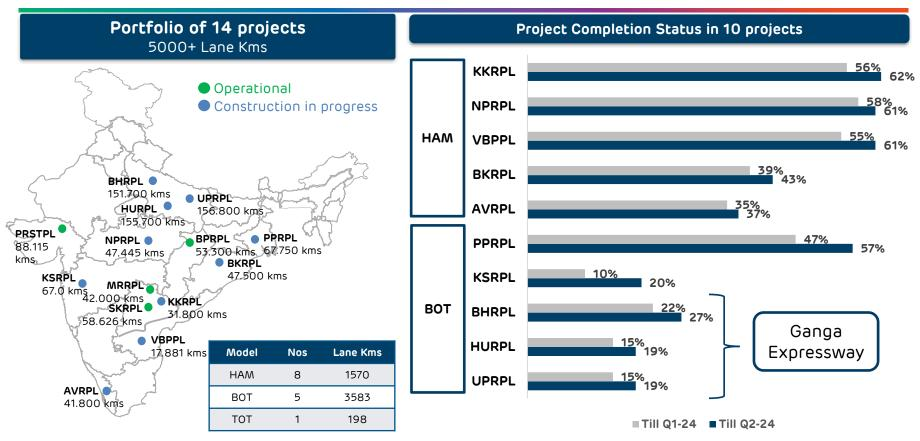


AEL: Transport & Logistics – AAHL (Airports)



Adani Airports to dominate the Airports space with 300 Mn+ consumer base leveraging network effect and consumer mindset

AEL: Transport & Logistics – ARTL (Roads)






BPRPL - Bilaspur Pathrapali Road Pvt Ltd | MRRPL - Mancherial Repallewada Road Pvt Ltd | SKRPL - Suryapet Khammam Road Pvt Ltd | VBPPL - Vijayawada Bypass Project Pvt Ltd | NPRPL - Nanasa Pidgaon Road Pvt Ltd | BKRPL - Badakumari Karki Road Pvt Ltd | KKRPL - Kodda Khammam Road Pvt Ltd | Avrigur Vengalam Road Pvt Ltd | PRSTPL - PRS Tolls Pvt Ltd | PPRPL - Panagarh Palsit Road Pvt Ltd | BHRPL - Budaon Hardoi Road Pvt Ltd | HURPL - Hardoi Unnao Road Pvt Ltd | UPRPL - Unnao Prayagraj Roads Pvt Ltd | KSRPL - Kagal Satara Road Pvt Ltd

AEL - Operational Performance

AEL: Operational Performance – Incubating Businesses



Parameters	Q2-23	Q2-24	% Change
Module Sales	206	630	205%

Parameters	H1-23	H1-24	% Change
Module Sales	534	1244	132% 🛉



Parameters	Q2-23	Q2-24	% Change
Pax movement (Mn)	16.3	21.4	31%
ATM ('000)	126.9	148.2	17%
Cargo (Lacs MT)	2.0	1.9	(5%)

Parameters	H1-23	H1-24	% Change
Pax movement (Mn)	33.1	42.7	29% 🛉
ATM ('000)	252.9	289.8	15%
Cargo (Lacs MT)	4.2	4.4	5% 🛊



F	80	9	ds

Parameters	Q2-23	Q2-24	% Change
Construction of Roads (L-KMs)	86.1	12.5	(85%)#

Parameters	H1-23	H1-24	% Change
Construction of Roads (L-KMs)	209.4	92.3	(56%)#

AEL: Operational Performance – Primary Industries

Mining Services

- 9 Mining service contracts
- 4 operational coal mine service contracts
- 1 operational Iron Ore mine service contract in **Odisha**

Operational	Customer/	Dispatch Q	ty. (MMT)
Service Contracts	Owner	H1-23	H1-24
PEKB	RRVUNL	4.4	4.2
GP III	CSPGCL	1.6	1.7
Talabira	NLCIL	4.9	4.6
Suliyari	APMDC	0.4	1.5
Kurmitar	OMC	0.7	0.6

IRM				
Activity	UoM	H1-23	H1-24	
IRM Volume	MMT	51.9	36.6	
Activity	UoM	Q2-23	Q2-24	
IRM Volume	ммт	25.2	18.8	

Commercial Mining

Carmichael Mine, Australia

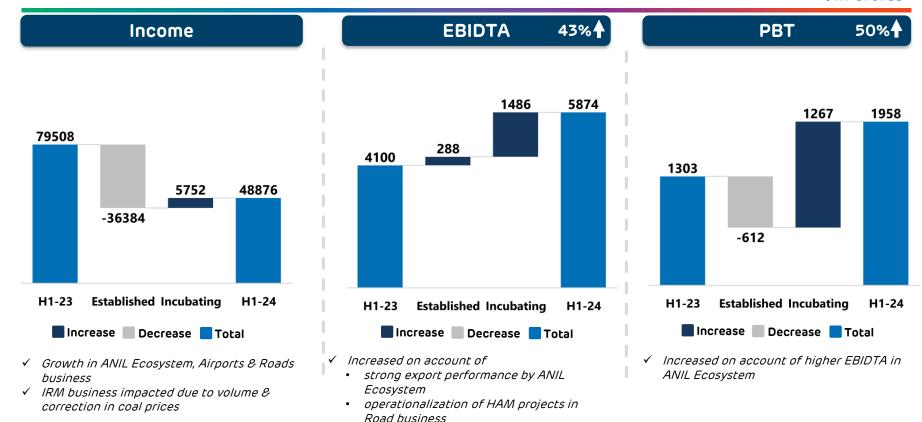
Activity	UoM	H1-23	H1-24	% Change
Coal Produced	MMT	3.2	5.4	68% ♠
Coal Shipped	MMT	3.0	5.1	70%♠

Domestic Commercial Mines

 Total portfolio of 7 Commercial Mine contracts in 5 states which are under development stage

Financial Highlights

AEL: Consolidated Financials Highlights - H1 FY24





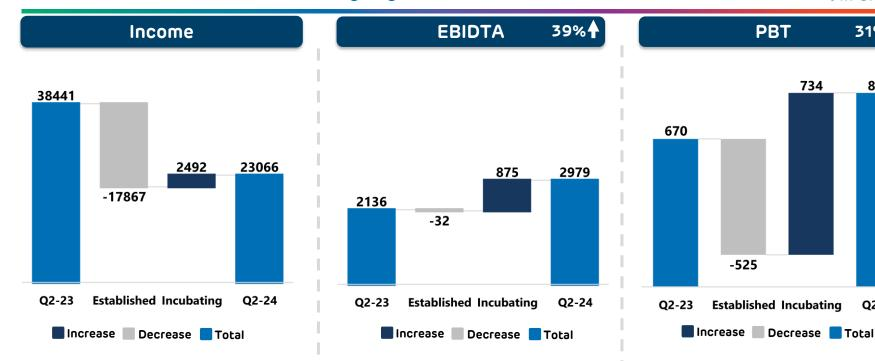
734

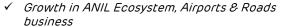
31%

879

Q2-24

AEL: Consolidated Financials Highlights – Q2 FY24





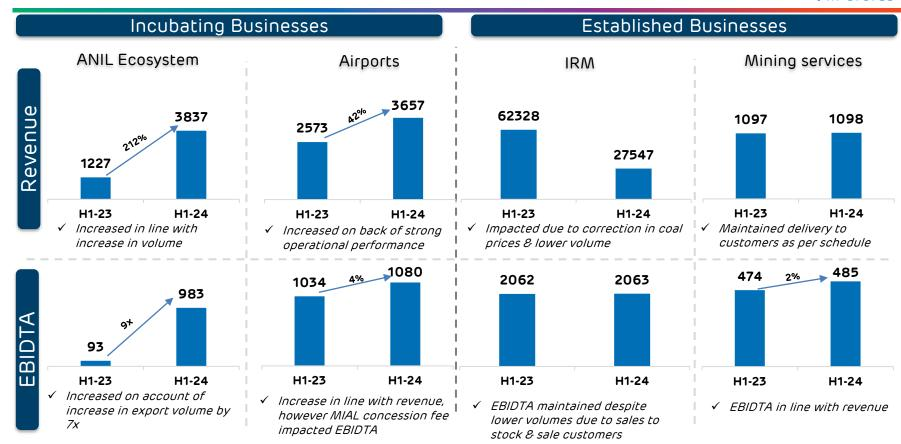
[✓] IRM business impacted due to volume & correction in coal prices



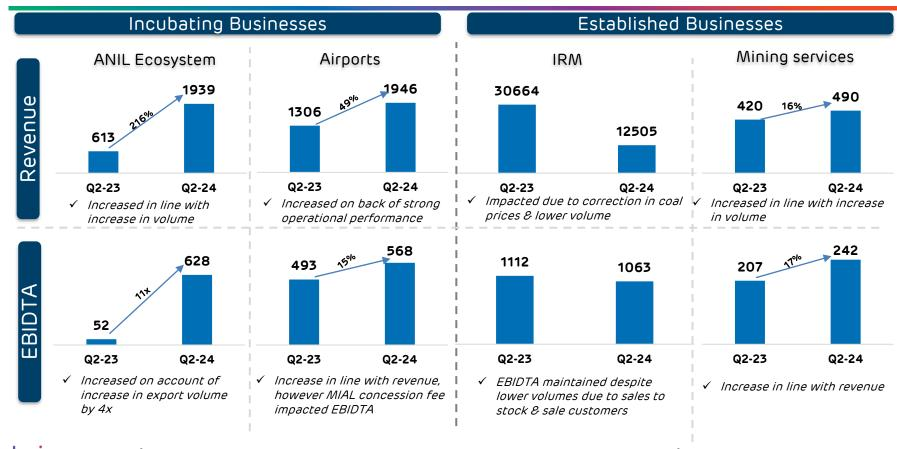
[✓] Increase on account of robust operational performance by ANIL Ecosystem & Roads

[✓] Increase on account of robust operational performance by ANIL Ecosystem & Roads

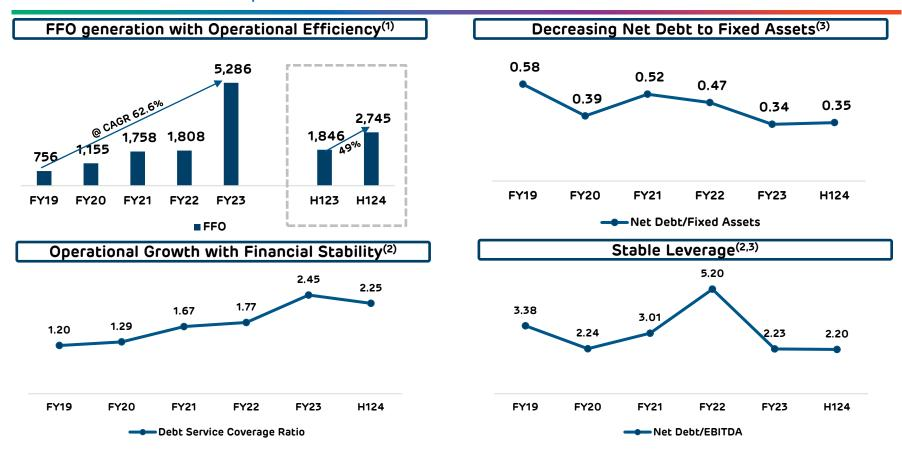
AEL: Segment wise Financials – H1 FY24



AEL: Segment wise Financials – Q2 FY24



AEL: Growth with Discipline



AEL: Debt Details - Consolidated

₹ In Crores

	As at Sep-23				As at March-23			
Segment	Non-Current	Current Debt			Non-Current	Current Debt		
	Debt	Working Capital	Short Term Loan	Total	Debt	Working Capital	Short Term Loan	Total
IRM	179	685	82	946	907	1,556	-	2,464
Mining Services	641	83	150	874	688	72	150	909
Australia Project	8,636	-	-	8,636	9,862	-	156	10,019
Shipping	472	-	-	472	508	-	-	508
Oz Renewable	413	-	-	413	421	-	2	423
Defence	77	255	-	331	101	320	-	421
Copper	1,248	-	162	1,410	156	-	-	156
Corporate & Others	2,388	28	1,503	3,919	1,521	37	256	1,813
Airport	16,441	73	237	16,752	14,461	36	839	15,337
ANIL Ecosystem	2,995	437	-	3,432	1,725	760	-	2,485
Road	4,915	-	-	4,915	3,726	-	59	3,785
Total	38,406	1,561	2,135	42,102	34,076	2,782	1,462	38,320
							Υ	
Gross Debt	38,406	3,6	595	42,102	34,076	4,2	244	38,320
Less : Founder's Debt	9,296	8	32	9,378	10,384	16	50	10,544
Net External Debt	29,110	3,6	514	32,724	23,692	4,0	084	27,776



ESG Highlights

AEL: ESG Performance Highlights

FY 25 Targets	FY 23 Achievements
25% Yearly Reduction in energy intensity ¹	Status Reduction in energy intensity ¹
25% Yearly Reduction in emission intensity ¹	S5% Reduction in emission intensity ¹
Yearly % increase in renewable energy	% Increase in renewable energy
15% Yearly Reducing water consumption intensity	Reducing water consumption intensity
Yearly diversion of waste from going to landfill	Diversion of waste from going to landfill
Yearly safety assessment of plants & offices	Safety assessment of plants & offices
Cumulative afforestation - No. of trees planted	13 lac Trees planted



AEL: ESG – Ratings, Awards and Recognition

ESG Ratings	AEL's Rating
Refinitiv ESG Score	Scored 58/100, indicates good relative ESG performance and above average degree of transparency in reporting material ESG data publicly
DJSI-S&P Global Corporate Sustainability Assessment	Scored 46/100 significantly better than average industry average score of 21/100
CSRHub (Consensus ESG Rating)	Ranking of 59 percentile, with consistent ranking above the industry average
CDP	B (Mgt. Level) for taking coordinated action on climate issues
CRISIL	ESG score of 44/100
Sustainalytics	ESG Risk Rating score of 36.5
MSCI	ESG Rating of 'CCC'

Awards and Recognition

Mumbai Airport becomes 1st in India & 3rd in world to receive the Level 4 customer experience accreditation from ACI

Ahmedabad Airport received Gold award under the Facility Category in the Airport Sector at the SEEM **Awards**

Mumbai Airport received the prestigious 'Excellent **Energy Efficient Unit'** award from the CII at the 24th National Award

Jaipur Airport won 3 awards (Gold, Silver and Bronze) at the 13th Chapter Convention on Quality Concepts under the theme "Nurture Quality Concepts for a better future" organized by QCFI, Jaipur

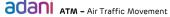
Thank You

Appendix

AEL: Transport & Logistics – AAHL (Airports)

Operational Details

Airports	Passengers (In Mn)		ATM (I	n '000)	Cargo (In Lacs MT)	
	H1-23	H1-24	H1-23	H1-24	H1-23	H1-24
Ahmedabad	4.2	5.7	35.7	42.4	0.3	0.4
Lucknow	2.4	3.2	19.2	22.5	0.0	0.1
Mangaluru	0.9	1.0	7.8	6.8	0.0	0.0
Mumbai	19.4	25.3	136.1	158.4	3.7	3.7
Jaipur	2.1	2.6	19.5	22.3	0.0	0.0
Guwahati	2.4	2.9	22.5	23.2	0.0	0.1
Thiruvananthapuram	1.7	2.1	12.1	14.3	0.0	0.0
Total	33.1	42.7	252.9	289.8	4.2	4.4



AEL: Transport & Logistics – ARTL (Roads)

Project Model	Project SPV / Location	Length (KMs)	Financial Closure	Project Completion Status	Concession Period (in Yrs) (Const. + O&M)
	Bilaspur Pathrapali Road Pvt Ltd (BPRPL) / Chhattisgarh		Secured	Operational	2 + 15
	Suryapet Khammam Road Pvt Ltd (SKRPL) / Telangana	58.6	Secured	Operational	2.5 + 15
	Mancherial Repallewada Road Pvt Ltd (MRRPL) / Telangana	42.0	Secured	Operational	2 + 15
HAM	Vijayawada Bypass Project Pvt Ltd (VBPPL) / Andhra Pradesh	17.9	Secured	61%	2.5 + 15
HAW	Nanasa Pidgaon Road Pvt Ltd (NPRPL) / Madhya Pradesh	47.4	Secured	61%	2 + 15
	Azhiyur Vengalam Road Pvt Ltd (AVRPL) / Kerala	40.8	Secured	37%	2.5 + 15
	Kodad Khammam Road Pvt Ltd (KKRPL) / Telangana	31.8	Secured	62%	2 + 15
	Badakumari Karki Road Pvt Ltd (BKRPL) / Odisha	47.5	Secured	43%	2.5 + 15
ТОТ	PRS Tolls Pvt Ltd / Gujarat	49.5	Secured	Operational	0 + 20
ВОТ	Panagarh Palsit Road Pvt Ltd (PPRPL) / West Bengal	67.8	Secured	57%	2.5 + 18
501	Kagal Satara Road Pvt Ltd (KSRPL) / Maharashtra	65.1	Secured	20%	2 + 18

AEL: Transport & Logistics – ARTL (Roads)

Project Model	Project SPV / Location	Length (KMs)	Financial Closure	Project Completion Status	Concession Period (in Yrs) (Const. + O&M)
	Maharashtra Border Check Post Network Ltd (MBCPNL) / Maharashtra	24 BCPs	Secured	21 BCPs Operation; 2 COD Achieved	1.5 + 23
	Ganga Expressway, Uttar Pradesh	464.2			
ВОТ	BUD Budaun Hardoi Road Pvt Ltd (BHRPL)		Secured	27%	3 + 27
	Hardoi Unnao Road Pvt Ltd (HURPL)		Secured	19%	3 + 27
	Unnao Prayagraj Road Pvt Ltd (UPRPL)	156.8	Secured	19%	3 + 27

AEL: Energy & Utility – Water

Project Model	Project / Location	Capacity	Project Status	Concession Period (In Yrs) (Const. + O&M)
нам	Prayagraj Water Pvt Ltd (PWPL) / Uttar Pradesh	326 MLD	Project Status ~ COD Achieved	2 + 15
HAW	Bhagalpur Waste Water Ltd(BWWL)/ Bihar	45 MLD	Project Status ~ 53%;	2 + 15
EPC	Shakkar Pench Micro Lift Irrigation Project / MP	95000 Ha	Project Status ~ Pre-construction activities under progress	6 + 5

AEL: Primary Industries – Mining Services

Type of Project	Mine	Capacity	State	Customer (Owner)	SPV Name	
	Parsa East Kente Basen	15.0 MMT	Chhattisgarh	RRVUNL	Parsa Kente Collieries Ltd	
	Gare Pelma III	5.0 MMT	Chhattisgarh	CSPGCL	Gare Pelma III Collieries Pvt. Ltd	
	Talabira II & III	20.0 MMT	Odisha	NLCIL	Talabira (Odisha) Mining Pvt Ltd	
Mining Service	Suliyari 5.0 MMT /		Madhya Pradesh	APMDC	Adani Enterprises Ltd	
Contract			Chhattisgarh	RRVUNL	Rajasthan Collieries Ltd	
	Kente Extension	9.0 MMT	Chhattisgarh	RRUVNL	Rajasthan Collieries Ltd	
	Gare Pelma II	23.6 MMT	Chhattisgarh	MAHAGENCO	Gare Pelma II Collieries Pvt. Ltd	
	Pelma	15.0 MMT	Chhattisgarh	SECL	Pelma Collieries Ltd	
Iron Ore Service Contract	Kurmitar	6.0 MMT	Odisha OMC Kurmitar		Kurmitar Iron Ore Mining Pvt Ltd	

AEL: Primary Industries – Mining Services

Operational Details in MMT

Mine State		Customer	Q2-23		Q2-24		H1-23		H1-24	
Mille	Mille State	(Owner)	Р	D	Р	D	Р	D	Р	D
PEKB	Chhattisgarh	RRVUNL	1.8	1.4	2.0	1.7	5.6	4.4	4.8	4.2
Gare Pelma III	Chhattisgarh	CSPGCL	0.9	0.7	1.0	0.9	1.8	1.6	1.4	1.7
Talabira II & III	Odisha	NLCIL	2.4	2.4	2.5	2.5	4.9	4.9	4.6	4.6
Suliyari	Madhya Pradesh	APMDC	0.2	0.2	1.1	0.6	0.4	0.4	2.0	1.5
Kurmitar	Odisha	OMC	0.1	0.1	0.5	0.5	0.7	0.7	0.6	0.6
	Total		5.4	4.8	7.2	6.2	13.5	12.0	13.5	12.6

AEL: Primary Industries – Commercial Mining

Type of Project	Mine	Capacity	State	SPV Name
	Gondulpura	4.0 MMT	Jharkhand	Adani Enterprises Ltd
	Dhirauli	6.5 MMT	Madhya Pradesh	Stratatech Mineral Resources Pvt Ltd
	Bijahan	5.3 MMT	Odisha	Mahanadi Mines and Minerals Pvt Ltd
Commercial Mining Contract	Gondbahera Ujheni East	TBD	Madhya Pradesh	MP Natural Resources Pvt Ltd
	Madheri (Northwest)	TBD	Maharashtra	MH Natural Resources Pvt Ltd
	Purunga	TBD	Chhattisgarh	CG Natural Resources Pvt Ltd
	Gondbahera Ujheni	4.1 MMT	Madhya Pradesh	MP Natural Resources Pvt Ltd



ESG Framework

AEL: ESG backed by Assurance



Vision

To be a world class leader in businesses that enrich lives and contribute to nations in building infrastructure through sustainable value creation.

Our Key ESG Commitments

- No net loss to biodiversity and 100% alignment with IBBI
- Becoming a **net water positive** company
- Become a signatory to UN Global Compact (UNGC)
- Airport and data center businesses to become operational net zero by 2030
- **Creating shared value** for communities through integrated and sustainable development
- Achieve 'zero harm' through institutionalizing systems, controls and standards
 - Other ESG targets and commitments (pg. 14-15)

Guiding principles SDG SBTi

 UNGC
 SDG
 SBTi

 GRI Standard
 BRSR
 DJSI

 TCFD
 IBBI
 CDP

Policy Structure


- Environment Policy
 - Energy and Emission Policy
 - Water Stewardship Policy
 - Biodiversity Policy
- Human Rights

E

- Corporate Social Responsibility Policy
- Occupational Health and Safety Policy
- Board Diversity
 - Anti-corruption and anti-bribery
 - Related Party Transaction Policy

Focus Area

- Climate Action
- Affordable and clean energy
- Clean water and sanitation
- Responsible consumption
- Biodiversity conservation
- No poverty
- Zero hunger
- Good health and well being
- Quality education
- Decent work and economic growth
- Industry, innovation & infrastructure





AEL: Adopted UN Sustainable Development Goals

16 PEACE AND JUSTICE STRONG INSTITUTIONS

17 PARTNERSHIPS FOR THE GOALS

United Nations Sustainable Development Goals 2030



Our Key Social Initiatives mapped to UNSDG

Women's Multiple Education Locations

- 1. No Poverty
- 2. Zero Hunger 4. Quality Education
- Women's Health
- 3. Good Health & Well Being

- · Own schools, digitalization and up gradation of Govt. school to provide cost free education to the needy.
- Project Suposhan undertaken by Adani Wilmar is successfully continuing its operation.
- · Partnered with self help group to educate and provide sanitary pads for safe menstrual hygiene to ensure better health.

Women's **Empowerment**

- 2. Zero Hunger
- 5. Gender Equality
- 8. Decent Work & Economic Growth

Sarquia & Tamnar

Sarquia

· Various projects undertaken by Gauri Self help groups for collection and marketing of Non-Timber Forest Produce

Ecology

- Mundra
- · Conservation of mangroves in coordination with **GUIDE**

- 7. Affordable and Clean Energy
- 13. Climate Action
- 14. Life Below Water
- 15. Life on Land

Local & Rural infra Development

Sarguja

· Organic Farming and Integrated Multi purpose business model

- 9. Industry, Innovation & Infra Structure
- 11. Sustainable Cities & Communities
- Water Secure Nation

- Multiple Locations
- · Deepening of ponds and tanks, Rooftop Rainwater Harvesting, Recharging Bore wells

6. Clean Water and Sanitation

Social philosophy drives initiatives that are aligned with UN Sustainable Development Goals



13 CLIMATE ACTION

14 LIFE BELOW WATER

UNSDG - United Nations Sustainable Development Goals

15 LIFE ON LAND

AEL: Strong Governance Framework

Key Governance Areas	Key Highlights
Board Independence	✓ More than 50% Independent Directors
& Diversity	✓ 11.11% Women Directors
Corporate	✓ Corporate Responsibility Committee in place with 100% Independent Directors to provide assurance on ESG aspects
Responsibility, CSR & Nomination & Remuneration	 ✓ Corporate Social Responsibility Committee in place with 75% Independent Directors ✓ Nomination and Remuneration Committee with 100% Independent Directors
Audit Oversight	Audit Committee consisting of 100% Independent Directors (100% non-promoter/ non-executive)
	Statutory Auditors : M/s. Shah Dhandharia & Co. LLP
	 ✓ Risk Management Committee in place with 50% Independent Directors ✓ Sub-Committees of Risk Management Committee with 66% independent directors:
Risk Management	■ Mergers & Acquisitions Committee
	 Legal, Regulatory & Tax Committee Commodity Price Risk Committee
	 Reputation Risk Committee
	Detailed Policy in place for Related Party Transactions (RPT) to ensure all RPTs are on 'arm's length' basis
Related Party Transactions	✓ All RPTs are reviewed by the Audit Committee and are duly disclosed in the annual report
	✓ All RPTs beyond statutory thresholds require shareholder approval by way of ordinary resolution.
Stakeholders Relationship	✓ Stakeholders Relationship Committee in place with 50% Independent Directors
Anti Corruption and	✓ Anti Corruption and Anti Bribery policy in place with Zero tolerance of Bribery and Corruption.
Anti Bribery & Code of Conduct	✓ Code Of Conduct For Board Of Directors And Senior Management in place.
Idu	✓ Insider Trading Code in Place

ESG Governance Structure



Roles & Responsibilities of AEL Corp ESG Function

- $\checkmark\quad$ Defining and setting ESG priorities for AEL.
- Development of ESG related policies, and procedures
- Support AEL BUs for developing transition plan to become operational net zero
- \checkmark Capacity Building on ESG for businesses including training
- ✓ Submit response to key ESG rating agencies such as DJSI and CDP and develop ESG & BRSR Report.
- \checkmark ESG target setting and monitoring performance

Roles & Responsibilities of BU ESG Team

- Create business-level ESG strategy, implementation and monitoring plan.
- ✓ Develop decarbonization strategy with an objective to become a Net Zero business
- \checkmark Manage ESG related compliance obligations.
- ✓ Business specific ESG disclosures



AEL: ESG Performance Highlights Q2 FY24

Incubating Businesses

☐ ANIL Ecosystem

~14% electricity consumption from RE sources

☐ Airport Business

- ~56 % electricity consumption from RE sources
- ~5% reduction¹ in energy intensity⁴ achieved
- ~21% reduction¹ in emission intensity⁴ achieved
- ~4% reduction¹ in water consumption intensity⁴ achieved

Primary Industries

☐ Mining Services Business

- ~40% reduction¹ in energy intensity³
 achieved
- ~15% reduction¹ in emission intensity³
 achieved
- ~61% reduction¹ in water consumption intensity achieved
- ~2.5 lacs trees planted during Q2 FY 24

Disclaimer

Certain statements made in this presentation may not be based on historical information or facts and may be "forward-looking statements," including those relating to general business plans and strategy of Adani Enterprises Limited ("AEL"), the future outlook and growth prospects, and future developments of the business and the competitive and regulatory environment, and statements which contain words or phrases such as 'will', 'expected to', etc., or similar expressions or variations of such expressions. Actual results may differ materially from these forward-looking statements due to number of factors, including future changes or developments in their business, their competitive environment, their ability to implement their strategies and initiatives and respond to technological changes and political, economic, regulatory and social conditions in India. This presentation does not constitute a prospectus, offering circular or offering memorandum or an offer, or a solicitation of any offer, to purchase or sell, any shares and should not be considered as a recommendation that any investor should subscribe for or purchase any of AEL's shares. Neither this presentation nor any other documentation or information (or any part thereof) delivered or supplied under or in relation to the shares shall be deemed to constitute an offer of or an invitation by or on behalf of AEL.

AEL, as such, makes no representation or warranty, express or implied, as to, and does not accept any responsibility or liability with respect to, the fairness, accuracy, completeness or correctness of any information or opinions contained herein. The information contained in this presentation, unless otherwise specified is only current as of the date of this presentation. AEL assumes no responsibility to publicly amend, modify or revise any forward-looking statements, based on any subsequent development, information or events, or otherwise. Unless otherwise stated in this document, the information contained herein is based on management information and estimates. The information contained herein is subject to change without notice and past performance is not indicative of future results. AEL may alter, modify or otherwise change in any manner the content of this presentation, without obligation to notify any person of such revision or changes.

No person is authorised to give any information or to make any representation not contained in and not consistent with this presentation and, if given or made, such information or representation must not be relied upon as having been authorised by or on behalf of AEL.

This presentation does not constitute an offer or invitation to purchase or subscribe for any securities in any jurisdiction, including the United States. No part of this presentation should form the basis of or be relied upon in connection with any investment decision or any contract or commitment to purchase or subscribe for any securities. None of our securities may be offered or sold in the United States, without registration under the U.S. Securities Act of 1933, as amended, or pursuant to an exemption from registration therefrom.

For Further info please contact:

MR. SAURABH SHAH

Finance Controller – Adani Enterprises Ltd saurabh.shah1@adani.com +91 79 2555 5266

MR. MANAN VAKHARIA

Investor Relations
mananj.vakharia@adani.com
+91 79 2555 6140

