

Adani Enterprises Ltd

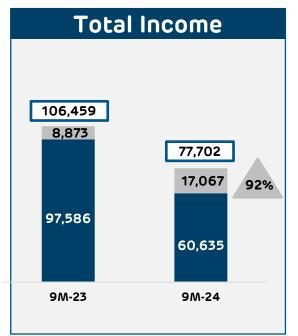
9M & Q3 FY24
Earnings Presentation

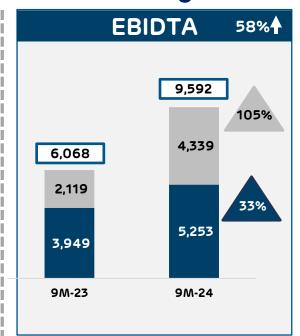


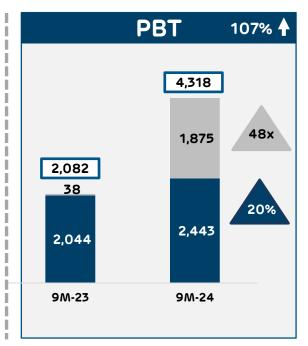




Results at glance







Established Businesses 📗 Incubating Businesses (core infra)

AEL: Incubating Business Growth





ANIL Green Hydrogen Ecosystem Total Income 5966 Cr 124% **EBIDTA** 1655 Cr +4x

Airports Total Income 5866 Cr +35% **EBIDTA** 1774 Cr +27%

Roads Total Income +2x 5235 Cr **EBIDTA** 910 Cr +134%

Emerging Core Infra Businesses consistent contribution to growth journey

← 45% of Total EBIDTA

Content 01

Adani Group Overview

04

Operational Performance

02

Company Profile

05

Financial Highlights

03

Business Highlights

06

ESG Highlights



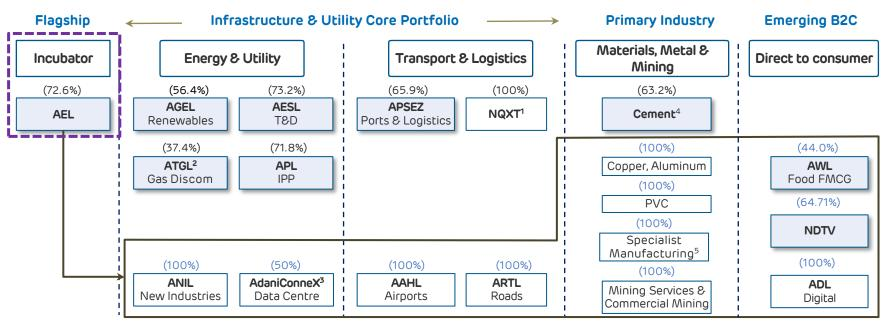


Adani Group Overview

Adani Portfolio: A World class infrastructure & utility portfolio



adani



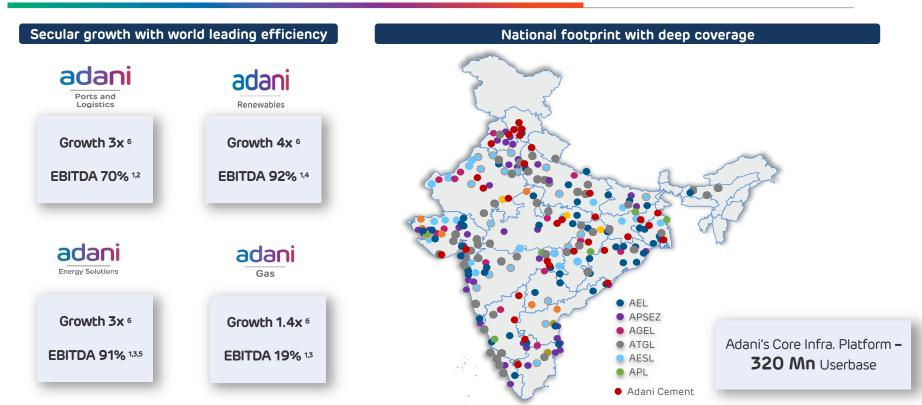
(%): Promoter equity stake in Adani Portfolio companies (%): AEL equity stake in its subsidiaries

A multi-decade story of high growth centered around infrastructure & utility core

1. NQXT: North Queensland Export Terminal | 2. ATGL: Adani Total Gas Ltd, JV with Total Energies | 3. Data center, JV with EdgeConnex | 4. Adani Cement includes 63.19% stake in Ambuja Cements which in turn owns 50.05% in ACC Limited. Adani directly owns 6.64% stake in ACC Limited. Ambuja has completed the acquisition of Sanghi Industries and holds 54.5% stake in Sanghi Industries as on 31st Dec'23. | 5. Includes the manufacturing of Defense and Aerospace Equipment | AEL: Adani Enterprises Limited; APSEZ: Adani Ports and Special Economic Zone Limited; AGSL: Adani Energy Solutions Limited; Transmission & Distribution; APL: Adani Power Limited; AGEL: Adani Green Energy Limited; AAHL: Adani Airport Holdings Limited; AGRTL: Adani Roads Transport Limited; ANIL: Adani New Industries Limited; AWL: Adani Wilmar Limited; ADL: Adani Digital Limited; IPP: Independent Power Producer | NDTV: New Delhi Television Ltd | PVC: Polyvinyl Chloride | Promotors holding are as on 31% December, 2023

Adani Portfolio: Decades long track record of industry best growth with national footprint adani





Note: 1. Data for FY23; 2. Margin for indian ports business only. Excludes forex gains/losses: 3. EBITDA = PBT + Depreciation + Net Finance Costs - Other Income: 4. EBITDA Margin represents EBITDA earned from power supply 5. Operating EBITDA margin of transmission business only, does not include distribution business, 6. Growth pertains to expansion and development aligned with market growth. Growth of respective Adani portfolio company vs. Industry growth is as follows: APSEZ's cargo volume surged from 113 MMT to 339 MMT (13%) between 2014 and 2023, outpacing the industry's growth from 972 MMT to 1433 MMT (4%), AGEL's operational capacity expanded from 0.3 GW to 8.1 GW (60%) between 2016 and 2023, surgassing the industry's growth from 46 GW to 125 GW (15%). AESL's transmission length increased from 6,950 ckm to 19,779 ckm (16%) between 2016 and 2023, surpassing the industry's growth from 3,41,551 ckm to 4,71,341 ckm (5%). ATGL expanded its geographical areas from 6 to 52 (31%) between 2015 and 2023, outperforming the industry's growth from 62 to 293 (21%). PBT - Profit before tax, ATGL-Adani Total Gas Limited, AEL: Adani Enterprises Limited, APSEZ: Adani Ports and Special Economic Zone Limited, AESL: Adani Energy Solutions Limited, APL; Adani Power Limited, AGEL; Adani Green Energy Limited I Growth represents the comparison with respective industry segment.

Adani Portfolio: Repeatable, robust & proven transformative model of investment



Phase

Development



Operations



Post Operations

Center of Excellence

Project Management & Assurance Group

AIMSL1

Operation

Policy - Strategy - Risk

Capital Mgmt

ctivity

rformance

ā Ã

Origination

- · Analysis & market intelliaence
- Viability analysis
- Strategic value

Site Development

- Site acquisition
- Concessions & regulatory agreements
- Investment case development
- Engineering & design

Construction

- · Sourcing & quality levels
- Equity & debt funding at project
- Life cycle O&M planning
- Asset Management plan
- Redesigning capital structure of assets
- Operational phase funding consistent with asset life

India's Largest Commercial Port (at Mundra)



Longest Private HVDC Line in Asia (Mundra - Mohindergarh)



2,140 MW Hybrid cluster operationalized in Rajasthan in FY23



India's first and

World's largest solar-

Energy Network Operation Center (ENOC)



Centralized continuous monitoring of plants across India on a single cloud based platform



- **Duration** Risk Matching
- Forex Currency Risk Management
- Interest Rate Risk management
- Governance & Assurance

(ABEX -Adani Business

Excellence)



Highest Margin among Peers



Highest line availability



wind hybrid cluster

Note 1 Adani Environmental Resource Management Services Ltd. (additional company is being proposed) O&M: Operations & Maintenance, HVDC: High voltage, direct current, PSU: Public Sector Undertaking (Public Banks in India), GMTN: Global Medium-Term Notes SLB: Sustainability Linked Bonds, AEML: Adani Electricity Mumbai Ltd., AIMSL: Adani Infra Mqt Services Pvt Ltd, IG: Investment Grade, LC: Letter of Credit, DII: Domestic Institutional Investors, COP26: 2021 United Nations Climate Change Conference; AGEL; Adani Green Energy Ltd., NBFC; Non-Banking Financial Company

Pvt. Banks

Bonds NBFCs & FIs

Company Profile

AEL: A Successful Incubator



Development Operations

Attractive Incubation Record

Strong incubation record

Year 2015 > APSEZ, APL & AESL Year 2018 > AGEL & ATGL

Green Hydrogen Ecosystem

Integrated manufacturing for generating low-cost green hydrogen

Ingots, cells, modules, wind turbines & electrolysers

Business Model

B2B Model

ANIL Ecosystem, Data Center, Roads **B2C Model**

Airports, Digital & Food FMCG

Global Recognition

Rigorous Testing & Certification backed operations to meet global standards

e.g. Wind manufacturing unit having largest WTG of 5.2 MW received type certification from WINDGUARD

Technology backed operations

Consistent upgradation in technology for business efficiencies

e.g. TopCon technology in Modules, OMCCC in Roads.

Capacity Enhancement

Scaling size in Top Line & Asset Base

ANIL Ecosystem Module & Cell - 4 GW ANIL Ecosystem WTG - 1.5 GW Roads Project @ 5000+ L-Kms

Value to shareholders

Significant value creation for shareholders

- CAGR @ 33.5% over 29 Years
- Market Cap @ USD 39.1 Bn#

Efficient Capital Management

Capital management plan

in line with underlying business philosophy

Net Debt /Equity ratio at 0.62x in H1 FY24

ESG Governance

Scored 49/ 100 in S&P/DJSI assessment which is significantly better than average industry average score of 20/ 100

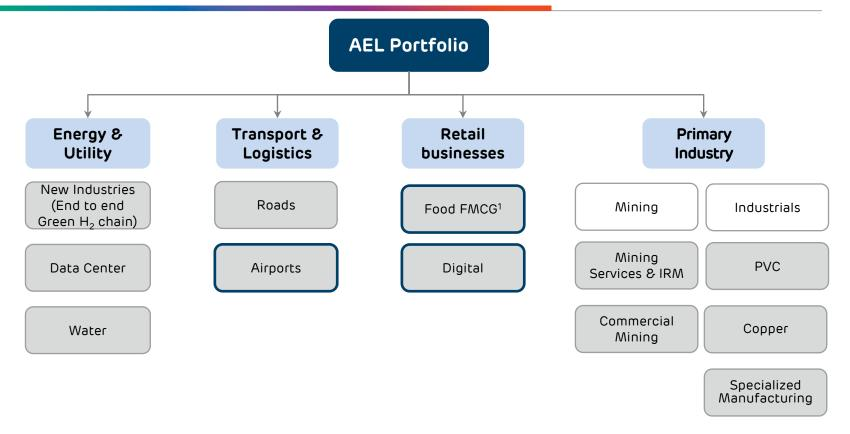
AGEL: Adani Green Energy Ltd; AESL: Adani Energy Solutions Ltd; ATGL: Adani Total Gas Ltd; B2C: Business to Consumer; APSEZ: Adani Ports and Special Economic Zone Ltd; FMCG: Fast-moving consumer goods; ESG.: Environmental, Social, and Governance; CAGR: Compounded Annual Growth Rate; I WTG – Wind Turbine Generator I CRC: Corporate Responsibility Committee I FMCG: Fast-moving consumer goods OMCCC: Operations & Maintenance Command & Control Center

Value

Creation

AEL: Business Portfolio





> Consumer Facing Businesses

^{1.} Food FMCG business (Adani Wilmar Limited)

Business Highlights

AEL: Business Highlights (Core Infra Businesses)



ANIL Ecosystem

□ Solar manufacturing

- Module export sales increased by 168% to 1.2 GW 9M FY24
- Wafer production from pilot project continues, commissioning of main plant in progress

Wind manufacturing

- Produced 15 WTG sets & supplied 7 sets during the quarter
- Measurement & load evaluation in progress for prototype-2
- Establishment of Technology & Development center at Germany in progress

Electrolysers manufacturing

LoA to set up manufacturing capacity of 198.5 MW

Airports

- 19 new routes, 9 new airlines & 5 new flights added across all 7 airports during the quarter
- Highest handling per day
 - Mumbai airport handled 1,032 ATMs (11th Nov, 23) & 166,492 pax (19th Nov, 23)
 - Ahmedabad airport handled 359 ATMs (19th Nov, 23) & 42,224 pax (20th Nov,23)
- Navi Mumbai Airport phase I physical progress as per schedule to be operational by December 2024



AEL: Business Highlights (Primary Industries)



Copper

Particulars	Details
Capacity	 Refined copper - 500 KTPA - with flexibility to expand to 1,000 KTPA
	 Gold (25 TPA), Silver (250 TPA), Sulphuric Acid (1,500 KTPA), Phosphoric Acid (250 KTPA)
Product Portfolio	 Main Product: Copper Cathodes Value-added : Copper Rods, Phosphoric Acid, Aluminum Fluoride, Gold, Silver, Selenium By-product: Sulfuric Acid

- Physical Progress ~76%
- Financial closure of Rs. 6,071 cr with consortium led by SBI
- Basic engineering of smelter, Refinery & Acid plant completed & detail engineering of major systems / equipment completed
- 11.87 million safe man-hours & 850+ workdays achieved







AEL - Updates on Incubating Businesses

Energy & Utility

Adani New Industries Ltd (ANIL) Ecosystem
 AdaniConnex Pvt Ltd (ACX - Data Center)

Transport & Logistics – Adani Airports Holdings Ltd (AAHL - Airports)

Adani Road Transport Ltd (ARTL - Roads)

AEL: Energy & Utility – Adani New Industries Ltd (ANIL)

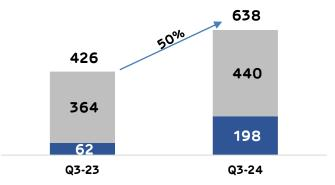


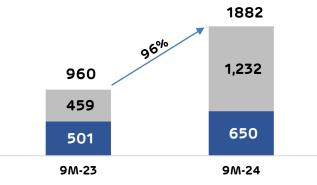
Integrated Manufacturing Solar



Plant	Capacity	Status
Cell & Module (Existing Plant)	2.0 GW	Module line operationalTopCon Cell line COD by Q4-24
Cell & Module (New Plant)	2.0 GW	■ Module & Cell line operational
Ingot & Wafer	2.0 GW	India's First Wafer producedCommissioning of Plant is in progress

Module Sales in MW





Domestic Exports

AEL: Energy & Utility – Adani New Industries Ltd (ANIL)



Integrated Manufacturing Wind



Plant	Capacity	Certification
India's largest capacity Wind Turbine Generator 5.2 MW	1.5 GW	 ISO 9001:2015 (Nacelle Plant) IECRE-IEC (for global WTG supply)

WTG sets supply

Q3	Q3
FY23	FY24
-	7

Working Prototype 2 using MWL blades

• Expected to receive Type-2 Certificate during Q4 FY24

Blade, Nacelle & Hub facility

• Production commenced, Ramp up in progress

Product Recognition & Exhibition

 Wind manufacturing division put up an exhibit at REI Expo 2023 in Oct 2023 at New Delhi

AEL: Energy & Utility - Adani New Industries Ltd (ANIL)



Integrated Manufacturing Electrolysers

Activity	Status
Manufacturing PLI scheme	 Received LoA to set up manufacturing capacity of 198.5 MW
Technology Development	 Design for prototype completed for Alkaline Electrolyser with CRT, 25 kW prototype electrolyser development is in progress Design for prototype completed for Alkaline Electrolyser with Hydep, 85kW prototype electrolyser development is progress
Test Laboratory Set Up	 Civil Foundation and flooring completed 1 Test rig delivered at site and others in progress (Small electrolyser stacks up to 100kW and components of testing lab)
Pilot Manufacturing Facility	 Layout and engineering completed

AEL: Energy & Utility – ACX (Data Center)



33

MW

50

MW

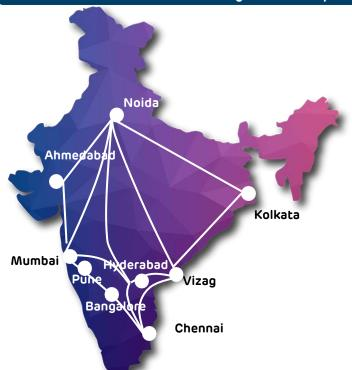
48

MW

48

MW





Status

Chennai

Phase I 17 MW Operational

Noida

Completion ~74% > 50 MW Core & Shell + 10 MW MEP

Hyderabad

Completion ~85% > Phase I of 9.6 MW

Pune

Pre-construction works completed

Navi Mumbai

Power Infra works in process

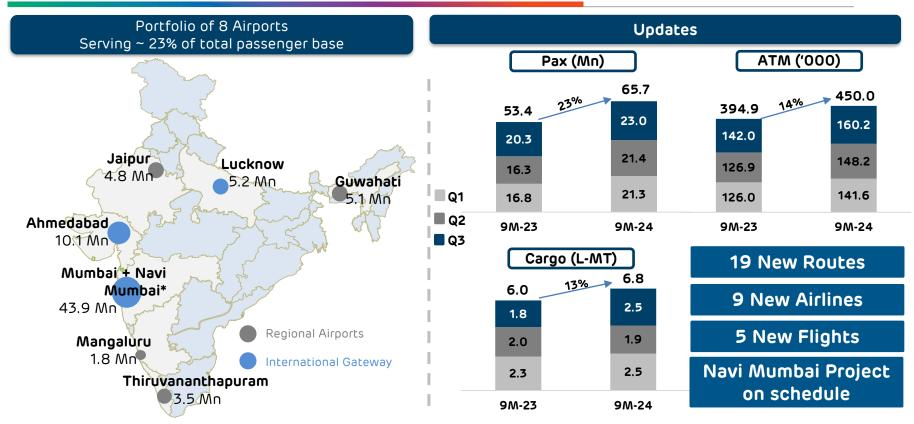
Other Updates

- Order Book 112+ MW
- Chennai Data Center uptime 100%

Goal is to have a 1GW Data Center Platform in a Decade that empowers Digital India

AEL: Transport & Logistics – AAHL (Airports)

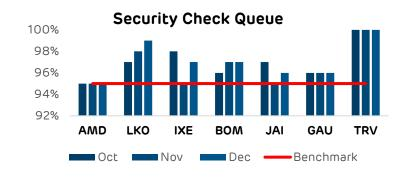


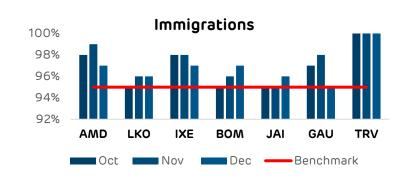


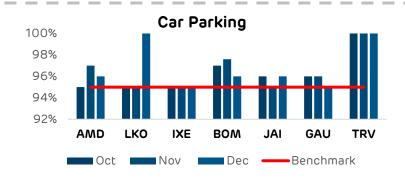
AAHL powered with 300 Mn+ consumer base leveraging network effect and consumer mindset

AEL: Transport & Logistics – AAHL (Airports) - Operational Efficiency







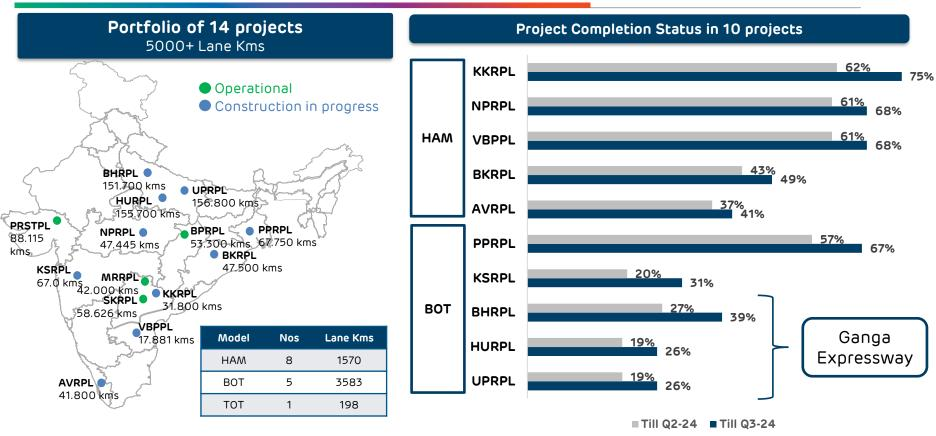


100%			Ch	eck In			
98%							
96%							
94%							
92%							
	AMD	LKO	IXE	вом	JAI	GAU	TRV
	Oct		Nov	Dec	 [Benchma	erk

Particular	KPI Benchmark as per Guidelines
Security Check Queue	95% of peak pax < 5 mins
Immigrations	95% of peak pax wait less than 10 minutes- Arrivals/Dep
Car Park	95% of drivers take less than 5 minutes
Check In	95% of peak pax < 5 mins

AEL: Transport & Logistics – ARTL (Roads)





BPRPL - Bilaspur Pathrapali Road Pvt Ltd | MRRPL - Mancherial Repallewada Road Pvt Ltd | SKRPL - Suryapet Khammam Road Pvt Ltd | VBPPL - Vijayawada Bypass Project Pvt Ltd | NPRPL - Nanasa Pidgaon Road Pvt Ltd | BKRPL - Badakumari Karki Road Pvt Ltd | KKRPL - Kodad Khammam Road Pvt Ltd | Avrhyur Vengalam Road Pvt Ltd | PRSTPL - PRS Tolls Pvt Ltd | PPRPL - Panagarh Palsit Road Pvt Ltd | BHRPL - Budaon Hardoi Road Pvt Ltd | HURPL - Hardoi Unnao Road Pvt Ltd | UPRPL - Unnao Prayaorai Roads Pvt Ltd | KSRPL - Kaoal Satara Road Pvt Ltd

AEL - Operational Performance

AEL: Operational Performance – Incubating Businesses





Parameters	Q3-23	Q3-24	% Change
Module Sales (MW)	426	638	50%

Parameters	9M-23	9M-24	% Change
Module Sales (MW)	960	1882	96%



Parameters	Q3-23	Q3-24	% Change
Pax movement (Mn)	20.3	23.0	13%
ATM ('000)	142.0	160.2	13%
Cargo (Lacs MT)	1.8	2.5	35%

Parameters	9M-23	9M-24	% Change
Pax movement (Mn)	53.4	65.7	23%
ATM ('000)	394.9	450.0	14%
Cargo (Lacs MT)	6.0	6.8	13%



Roads

Parameters	Q3-23	Q3-24	% Change
Construction of Roads (L-KMs)	37.0	137.9	273%

Parameters	9M-23	9M-24	% Change
Construction of Roads (L-KMs)	246.4	230.2	(6%)#

AEL: Operational Performance – Primary Industries



Mining Services

- 9 Mining service contracts
- 4 operational coal mine service contracts
- 1 operational Iron Ore mine service contract in Odisha

Operational	Customer/	Dispatch Qty. (MMT)		
Service Contracts	Owner	9M-23	9M-24	
PEKB	RRVUNL	5.6	4.2	
GP III	CSPGCL	2.4	2.7	
Talabira	NLCIL	7.5	8.2	
Suliyari	APMDC	0.7	3.3	
Kurmitar	OMC	1.4	1.8	
Total		17.6	20.2	

IRM					
Activity	UoM	9M-23	9M-24		
IRM Volume	ммт	67.7	57.4		

Activity	UoM	Q3-23	Q3-24
IRM Volume	ммт	15.8	20.8

Commercial Mining

Carmichael Mine, Australia

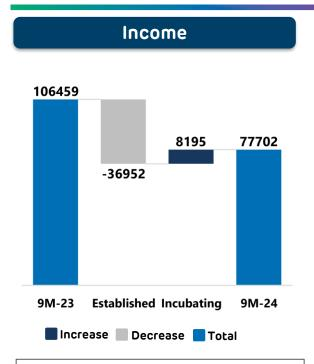
Activity	UoM	Q3 FY23	Q3 FY24	% Change	9M FY23	9M FY24	% Change
Coal Produced	MMT	2.5	2.9	16%	5.7	8.3	46%
Coal Shipped	MMT	2.0	3.0	50%	5.0	8.1	62%

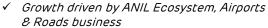
Financial Highlights

AEL: Consolidated Financials Highlights - 9M FY24

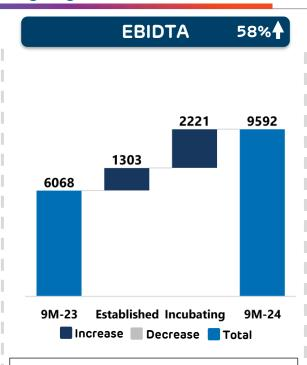


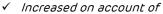




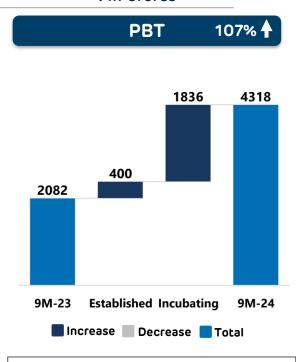


✓ IRM business impacted due to volume & correction in coal prices





- strong operational performance by ANIL Ecosystem & Airports
- operationalization of HAM projects in Road business

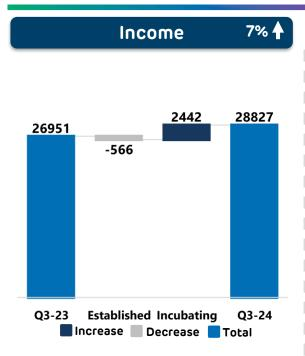


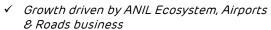
✓ Increased on account of higher EBIDTA in ANIL Ecosystem, Airports & Roads Business

AEL: Consolidated Financials Highlights - Q3 FY24

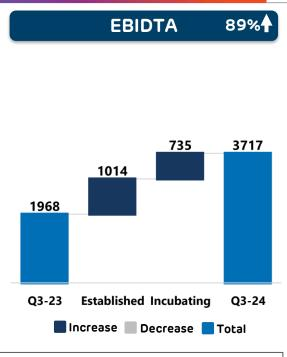




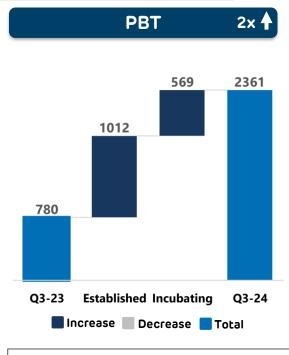




✓ IRM business impacted due to volume & correction in coal prices



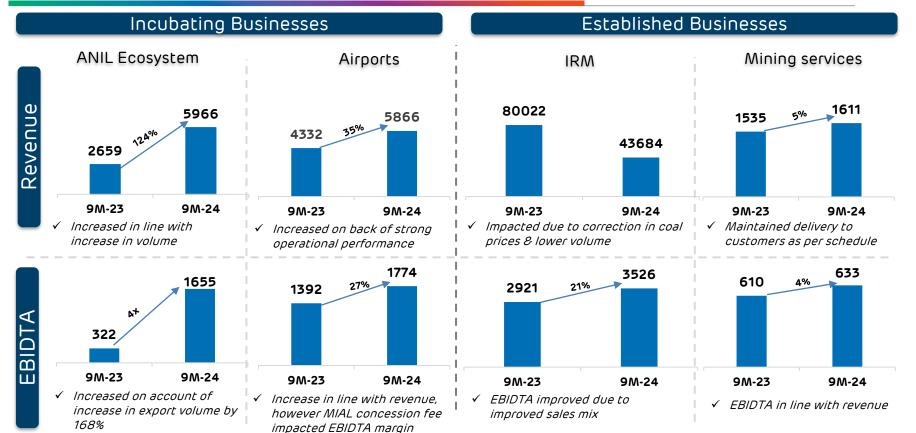
✓ Increase on account of robust operational performance by ANIL Ecosystem, Airports, Road & IRM Business



✓ Increased on account of higher EBIDTA in ANIL Ecosystem, Airports, Roads & IRM Business

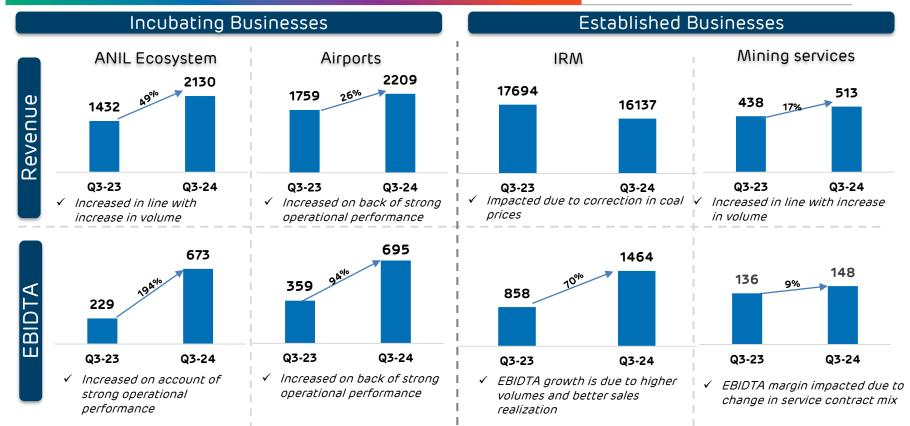












ESG Highlights

AEL: ESG – Ratings, Awards and Recognition



ESG Ratings	AEL's Rating
Refinitiv ESG Score	Scored 59/100, indicates good relative ESG performance and above average degree of transparency in reporting material ESG data publicly
DJSI-S&P Global Corporate Sustainability Assessment	Scored 49/100 significantly better than average industry average score of 21/100
CSRHub (Consensus ESG Rating)	Ranking of 59 percentile, with consistent ranking above the industry average
CDP	B (Mgt. Level) for taking coordinated action on climate issues
CRISIL	ESG score of 48/100
Sustainalytics	ESG Risk Rating score of 34.3
MSCI	ESG Rating of 'CCC'

Awards and Recognition

Mumbai Airport
becomes 1st in India &
3rd in world to receive
the Level 4 customer
experience
accreditation from ACI

Ahmedabad International Airport won Environment Excellence Award at the 23rd Annual Greentech Environment Awards 2023 Mumbai Airport
received the
prestigious 'Excellent
Energy Efficient Unit'
award from the CII at
the 24th National
Award

Thiruvananthapuram
International Airport won
Environment Excellence
Award at the 23rd Annual
Greentech Environment
Awards 2023



Incubating Businesses

☐ ANIL Ecosystem

~14% electricity consumption from RE sources

☐ Airport Business

- ~57 % electricity consumption from RE sources
- ~5% reduction¹ in energy intensity³ achieved
- ~25% reduction¹ in emission intensity³ achieved
- ~6% reduction¹ in water consumption intensity³
 achieved

Primary Industries

☐ Mining Services Business

- ~9% reduction¹ in energy intensity² achieved
- ~8% reduction¹ in water consumption intensity² achieved
- ~25K trees planted during Q3 FY 24

Appendix

Transport & Logistics

Airports & Roads

Project Updates

AEL: Transport & Logistics – AAHL (Airports)



Operational Details

Airports -	Passengers (In Mn)		ATM (In '000)		Cargo (In Lacs MT)	
	9M-23	9M-24	9M-23	9M-24	9M-23	9M-24
Ahmedabad	7.1	9.2	58.7	68.1	0.4	0.7
Lucknow	3.9	4.9	30.2	35.6	0.1	0.2
Mangaluru	1.3	1.4	11.8	10.7	0.0	0.0
Mumbai	31.3	38.2	211.1	242.2	5.4	5.7
Jaipur	3.4	4.2	30.5	35.5	0.0	0.0
Guwahati	3.8	4.6	34.5	36.1	0.0	0.1
Thiruvananthapuram	2.6	3.2	18.1	21.8	0.0	0.0
Total	53.4	65.7	394.9	450.0	6.0	6.8

ATM - Air Traffic Movement

AEL: Transport & Logistics – ARTL (Roads)



Project Model	Project SPV / Location	Length (KMs)	Financial Closure	Project Completion Status	Concession Period (in Yrs) (Const. + O&M)
	Bilaspur Pathrapali Road Pvt Ltd (BPRPL) / Chhattisgarh	53.3	Secured	Operational	2 + 15
	Suryapet Khammam Road Pvt Ltd (SKRPL) / Telangana	58.6	Secured	Operational	2.5 + 15
	Mancherial Repallewada Road Pvt Ltd (MRRPL) / Telangana	42.0	Secured	Operational	2 + 15
HAM	Vijayawada Bypass Project Pvt Ltd (VBPPL) / Andhra Pradesh	17.9	Secured	68%	2.5 + 15
11/101	Nanasa Pidgaon Road Pvt Ltd (NPRPL) / Madhya Pradesh	47.4	Secured	68%	2 + 15
	Azhiyur Vengalam Road Pvt Ltd (AVRPL) / Kerala	40.8	Secured	41%	2.5 + 15
	Kodad Khammam Road Pvt Ltd (KKRPL) / Telangana	31.8	Secured	75%	2 + 15
	Badakumari Karki Road Pvt Ltd (BKRPL) / Odisha	47.5	Secured	49%	2.5 + 15
ТОТ	PRS Tolls Pvt Ltd / Gujarat	49.5	Secured	Operational	0 + 20
ВОТ	Panagarh Palsit Road Pvt Ltd (PPRPL) / West Bengal	67.8	Secured	67%	2.5 + 18
ROI	Kagal Satara Road Pvt Ltd (KSRPL) / Maharashtra	65.1	Secured	31%	2 + 18

AEL: Transport & Logistics – ARTL (Roads)



Project Model	Project SPV / Location	Length (KMs)	Financial Closure	Project Completion Status	Concession Period (in Yrs) (Const. + O&M)
	Maharashtra Border Check Post Network Ltd (MBCPNL) / Maharashtra		Secured	21 BCPs Operation; 2 COD Achieved	1.5 + 23
	Ganga Expressway, Uttar Pradesh				
ВОТ	Budaun Hardoi Road Pvt Ltd (BHRPL)	151.7	Secured	39%	3 + 27
	Hardoi Unnao Road Pvt Ltd (HURPL)		Secured	26%	3 + 27
	Unnao Prayagraj Road Pvt Ltd (UPRPL)	156.8	Secured	26%	3 + 27

AEL: Energy & Utility – Water



Project Model	Project / Location	Capacity	SPV and Salient Features	Concession Period (In Yrs) (Const. + O&M)
нам	Prayagraj Water Pvt Ltd (PWPL) / Uttar Pradesh	326 MLD	Project Status ~ COD Achieved	2 + 15
	Bhagalpur Waste Water Ltd(BWWL) / Bihar	45 MLD	Project Status ~ 60%;	2 + 15
EPC	Shakkar Pench Micro Lift Irrigation Project / MP	95000 Ha	 Project Status ~ Forest Approval is under progress, Geotech work & design approval is in progress 	6 + 5

Primary Industries

Services & Commercial Mining

Project Updates

AEL: Primary Industries – Mining Services



Type of Project	Mine	Capacity	State	Customer (Owner) / COD	SPV Name
	Parsa East Kente Basen	15.0 MMT	Chhattisgarh	RRVUNL FY 2013	Parsa Kente Collieries Ltd
	Gare Pelma III	5.0 MMT	Chhattisgarh	CSPGCL FY 2020	Gare Pelma III Collieries Pvt. Ltd
	Talabira II & III	20.0 MMT	Odisha	NLCIL FY 2021	Talabira (Odisha) Mining Pvt Ltd
Mining Service	Suliyari	5.0 MMT	Madhya Pradesh	APMDC FY 2022	Adani Enterprises Ltd
Contracts	Parsa	5.0 MMT	Chhattisgarh	RRVUNL FY 2025	Rajasthan Collieries Ltd
	Kente Extension	9.0 MMT	Chhattisgarh	RRUVNL FY 2026	Rajasthan Collieries Ltd
	Gare Pelma II	23.6 MMT	Chhattisgarh	MAHAGENCO FY 2025	Gare Pelma II Collieries Pvt. Ltd
	Pelma	15.0 MMT	Chhattisgarh	SECL FY 2026	Pelma Collieries Ltd
Iron Ore Service Contracts	Kurmitər	6.0 MMT	Odisha	OMC FY 2022	Kurmitar Iron Ore Mining Pvt Ltd





Operational Details in MMT

Mine	State	Customer	Q3	-23	Q3	-24	9M	-23	9M	-24
Mille	State	(Owner)	Р	D	Р	D	Р	D	Р	D
PEKB	Chhattisgarh	RRVUNL	1.7	1.3	0.0	0.0	7.3	5.6	4.8	4.2
Gare Pelma III	Chhattisgarh	CSPGCL	0.8	0.8	1.0	1.0	2.6	2.4	2.4	2.7
Talabira II & III	Odisha	NLCIL	2.6	2.6	3.6	3.6	7.5	7.5	8.2	8.2
Suliyari	Madhya Pradesh	APMDC	0.4	0.3	1.6	1.8	0.8	0.7	3.7	3.3
Kurmitar	Odisha	OMC	0.8	0.7	1.4	1.2	1.5	1.4	2.1	1.8
	Total		6.2	5.6	7.7	7.6	19.6	17.6	21.1	20.2

AEL: Primary Industries – Commercial Mining



Type of Project	Mine	Capacity	State	SPV Name
	Gondulpura	4.0 MMT	Jharkhand	Adani Enterprises Ltd
	Dhirauli	6.5 MMT	Madhya Pradesh	Stratatech Mineral Resources Pvt Ltd
	Bijahan	5.3 MMT	Odisha	Mahanadi Mines and Minerals Pvt Ltd
Commercial Mining Contract	Gondbahera Ujheni East	TBD	Madhya Pradesh	MP Natural Resources Pvt Ltd
	Madheri (Northwest)	TBD	Maharashtra	MH Natural Resources Pvt Ltd
	Purunga	TBD	Chhattisgarh	CG Natural Resources Pvt Ltd
	Gondbahera Ujheni	4.1 MMT	Madhya Pradesh	MP Natural Resources Pvt Ltd

ESG Framework

AEL: ESG backed by Assurance





Vision

To be a world class leader in businesses that enrich lives and contribute to nations in building infrastructure through sustainable value creation.

Our Key ESG Commitments

- No net loss to biodiversity and 100% alignment with IBBI
- Becoming a net water positive company
- Become a signatory to UN Global Compact (UNGC)
- Airport and data center businesses to become operational **net zero by 2030**
- **Creating shared value** for communities through integrated and sustainable development
- Achieve 'zero harm' through institutionalizing systems, controls and standards

Guiding principles

UNGC	SDG	SBTi	
GRI Standard	BRSR	DJSI	
TCFD	IBBI	CDP	

Policy Structure

- Environment Policy
 - Energy and Emission Policy
 - Water Stewardship Policy
 - Biodiversity Policy
- Human Rights
 - Corporate Social Responsibility Policy
 - Occupational Health and Safety Policy
- Board Diversity
 - · Anti-corruption and anti-bribery
 - Related Party Transaction Policy

Focus Area

- Climate Action
- Affordable and clean energy
- Clean water and sanitation
- Responsible consumption
- Biodiversity conservation
- No poverty
- Zero hunger
- Good health and well being
- Quality education
- Decent work and economic growth
- Industry, innovation & infrastructure

Policy and ESG Alignment framework backed by robust assurance program

AEL: Adopted UN Sustainable Development Goals



United Nations Sustainable Development Goals 2030







































Our Key Social Initiatives mapped to UNSDG

Forest Produce

GUIDE

Women's Education

- 1. No Poverty
- 2. Zero Hunger 4. Quality Education
- Women's Health
- 3. Good Health & Well Being

Multiple Locations

Sarquia

Sarguja &

Tamnar

- · Own schools, digitalization and up gradation of Govt, school to provide cost free education to the needv.
- Project Suposhan undertaken by Adani Wilmar is successfully continuing its operation.
- · Partnered with self help group to educate and provide sanitary pads for safe menstrual hygiene to ensure better health.

Various projects undertaken by Gauri Self help

groups for collection and marketing of Non-Timber

· Conservation of mangroves in coordination with

Women's **Empowerment**

- 2. Zero Hunger
- 5. Gender Equality
- 8. Decent Work & Economic Growth

Ecology

- 7. Affordable and Clean Energy
- 13. Climate Action
- 14. Life Below Water
- 15. Life on Land

Local & Rural infra

- Development 9. Industry, Innovation & Infra Structure
- 11. Sustainable Cities & Communities

Water Secure Nation

Sarquia

Multiple

Locations

Mundra

 Organic Farming and Integrated Multi purpose business model

Harvesting, Recharging Bore wells

- · Deepening of ponds and tanks, Rooftop Rainwater

6. Clean Water and Sanitation

Social philosophy drives initiatives that are aligned with UN Sustainable Development Goals

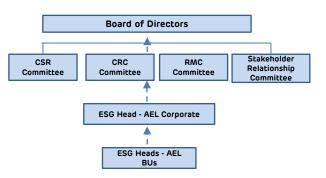
UNSDG - United Nations Sustainable Development Goals

AEL: Strong Governance Framework



Key Governance Areas	Key Highlights
Board Independence	✓ 50% Independent Directors
& Diversity	✓ 12.5% Women Directors
Corporate	✓ Corporate Responsibility Committee in place with 100% Independent Directors to provide assurance on ESG aspects
Responsibility, CSR & Nomination & Remuneration	 ✓ Corporate Social Responsibility Committee in place with 67% Independent Directors ✓ Nomination and Remuneration Committee with 100% Independent Directors
Audit Oversight	✓ Audit Committee consisting of 100% Independent Directors (100% non- promoter/ non-executive)
	✓ Statutory Auditors : M/s. Shah Dhandharia & Co. LLP
	 ✓ Risk Management Committee in place with 50% Independent Directors ✓ Sub-Committees of Risk Management Committee with 67% independent directors:
Risk Management	 Mergers & Acquisitions Committee
	 Legal, Regulatory & Tax Committee Commodity Price Risk Committee
	 Reputation Risk Committee
	✓ Detailed Policy in place for Related Party Transactions (RPT) to ensure all RPTs are on 'arm's length' basis
Related Party Transactions	✓ All RPTs are reviewed by the Audit Committee and are duly disclosed in the annual report
	✓ All RPTs beyond statutory thresholds require shareholder approval by way of ordinary resolution.
Stakeholders Relationship	✓ Stakeholders Relationship Committee in place with 75% Independent Directors
Anti Corruption and	✓ Anti Corruption and Anti Bribery policy in place with Zero tolerance of Bribery and Corruption.
Anti Bribery & Code of Conduct	✓ Code Of Conduct For Board Of Directors And Senior Management in place.
	✓ Insider Trading Code in Place

ESG Governance Structure



Roles & Responsibilities of AEL Corp ESG Function

- ✓ Defining and setting ESG priorities for AEL.
- \checkmark Development of ESG related policies, and procedures
- \checkmark Support AEL BUs for developing transition plan to become operational net zero
- ✓ Capacity Building on ESG for businesses including training.
- ✓ Submit response to key ESG rating agencies such as DJSI and CDP and develop ESG & BRSR Report.
 - ESG target setting and monitoring performance

Roles & Responsibilities of BU ESG Team

- ✓ Create business-level ESG strategy, implementation and monitoring plan.
- ✓ Develop decarbonization strategy with an objective to become a Net Zero business
- ✓ Manage ESG related compliance obligations.
- Business specific ESG disclosures

Disclaimer



Certain statements made in this presentation may not be based on historical information or facts and may be "forward-looking statements," including those relating to general business plans and strategy of Adani Enterprises Limited ("AEL"), the future outlook and growth prospects, and future developments of the business and the competitive and regulatory environment, and statements which contain words or phrases such as 'will', 'expected to', etc., or similar expressions or variations of such expressions. Actual results may differ materially from these forward-looking statements due to number of factors, including future changes or developments in their business, their competitive environment, their ability to implement their strategies and initiatives and respond to technological changes and political, economic, regulatory and social conditions in India. This presentation does not constitute a prospectus, offering circular or offering memorandum or an offer, or a solicitation of any offer, to purchase or sell, any shares and should not be considered as a recommendation that any investor should subscribe for or purchase any of AEL's shares. Neither this presentation nor any other documentation or information (or any part thereof) delivered or supplied under or in relation to the shares shall be deemed to constitute an offer of or an invitation by or on behalf of AEL.

AEL, as such, makes no representation or warranty, express or implied, as to, and does not accept any responsibility or liability with respect to, the fairness, accuracy, completeness or correctness of any information or opinions contained herein. The information contained in this presentation, unless otherwise specified is only current as of the date of this presentation. AEL assumes no responsibility to publicly amend, modify or revise any forward-looking statements, based on any subsequent development, information or events, or otherwise. Unless otherwise stated in this document, the information contained herein is based on management information and estimates. The information contained herein is subject to change without notice and past performance is not indicative of future results. AEL may alter, modify or otherwise change in any manner the content of this presentation, without obligation to notify any person of such revision or changes.

No person is authorised to give any information or to make any representation not contained in and not consistent with this presentation and, if given or made, such information or representation must not be relied upon as having been authorised by or on behalf of AEL.

This presentation does not constitute an offer or invitation to purchase or subscribe for any securities in any jurisdiction, including the United States. No part of this presentation should form the basis of or be relied upon in connection with any investment decision or any contract or commitment to purchase or subscribe for any securities. None of our securities may be offered or sold in the United States, without registration under the U.S. Securities Act of 1933, as amended, or pursuant to an exemption from registration therefrom.

For Further info please contact:

MR. SAURABH SHAH

Finance Controller – Adani Enterprises Ltd saurabh.shah1@adani.com +91 79 2555 5266

MR. MANAN VAKHARIA

Investor Relations
mananj.vakharia@adani.com
+91 79 2555 6140