





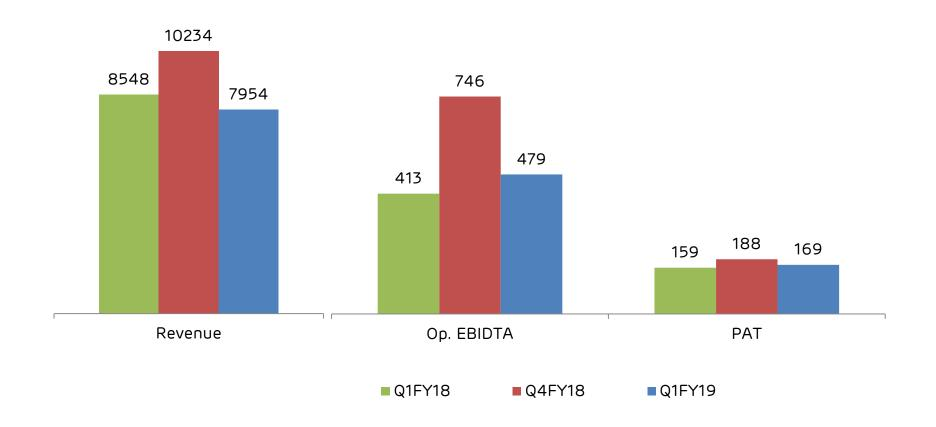


# Adani Enterprises Limited

Q1FY19 Result Analyst Presentation

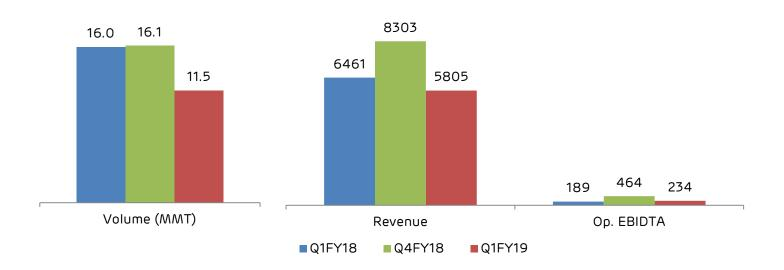
# **Consolidated Results Highlights**

# Quarterly Highlights (Rs Cr)





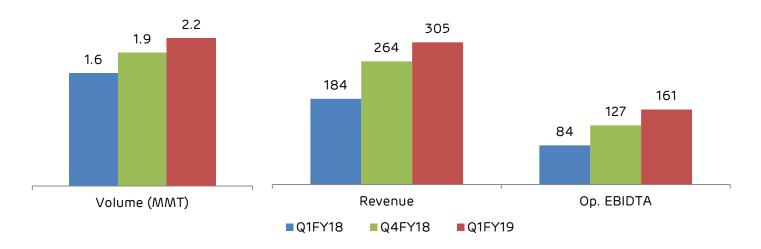
# Integrated Coal Management (ICM)



- Q1 FY19 Coal Trading Volumes decreased by 29% Q-o-Q to 11.52 MMT vs. 16.13 MMT in Q4 FY18 and decreased by 28% Y-o-Y vs. Q1 FY18 (16 MMT)
- Q1 FY19 EBIDTA decreased by 50% Q-o-Q to INR 234 Cr on lower margins at 4% against 6% in Q4 FY18 (INR 464 Cr) and increased by 24% Y-o-Y (INR 189 Cr in Q1 FY18) due to improvement in coal margins by 1%
- Adani Enterprises maintained its leadership position as the largest importer of coal in India. Market Share for Q1 FY19 is 28%



## Coal MDO

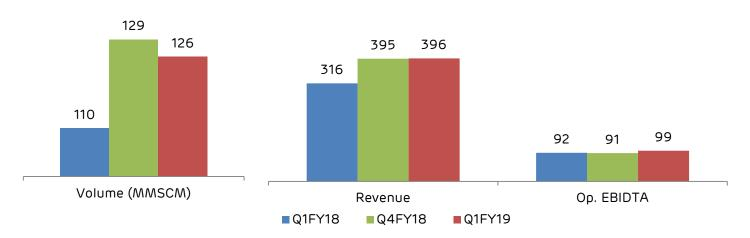


- Q1 FY19 Coal MDO Volumes increased by 11% to 2.15 MMT Q-o-Q (1.94 MMT in Q4 FY18) and increased by 31% (1.64 MMT in Q1 FY18) Y-o-Y
- Q1 FY19 EBIDTA increased by 27% to INR 161 Cr vs. INR 127 Cr in Q4 FY18 & 92% vs. INR 84 Cr in Q1 FY18 driven by volumes
- Q1 FY19 PAT stands at INR 137 Cr against loss of INR 88 Cr in Q4 FY18, which included reversal of fixed cost reimbursement and price escalation claims of INR 186 Cr. Q1 FY19 PAT against Q1 FY18 increased by 108% due to higher coal dispatch and better EBIDTA margin



### Adani Gas Limited

### Performance Highlights (Rs Cr)



- Q1 FY19 Gas Volumes decreased 3% at 126 MMSCM vs 129 MMSCM in Q4 FY18 basis and increased by 14% vs.
   110 MMSCM in Q1 FY18
- Q1 FY19 EBIDTA increased 9% to INR 99 Cr vs. Q4 FY18 (INR 91 Cr) and increased by 8% vs. Q1 FY18 (INR 92 Cr)
- AGL & its JV IOAGPL have made bidding for total 52 cities in the 9th round of PNGRB.

#### **IOC JV Status**

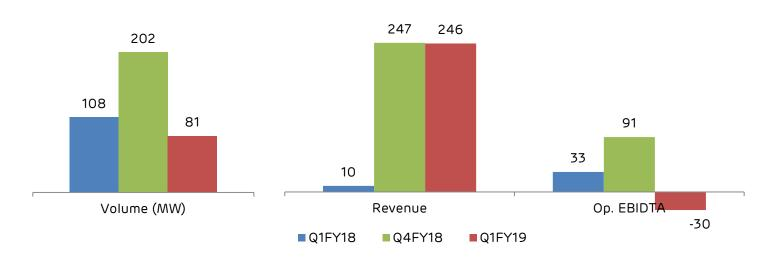
• IOAGPL, a 50:50 JV of Adani Gas and IOCL, has PNGRB approval for 9 cities, of which 6 cities i.e. Chandigarh, Allahabad, Panipat, Kochi, Daman & Udham Singh Nagar are operational. Other 3 Cities under implementation are : Dharwad, South Goa & Bulandshahr.

#### Demerger

- The Board of Directors approved the Scheme of Arrangement among AEL and AGL for demerger of Gas Undertaking of AEL and its transfer to AGL on 18th Jan 2018. Further timelines are as below:
  - Aug. 2018 Sanction of Scheme by NCLT
  - Oct. 2018 Receipt of Trading Approval for shares of AGL



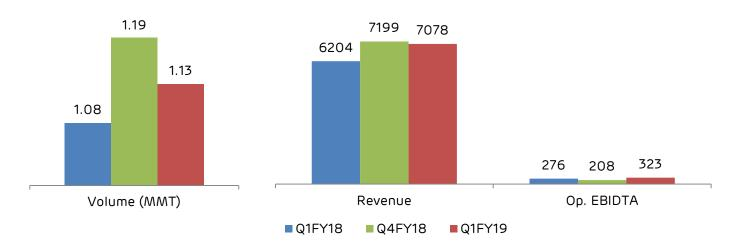
# Mundra Solar PV Limited (Solar Manufacturing)



- MSPVL has successfully established India's largest solar cell and module manufacturing unit in Mundra SEZ.
   Commercial Date of Operation was 24th May, 2017. Accordingly results of Q1 FY19 are not comparable
- Under Phase 1, the plant has an installed capacity of 1.2 GW fully integrated cell and module manufacturing unit and was set up at a capital cost of Rs. 2,000 Cr
- Q1 FY19 Volumes decreased 60% Q-o-Q at 81 MW modules vs. 202 MW modules in Q4 FY18
- Q1 FY19 EBIDTA decreased Q-o-Q at INR (30) Cr vs. 91 Cr in Q4 FY18

<sup>\*</sup> Total revenue for Q4 FY18 and Q1 FY18 do not include revenue of INR 336 Cr and INR 270 Cr respectively towards sales made to Renewable entities

## Adani Wilmar Limited



- Q1 FY19 volumes decreased by 5% to 1.13 MMT vs Q4 FY18 at 1.19 MMT & increased by 5% vs. Q1 FY18 at 1.08
   MMT
- Volumes on y-o-y basis have increased on account of higher edible oil sales business
- Revenue on q-o-q basis has decreased in line with decrease in volume
- Operating EBIDTA of the company has increased due to improved margin of 4.6% vs. 2.9% Q-o-Q vs. 4.4% Y-o-Y
- Fortune brand is India's largest selling brand and dominated the market with No.1 position in terms of Refined
  Oil in Consumer Packs Market (ROCP) with market share of more than 20%
- AWL, a 50-50 JV is consolidated on equity basis



# **AEL Consolidated Debt Breakup**

	Jun-18			Mar-18		
Segment	LT Debt	wc	Total	LT Debt	wc	Total
ICM*	409	6,161	6,570	182	7,297	7,479
Coal MDO	487	374	861	486	190	676
Renewables	-	-	-	8,261	915	9,176
Solar Mfg	1,412	391	1,803	1,385	405	1,790
CGD	430	100	530	348	-	348
Others	2,738	4,191	6,929	2,915	4,960	7,875
Total	5,476	11,217	16,693	13,576	13,767	27,343



# Legal Disclaimer

Certain statements made in this presentation may not be based on historical information or facts and may be "forward-looking statements," including those relating to general business plans and strategy of Adani Enterprises Limited ("AEL"), its future outlook and growth prospects, and future developments in its businesses and competitive and regulatory environment, and statements which contain words or phrases such as 'will', 'expected to', etc., or similar expressions or variations of such expressions. Actual results may differ materially from these forward-looking statements due to a number of factors, including future changes or developments in its business, its competitive environment, its ability to implement its strategies and initiatives and respond to technological changes and political, economic, regulatory and social conditions in India. This presentation does not constitute a prospectus, offering circular or offering memorandum or an offer, or a solicitation of any offer, to purchase or sell, any shares and should not be considered as a recommendation that any investor should subscribe for or purchase any of AEL's shares. Neither this presentation nor any other documentation or information (or any part thereof) delivered or supplied under or in relation to the shares shall be deemed to constitute an offer of or an invitation by or on behalf of AEL.

AEL, as such, makes no representation or warranty, express or implied, as to, and does not accept any responsibility or liability with respect to, the fairness, accuracy, completeness or correctness of any information or opinions contained herein. The information contained in this presentation, unless otherwise specified is only current as of the date of this presentation.

AEL assumes no responsibility to publicly amend, modify or revise any forward looking statements, on the basis of any subsequent development, information or events, or otherwise. Unless otherwise stated in this document, the information contained herein is based on management information and estimates. The information contained herein is subject to change without notice and past performance is not indicative of future results. AEL may alter, modify or otherwise change in any manner the content of this presentation, without obligation to notify any person of such revision or changes. No person is authorized to give any information or to make any representation not contained in and not consistent with this presentation and, if given or made, such information or representation must not be relied upon as having been authorized by or on behalf of AEL. This presentation is strictly confidential. This presentation does not constitute an offer or invitation to purchase or subscribe for any securities in any jurisdiction, including the United States. No part of its should form the basis of or be relied upon in connection with any investment decision or any contract or commitment to purchase or subscribe for any securities. None of our securities may be offered or sold in the United States, without registration under the U.S. Securities Act of 1933, as amended, or pursuant to an exemption from registration therefrom. This presentation is confidential and may not be copied or disseminated, in whole or in part, and in any manner. This presentation contains translations of certain Rupees amounts into U.S. dollar amounts at specified rates solely for the convenience of the reader.

